

Deforestation process 1940 (Bosque 75%) 1950 (Bosque 72%) in Costa Rica 1983(Bosque 26%) 1977(Bosque 31%) 1961 (Bosque 53%) 1987(Bosque 21%) 1997(Bosque 42%)



¿What is the PES program?



IS A FINANCIAL MECHANISM FOR
THE RECUPERATION AND
CONSERVATION OF THE FOREST
COVER

Enviromental Services Payments Program

INSTITUTIONALITY

PES LEGAL FRAME **FINANCING MONITORY AND EVALUATION**

Legal Foundation

Political Constitution

Art 50 quote:

"Every person has the right to a healthy and ecologically balanced environment... The State shall guarantee, defend and preserve that right"

Legal Foundation

Forestry Law No.7575

- Art 3, subsection k.
 - Greenhouse gases mitigation.
 - Protection of the Water.
 - Protection of the Biodiversity.
 - Scenic Beauty.
- Art 46, FONAFIFO's creation.
- Art 47, FONAFIFO's patrimony.
- Art 69, Economic content.

Enviromental Services Payments Program

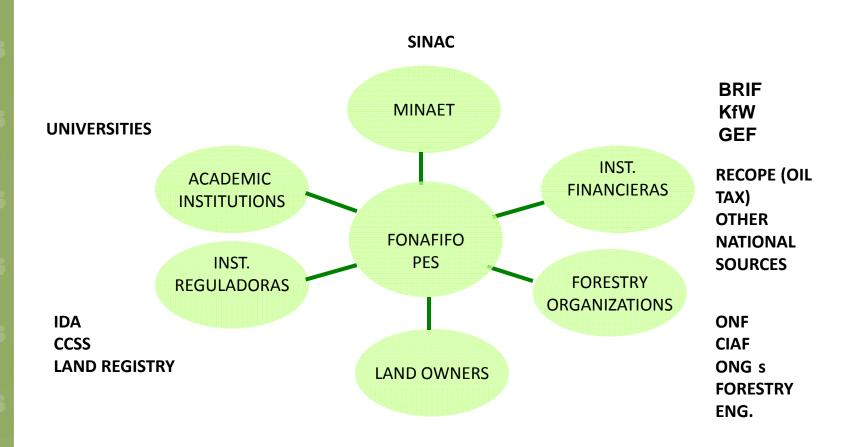
Definition

- Greenhouse gases mitigation (reduction, absortion, fixation and carbon storage).
- Water protection for urban or rural hydropower
- Protection of the biodiversity to preserve it. And for sustainable cientific and pharmaceutic use, investigation, genetic improvment, ecosystem and life forms protection
- Protection of the natural scenic beauty for ecotourism.

Principles

- Increase the value of the forest.
- "the one who contaminates, pays"
- Environmental and social sustainability.
- To promote development in the areas with low social rates.
- To protect the water and biodiversity sources.
- To make progress in REDD+ to achieve environmental integrity.

PES INSTITUTIONAL FRAME



Funding Sources for the PES



Fuel Tax



Water Tax

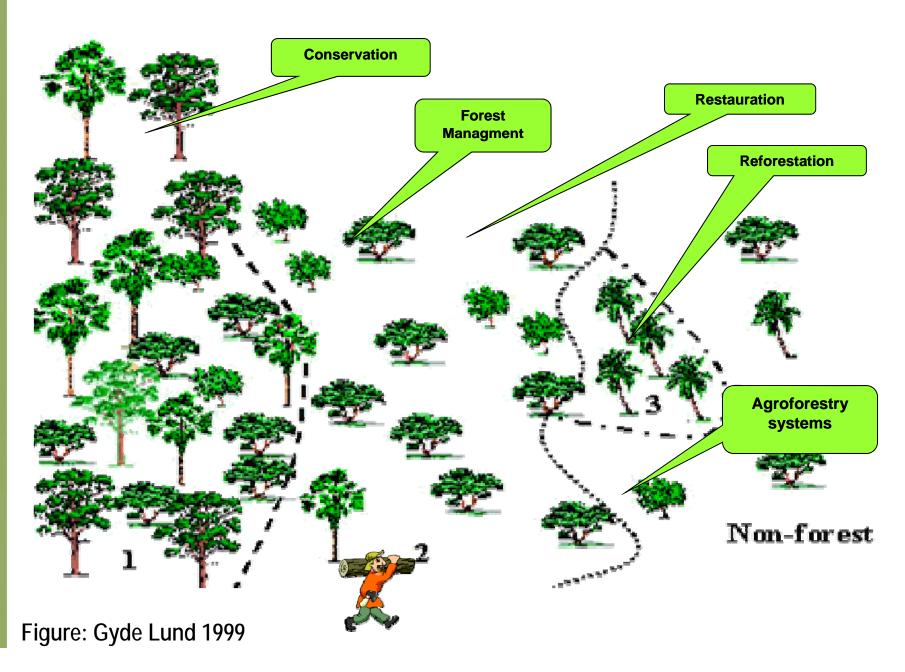


International funding projects



Environmental Service Certificate (CSA)

The biggest challenge: Sustainable development



ENVIRONMENTAL SERVICES PAYMENTS MODALITIES



Natural

Regeneration

\$205 /ha distributed in 5 years

\$41/ha/year

2 ha min - 300 ha max

5 years contracts

Reforestation

\$980 /ha distributed in 5 years

1-50%, 2 -20%, 3 -15%, 4 -10%, 5 -5%

1 ha min - 300 ha max

15 years contracts

Agroforestry Systems \$1.3 /tree distributed in 3 years

1- 65%, 2- 20%, 3-15%

350 trees min - 3500 trees max

5 years contracts

ENVIRONMENTAL SERVICES PAYMENTS MODALITIES



Forest Protection

\$320 /ha distributed in 5 years

\$64/ha/year

2 ha min - 300 ha max

5 years contracts



Water Resourse Protection

\$400 /ha distributed in 5 years

\$80/ha/year

2 ha min - 300 ha max



Conservation
Gaps Forest
Protection


\$375 /ha distributed in 5 years

\$75/ha/year

2 ha min - 300 ha max



ENVIRONMENTAL SERVICES PAYMENTS MODALITIES



Forest Managment \$250 /ha distributed in 5 years

\$50/ha/year

2 ha min - 300 ha max

5 years contracts



Inversionistas Nacionales / Internacionales Socios Estratégicos

Florida!

GRUPO OLEFINAS COSTA RICA

Industrial

Holcim

CEMEX

emil Leramica

Comercial

clima ideal, s.a.

EXPORPACK S.A.

somos aire acondicionado

Agropecuario

eicsa

Fuerza Hidráulica











Enel













Banco Mundial





Agroindustrial



Azucarera El Viejo S.A. Corporación Cooperativa




Agrícola Tayutic S.A.





TRIBU / NAZCA SAATCHI & SAATCHI



Ing. EDGAR ORTIZ MALAVASSI







HANGO HAGIS

Servicios







CANASCO
















Alamo

≋National

















Playa Nicuesa

Rainforest

LOS SUEÑOS

COSTA RICA RESORT Marriott

Marriott

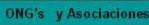
COSTA RICA SAN JOSE

COURTYARD Marriott

SAN JOSÉ ESCAZU COSTA RICA

Exce((ence





















CIONAL









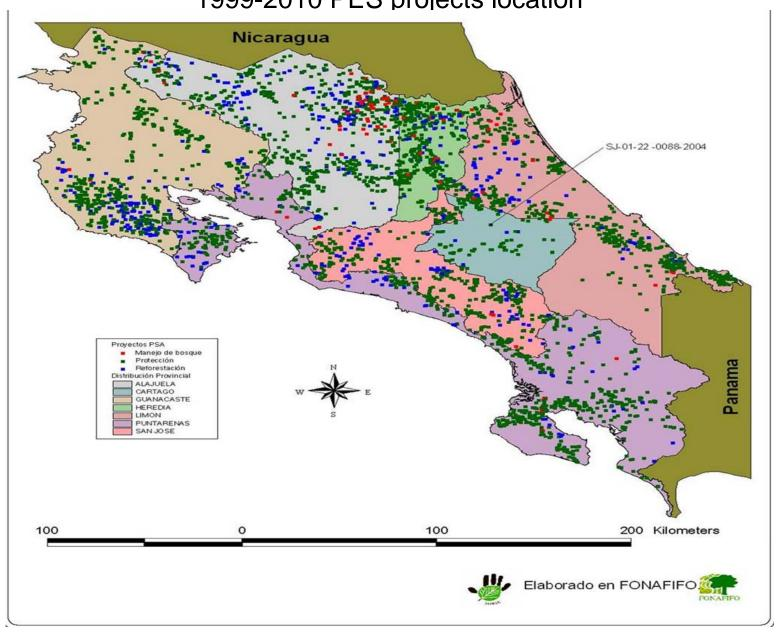




Other initiatives



MONITORING AND FOLLOW UP PES 1999-2010 PES projects location



The PES National Policy with Social Impact

- 798.000 has under the program, from 1997 to 2010, 87% under forest protection modality.
- 10.000 families involved in the program.
- The investment goes over \$225 million in rural areas
- Employment generation.
- More than 70.000 PES hectáreas placed on indigenous territories and investment of nearly \$ 20 million.

PES: National Environmental Policy with Social Impact

- Strengthening of support networks.
- Governance strengthening
- The investment increased in education and health
- Fund for Sustainable Biodiversity: ensuring co-benefits.
- Reduction of Indigenous land sale.





PES local action with global impact

Global Impact

With the 7.1 % of forest recovery between 1997 and 2005 is estimated that 19.45 million tons of CO² were removed from the atmosphere

It contributes to the conservation of the Environmental Services in the forest ecosystems

Neutrality of Costa Rica in 2021: forestry offset provider.


Contribution with other countries with our learned lessons

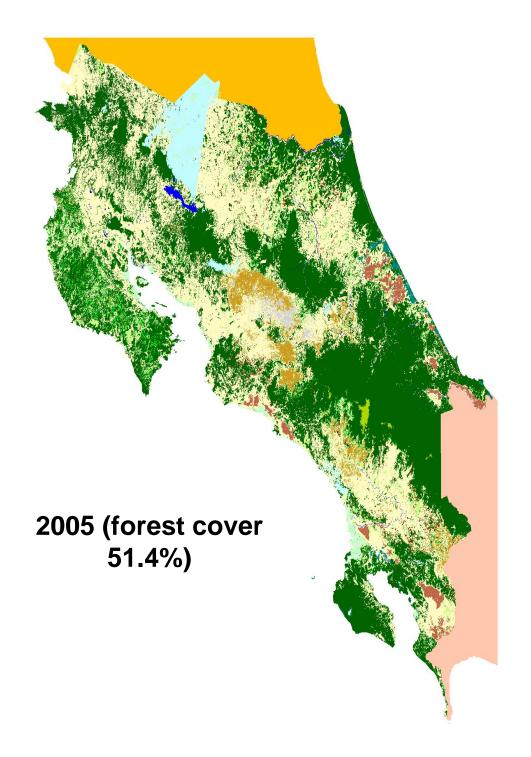
Lessons Learned from Costa Rica, Mexico and Ecuador on PES and Other Instruments to Advance REDD+

Presented by National Commission for Forestry, Mexico (CONAFOR)



L-R: Michael Jenkins, Forest Trends; Sergio Graf Montero, CONAFOR; René Castro Salazar, Costa Rica; Marcela Aguiñaja Vallejo, Ecuador; Juan Manuel Torres Rojo, CONAFOR; Jorge Mario Rodriguez, FONAFIFO; and Marco Chiu, Ecuador.





Limiting aspects of the PES in Costa Rica

- Not all possible beneficiaries have the legal requirements to enter the program.
- We need to improve the impacts of the PES.
- Lack of adequate accounting record of the importance of PES in the GDP and the Forestry Sector in general.
- Not enough resourses for all the demand.

