COLORADO STATE RANS

H

Ch

00

No

4

695

lorado State

2014-15 WOMEN'S BASKETBALL BUIDE

2014-15 PHOTO ROSTER



AJ NEWTON 0 -SR • G • 5-3 • San Jose, Calif



1 - VICTORIA WELLS RS JR • G/F • 5-10 • Los Angeles, Calif.



2 - STINE AUSTGULEN RS FR • G • 5-11 • Bergen, Norway



3 - KEYORA WHARRY JR • F • 5-10 • Fresno, Calif.



4 - EMILIE HESSELDAL JR • F • 6-1 • Aarhus, Denmark



5 - HANNE MESTDAGH RS JR • G/F • 5-10 • leper, Belgium



10 - HANNAH TVRDY SO • G • 5-10 • Seward, Neb.



11 - GRITT RYDER SR • G • 5-10 • Rungsted Kyst, Denmark



- ELLEN NYSTROM S0 • G • 6-1 • Lulea, Sweden 13



14 - JAMIE PATRICK JR • G • 5-10 • Hutchinson, Kan.



15 - VERONIKA MIRKOVIC FR • F • 6-1 • Nassjo, Sweden



21 - MYANNE HAMM FR • G/F • 5-11 • Fort Collins, Colo.



22 - ELIN GUSTAVSSON SO • F • 6-3 • Angelholm, Sweden



23 - TAYLOR ELY FR • G • 5-11 • Norman, Okla



34 - ALANA ARIAS JR • F • 6-4 • Porto Alegre, Brazil



RYUN WILLIAMS Head Coach | Third Season



TIM MOSER Asst. Coach | Third Season



BROOKE ATKINSON Asst. Coach | First Season Asst. Coach | First Season

н



ASHLEY WIENS Vid. Coord. | First Season



CHAD LAVIN Dir. WBB Admin. | Third Season

QUICK FACTS | TABLE OF CONTENTS

GENERAL INFORMATION	
Location	Fort Collins, Colo.
Founded	
Enrollment	
Nickname	Rams
Colors	Green and Gold
Elevation	5,004 feet
Arena (Capacity)	
Conference	Mountain West
President	Dr. Anthony Frank
Interim Director of Athletics	John Morris
Associate A.D./SWA	
Faculty Representative	Jim Francis
Athletic Department Phone	
Athletic Website	<u>`</u>
Press Row Phone	(970) 491-3981
	(0.0) 101 0001

COACHING STAFF INFORMATION

Head Coach

Ryun Williams	Third Season (South Dakota, '92)
Record at CSU	
Career Record	NCAA: 294-180 (16 years)
	JuCo: 54-38 (Three years)

Assistant Coaches

Tim Moser Third S	Season (CSU-Pueblo, '98)
Brooke AtkinsonFirst S	eason (Wichita State, '03)
Rebecca AlvidrezFirst S	eason (Adams State, '06)
Director of Basketball Operation	ons
Kim Austin Mbadinga Third Sea	ason (Colorado State, '98)
Video Coordinator	
Ashley Wiens First Sea	ason (Colorado State, '13)
Director of Basketball Adminis	tration
Chad Lavin Third S	eason (South Dakota '78)
Women's Basketball Office	(970) 491-6569

TEAM INFORMATION

2013-14 Record	
2013-14 MW Record (Finish)	15-3 (1st)
2013-14 Postseason Play	WNIT First Round
All-Time Record	571-5560 (.505)
NCAA Appearances (Record)	
Last NCAA Appearance	
WNIT Appearances (Record)	
Last WNIT Appearance	
Starters Returning/Lost	
Letterwinners Returning./Lost	

MEDIA INFORMATION

Women's Basketball SID	Danielle Marshall
Office Phone	
Cell Phone	
E-Mail	. Danielle.Marshall@colostate.edu
FAX	



1
2
3World-Class Academics
4 This is Fort Collins
5
6Denver, The Mile High City
8
9 Anderson Academic & Training Center Athletic Training
10 Indoor Practice Facility
11Women's Basketball Locker Room
12CSU Home Venues
13 Media Coverage
14Mountain West Tournament
15Distinguished Alumni
16 Athletics Hall of Fame

STAFF

18	
19	
20-21	
22	Assistant Coach Tim Moser
23	Assistant Coaches Brooke Atkinson and Rebecca Alvidrez
	Kim Austin Mbadinga Nzamba and Ashley Wiens
	Director of Women's Basketball Administration Chad Lavin
26	WBB Support Staff Athletics Senior Staff

STUDENT-ATHLETES

TABLE OF CONTENTS THIS IS COLORADO STATE

28-29	AJ Newton
30-31	Gritt Ryder
32-33	
34	Emilie Hesseldal
35	Victoria Wells
36	Elin Gustavsson
37	Ellen Nystrom
38	Stine Austgulen
39	Alana Arias Jamie Patrick
40	
41	
	Myanne Hamm Veronika Mirkovic

2014-15 OUTLOOK

45	
46-49	Opponent Information
52	

2013-14 REVIEW

54-55	
56	
57-65	
66	
67	

HISTORY AND TRADITION

70-71	Postseason Plav
72-73	Conference Championships
74	All-Americans
75	

RECORD BOOK

77	Individual Career Records
78-79	Single-Season Records
80-81	Single-Game Records
	Career 1,000-Point Scorers
84	
85-86	Award Winners
87	
88	
89-94	Year-by-Year Results
95	Media Guidelines Media Relations Staff
96	

2014-15 COLORADO STATE WOMEN'S BASKETBALL MEDIA GUIDE

Editor/Project Coordinator: Danielle Marshall

Writing, prepress-formatting, desktop layout, design and research: Danielle Marshall and Nic Hallisey

Special acknowledgment: Dan Byers for his unselfish photography services.

Covers: Graphic design by Kyle Stopperan.

Photo credits: Dan Byers, Don Reichert, Tom Waldo, Tim O'Hara, University Photo Services (including John Elsele, Bill Cotton and Joe Mendoza) and the university's historic photograph Collection (Archives and Special Collections), the Colorado Rockies, the Derwer Bronces, Rich Clarkson and Associates, Eric Bakke, the Derwer Nuggets, the Colorado Avalanche/Getty Images, the CSU Ram Alumni Athlete's Association and the Derwer Convertion & Visitors Bureau.

Printing: CSU Communications and Creative Services

UNIVERSITY AT A GLANCE

As one of the nation's leading research universities, Colorado State provides an excellent and accessible education, conducts research that transforms our world, and leads outreach programs that support economic vitality and improve the quality of life for people worldwide.

As Colorado's land-grant university, Colorado State was founded in 1870 to fulfill the vision of President Abraham Lincoln and others—to create access and opportunity for people in Colorado and around the world who can benefit from hands-on, engaged learning.

With more than 150 programs of study and 78 undergraduate degree programs in eight colleges—and a faculty-to-student ratio of 16.5:1—

students have access to a wealth of educational possibilities. Colorado State leads the world in disciplines such as human and animal health, clean energy and the environment, global and sustainable business, engineering, and climate research. Along with outstanding programs in the liberal and performing arts, humanities and social sciences, Colorado State offers some of the top professional programs in the country in construction management, occupational therapy, psychology, communications and agriculture—and is home to the top-ranked public business school in the state.

Challenging academic programs and world-changing research are hallmarks of Colorado State, and it is our special commitment to service, outreach, and transforming our world through innovation that sets this university apart. Even more important, CSU's character is reflected in the quality of our students and graduates, who embody the university's mission of service and go on to make a significant impact on our world when they graduate

We invite you to learn more about Colorado State, a university with vision, character and a commitment to excellence.














Colorado State University takes very seriously its role in Colorado State, howeveducating student-athletes. Excellence is expected on er, is not resting on its the field and in the classroom. reputation for graduating

The most recent NCAA academic statistics reveal that Colorado State leads the Mountain West Conference in graduation rate for student-athletes at 66 percent – well ahead of the conference's overall student-athlete graduation rate of 57 percent. In football, Colorado State is second in the MW, graduating 68 percent of its student-athletes – again, well ahead of the conference average of 49 percent. Additionally, CSU student-athletes graduate at a higher percentage than the general student body.



Colorado State, however, is not resting on its reputation for graduating its student-athletes. The state-of-the-art Anderson Academic facilities available for student-athletes, opened in August 2009.



While the athletic department takes its role in the educational process very

seriously, Colorado State's mission to provide a world-class education is at the core of academic success. U.S. News and World Report ranked Colorado State in its top tier in its annual "America's Best Colleges" report. The university offers 72 majors and 27 minors, and many of its programs are ranked among the best in the country.

Colorado State continues to push forward in its mission to provide the best possible education. Construction recently was completed on the state-of-the-art University Center for the Arts and Computer Science buildings and the Rockwell Hall expansion at the College of Business.



2014-15 COLORADO STATE WOMEN'S BASKETBALL

THIS IS FORT COLLINS



ne of Colorado's most vibrant cities, Fort Collins is the best place in the country to live, work and play. Tucked against the foothills of the Rocky Mountains, the city is within an hour's

Fort Collins Facts

- No. 1 place to live in the U.S. (*Money* magazine, August 2006).
- No. 1 Best Place to Live and Work for Young Professionals (pop. 100,000-200,000), Next Generation Consulting, March 2009.
- No. 2 in *Forbes* magazine's best United States cities for business and careers (March 2009); Denver ranked 14th and Boulder was 20th among five Colorado locations in the publication's top 40.
- One of the Top 20 Places to Thrive (Best Boomer Towns, February 2009).
- Ranked fifth-most educated city in America (*Forbes* magazine, November 2008).
- One of the Best Places to Raise Your Kids (BusinessWeek, November 2008).
- Gold level Bicycle Friendly Community (League of American Bicyclists, 2013).

83 Parks and Natural Areas



drive of Denver, the nation's 25th-largest metro area.

Fort Collins' 145,000 residents bask in 300 days of sunshine per year — more than San Diego and Florida — and the city boasts a lively arts and cultural scene, and is a haven for outdoor enthu-

scene, and is a haven for outdoor enthusiasts with over 300 miles of bike paths and trails, and easy access to the scenic Poudre River and majestic Rocky Mountain National Park.

145,000 Approximate population of Fort Collins

Old Town Fort Collins, the inspiration for Disneyland's Mainstreet USA.

Since its founding as a military fort in 1864, Fort Collins has anchored northern Colorado's rich heritage of academic, business and recreational pursuits. Hiking, mountain biking, kayaking, river rafting and rock climbing are just a few popular outdoor pursuits for students and residents.



The city maintains more than 600 acres of parks, 30,000 acres of natural areas, 29 miles of offstreet trails for hiking and biking, and four golf courses. Old Town, the heart of Fort Collins, offers a one-of-a-kind shopping experience and more than 80 restaurants, in addition to a vibrant night life and multiple cultural arts centers.







The Denver Metro Area, with a population of 2.4 million, is less than an hour's drive from Fort Collins. Three of its teams have competed for their respective world championships in the past 15 years, and Colorado fans are among the most passionate in the nation. Denver has all the features of any big city, including great shopping and nightlife on the 16th Street Mall (Denver Pavilions, right), a one-of-a-kind concert venue in Red Rocks Amphitheatre (below, right), an adrenaline-inducing amusement park in Elitch Gardens (below, left), and the world's 10th-busiest airport, Denver International.

Nicknamed the Mile High City because it is one mile above sea level, downtown Denver is home to the Colorado state capitol building, the 13th step of which is exactly one mile in elevation.







This is Colorado State University





Yearly	Home	Atten	idance
Year	Games	Total	Avg.
2013-14	16	23,411	1,463
2012-13	15	16,757	1,117
2011-12	13	16,544	1,273
2010-11	15	16,841	1,123
2009-10	14	16,745	1,196
2008-09	16	22,150	1,384
2007-08	14	16,423	1,173
2006-07	14	18,200	1,300
2005-06	14	19,896	1,421
2004-05	16	31,708	1,982
2003-04	16	28,249	1,766
2002-03	18	44,089	2,449
2001-02	16	45,320	2,832
2000-01	14	32,240	2,303
1999-00	17	43,524	2,560
1998-99	17	80,999	4,765
1997-98	13	29,688	2,282
1996-97	11	20,632	1,876
1995-96	13	32,436	2,495
1994-95	13	9,764	751
1993-94	12	6,054	505
1992-93	13	3,648	281
1991-92	14	3,508	251
1990-91	13	3,016	232
1989-90	12	2,579	215
1988-89	17	3,307	195

MOBY MADNESS

Moby Arena is one of the most distinctive and effective homecourt playing facilities in the nation. The Rams are 348-201 (.634) at home since their inaugural season in 1974-75.



Student-athletes at Colorado State are students first, and a quality learning environment is essential to achieving the high standards expected of them. That's why, in 2009, the Anderson Academic & Training Center was completed, offering Rams student-athletes a first-class academic facility.

Features:

- Includes a computer lab with 30 workstations, more workspace and offices for CSU's academic staff.
- Features five private tutorial rooms and large study areas.

The training portion includes a state-of-the-art weight room and strength and conditioning center, in addition to a nutrition center.



Additionally, during the summer of 2013, the athletic training room went through a major transformation, nearly doubling in size, helping make it one of the finest in the country. It features a multitude of taping and treatment tables, rehabilitation equipment and more.





Iso established in 2009 was the Indoor Practice Facility, measuring more than 66,000 square feet. The structure allows the team to practice and train indoors during bad weather.



Features:

- Contains a 70-yard synthetic-turf football field, including one end zone.
- Can accommodate all 16 varsity sports, and includes a four-lane, 70 meter track, large gymnasium and more.



S



SON RECORD

Colorado State features some of the best athletic facilities in the Mountain West. Since its construction in 1998, the McGraw Athletic Center and the additions to Moby Arena have provided Colorado State student-athletes the tools to excel.

Women's Basketball Team Room

Women's Basketball Locker Room Women's Basketball Player Lounge

porado



COLORADO STATE HOME VENUES

HOMES OF THE RAMS

Golorado State University student-athletes in all sports enjoy some of the finest facilities in the country, including (clockwise from right) Lagoon Field, soccer; Sonny Lubick Field at Hughes Stadium, football; Harmony Club, men's and women's golf; Moby Arena, men's and women's basketball and volleyball; Moby Pool, swimming & diving; Ram Field, softball; University Tennis Courts, tennis; and Jack Christiansen Track, outdoor track & field.

















Colorado Statelliniversity





The Mountain West, in collaboration with Campus Insiders and Volar Video, greatly expanded the video content and reach of its digital network in the fall of 2013. Under this unique alliance, the Mountain West livestreams hundreds of its men's and women's sporting events, with branded studio programming, sponsorship opportunities and distribution on multiple platforms and devices.

Since its launch in October of 2012, the Mountain West Digital Network has provided fans over 500 on-demand videos, while also live-streaming its women's basketball, baseball and swimming and diving championships. The enhanced network, powered by Campus Insiders and utilizing Volar Video's revolutionary production solution, will continue to provide on-demand video content, as well as live-stream an unprecedented number of events from the league's 18 sports.

High-quality Mountain West Digital Network content is accessible on multiple devices, including laptops, smartphones and tablets, and features 12 unique channels of Mountain West action. Each of the league's institutions will have its own individual channel, while the MW will offer a conference-wide channel featuring all available digital content. The network also features a custom-designed studio operation in Colorado Springs, Colo.

Visit CSURams.com/videos to watch all non-televised CSU women's basketball home games on the MW Network. Fans can also catch non-televised conference road games via the same URL.

RAMS ON THE WEB

Gametracker statistics will also be available for nearly all CSU women's basketball games. Visit CSURams.com for all the most up-to-date information on CSU women's basketball.

In addition, CSU athletics, women's basketball and Head Coach Ryun Williams are on Facebook, Twitter and Instagram, giving fans unprecedented access to what is going on inside the program.


- twitter.com/CSUWomensBball
- twitter.com/CSU_Williams
- facebook.com/CSURamsWomensBasketball
- facebook.com/csuathletics
- instagram.com/csuwomenshoops



RAMS ON THE RADIO

Rams basketball can be heard live worldwide on the Ram Sports Properties Colorado State Sports Network, in conjunction with broadcast partner Clear Channel, Inc. Network coverage includes live game coverage of all games with Matt Wozniak calling all the action. All contests will be broadcast on 1410 AM KIX in the Fort Collins area.





Rk.	Conference	Total	Average
1.	Big 12	797,254	4,530
2.	Big Ten	887,719	4,247
3.	SEC	934,931	3,847
4.	American	529,076	3,058
5.	ACC	676,685	2,729
6.	Pac-12	380,960	1,995
7.	MW	332,439	1,911
8.	MVC	238,836	1,636

14



Business

Thomas Bradbury, past director, National Western Stock Show Jeff Christmann, operations manager, GE Johnson Construction Donald DeGryse, vice president, Lockheed Martin Lindsay Gill, product development manager, Spyder Active Sports Edward Henney, past senior vice president, Safeway Stores Kenneth Monfort, past board of directors member, ConAgra James Smith, president & CEO, Smith Investments Inc.

Entertainment/Communications

John Amos, actor, The West Wing

Baxter Black, American cowboy poet & humorist Yosef Komunyakaa, Pulitzer Prize winner, Neon Vernacular Gregory Osberg, executive vice president, Newsweek Magazine Vicki Porter, two-time Pulitzer Prize winner, community reporting Hugh Ragin, jazz trumpet player Jim Sheeler, Pulitzer Prize winner, Rocky Mountain News Robert A. Taylor, D.V.M., TV personality, Emergency Vets

Government/Military

Wayne Allard, D.V.M., United States Congressman John Ensign, D.V.M., United States Senator Peter Lemon, recipient of Congressional Medal of Honor Ed Rhoades, former commander, U.S.S. Halyburton Bill Ritter, former Colorado Governor Roy Romer, former Colorado Governor Terry Slatic, Iraq veteran, U.S. Marine Corps

Science

Kent Rominger, deputy director, Flight Crew Operations, NASA James van Hoften, former NASA astronaut, Lt. Col. USAF

Sports


David Anderson, Six-year NFL pro Al "Bubba" Baker, NFL Defensive Rookie of the Year, three-time Pro Bowler Less Browne, Canadian Football League Hall of Famer Jack Christiansen, Pro Football Hall of Famer Janay DeLoach, 2012 Olympian, bronze medalist in long jump Clark Haggans, Arizona Cardinals Becky Hammon, NBA asst. coach, Olympian and former WNBA superstar Caleb Hannie, NFL Quarterback, Denver Broncos John Howell, Super Bowl Champion, Tampa Bay Buccaneers Colton Iverson, NBA player Raymond Jackson, player development, Pittsburgh Steelers Greg Jamison, president & CEO, San Jose Sharks Floyd Kerr, director of athletics, Morgan State University Mark Knudson, former Major League Baseball pitcher Martin Laird, PGA Tour Casey Malone, 2004 Olympian, sixth place in discus Felix "Tippy" Martinez, former Kansas City Royals player Thurman "Fum" McGraw, Pro Football Hall of Famer Keli McGregor, former president, Colorado Rockies Mike Montgomery, basketball coach (currently head coach, Cal) Greg Myers, College Football Hall of Famer Milt Palacio, NBA player Jason Smith, NBA player Erik Phillips, athletic trainer, Phoenix Suns Joey Porter, Retired NFL player Amy Van Dyken, six-time Olympic gold medalist Bradlee Van Pelt, winningest QB in CSU history







Bill Ritter Former Colorado Governor







CSU ATHLETICS HALL OF FAME

The Class of 2013

Marne Findlay - Track & Field/Cross Country (1999)

Willis Holland - Wrestling (1956) Ralph Hutton - Swimming (1971) Allison Peckham - Volleyball (2001) Joey Porter-Football - (1998) Bradlee Van Pelt - Football (2003)

The Class of 2012

Harvey Achziger – Football (1952) Chris Adsit – Track & Field (1973) Jill (Johnson) Bedard – Volleyball (1990) Jim Malley – Swimming & Diving (1968) Kevin McDougal - Football (2000) Damon Washington - Football (1998)

The Class of 2011

Courtney Cox - volleyball (2001) Gerry Glyde - cross country, track and field (1963) Ray Jackson - football (1995) Teri Klement - softball (1991) Don (Lefty) Straub - baseball (1950)

The Class of 2010

Dan Beattie - football and track & field (1930) Jennifer Buford - softball and women's

basketball Katie Cronin - women's basketball (1999)

Sandy (Ham) Fetzer - cross country and track & field (1993)

Marshall Smith - track & field (1975) The Class of 2009

Jaanette Crawshaw - Swimming (1991) Pat Durham - Basketball (1989) Moses Moreno - Football (1997) Kevin Sheesley - Wrestling/Football (1982) Rich Bircumshaw - Hall of Honor Special Award

The Class of 2008

Richie Harris - Track & Field (1980) Teresa (James) Hinz - Women's Basketball (1996) Anthoney Hill - Football (1994)

Drew Loftin - Track & Field (2003) Ollie Woods - Football, Track & Field, Wrestling (1949) Christine Susemihl - Hall of Honor Special Award

The Class of 2007

Anthony Cesario - Football (1998) Ron Day - Wrestling (1956) Bob Parry - Track & Field (1976) Liz Toman - Track & Field (2000) Jack Upton - Football, Baseball (1979)

The Class of 2006

Bryan Berryhill - Track & Field (2001) Ivan Dyekman - Track & Field, Football (1932)

Floyd Kerr - Basketball (1969) Angela Knopf - Volleyball (2001) Mark Mullaney - Football (1975) Tom Hilbert - Hall of Honor Special Award

The Class of 2005

Mattias Borrman - Track & Field (1996) Kristin Elliot-Fox - Swimming & Diving (1994) Sarah Fredstrom-Secrest - Softball (1998) Lavern (Nick) Kohls - Wrestling, Football (1962) Brady Smith - Football (1995) Brian Bedard - Hall of Honor Special Award John Mattos - Hall of Honor Special Award

The Class of 2004

Stan Albert - Basketball (1958) Shelly Borrman - Track & Field (1999) Becky Hammon - Basketball (1999) Sean Moran - Football (1995) Dan Sniff - Wrestling (1955)

| The Class of 2003

Nikki Johnson-Gregory - Softball (1997) Greg Primus - Football (1992) Rich Strong - Basketball (1986) Jim Ranson - Football, Basketball, Baseball, Track & Field (1950) Doug Max - Hall of Honor Special Award

The Class of 2002

Ron Baretta - Gymnastics (1969) Crindy Cox-Bellin - Volleyball (1988) Larry Hoffner - Basketball (1960) Brenda Straughan-Jackson - Swimming (1977) George Jones - Football, Basketball, Wrestling, Track & Field (1950) Jim Henry - Hall of Honor Special Award

,

The Class of 2001

Mike Bell - Football (1978) Angie Knox-Duryea - Volleyball (1987) Greg Myers - Football (1995) Bob Weber - Football (1956) Dr. Harry Troxell - Hall of Honor Special Award

The Class of 2000

Alex Burl - Track & Field, Football (1954) Kay Dalton - Football (1953) Diane Saba-Johannsen - Volleyball, Basketball (1987)

Gary Rhoades - Basketball (1973) Fred Oglesby - Hall of Honor Special Award

The Class of 1999

Amy Brookover-Keen - Swimming (1990) Kevin Call - Football (1983) Glenn Goya - Baseball (1987) Richie Hall - Football (1982) Eddie Hughes - Basketball (1982) Susan Knox - Golf (1981) Dr. Albert C. Yates - Hall of Honor Special

Award The Class of 1998

Iner Uass 01 1990 Tammy Taylor-Bearly - Softball (1987) Steve Cyphers - Football, Baseball, Wrestling (1976) Linden King - Football (1976) Sonny Lubick - Football (2007) John Mosley - Football (Vrestling (1942) Fred Paoli - Football (1975) B.C. 'Bo' Cowel - Hall of Honor Special Award

The Class of 1997

Libbie Johnson-Hickman - Track & Field (1988) Keli McGregor - Football (1984) Joe Peters - Football, Basketball, Baseball

(1939) Tom Proulx - Gymnastics (1970) Gil Sanchez - Wrestling (1963)

The Class of 1996

Rick Dennison - Football (1979) Brady Keys - Football (1960) Chet Maeda - Football, Basketball, Track & Field (1941)

Barbara Mencimer-Maxfield - Field Hockey, Track & Field, Tennis, Swimming, Basketball, Volleyball, Softball (1959)

Chuck Newcomb - Basketball (1960) Amy Van Dyken - Swimming (1994)

The Class of 1995

Steve Bartalo - Football (1986) Chester Cruikshank - Track & Field (1936) Del Hessel - Track & Field (1963) Ann Matlock - Basketball (1963) Art Solow - Swimming & Diving (1975) Dennis Stuehm - Basketball (1954)

The Class of 1994

Mary Harrington - Volleyball, Track & Field (1979) Willie Miller - Football (1975)

Virginia Frank Olson - Coach/Instructor (1966) Bob Robbins - Gymnastics (1979) Earlie Thomas - Football (1970)

The Class of 1993

Walter "Bus" Bergman - Football, Basketball, Baseball (1942) Leon "Red" Eastlack - Football, Basketball,

Baseball (1942) Lillian Greene-Chamberlain - Track &

Field (1963) Kenny Hyde - Football, Basketball, Track & Field (1926)

Hal Kinard - Basketball (1956) Oscar Reed - Football (1967)

The Class of 1992

Charles Bresnahan - Football, Basketball, Track & Field, Baseball (1920) Gene Grenard - Wrestling (1940) Kay McFarland - Basketball, Track & Field,

Football (1961) Dr. Nancy O'Connor - Swimming/Athletic

Administrator (1977) Fay Rankin - Football, Track & Field (1920)

The Class of 1991

 Al "Bubba" Baker - Football (1978)
 Fred Glick - Football (1959)
 Duane Hartshorn - Football, Basketball (1921)
 Marcia Middel - Swimming (1972)
 Carlyle Vickers - Football, Basketball,

Cariyie Vickers - Football, Basketball, Baseball (1929)

The Class of 1990

Don Burroughs - Football (1953) J. Ray French - Football (1928) Boyd Grant - Basketball (1991) Pamela Greene - Track & Field (1977) Don "Tuffy" Mullison - Football, Wrestling, Baseball (1949)

The Class of 1989

Norm Cable - Football (1938) Jim David - Football, Baseball (1949) Wendy Koenig-Knudson - Track & Field (1976) Lawrence McCutcheon - Football (1972)

Jon Sinclair - Track & Field (1980) Lonnie Wright - Basketball (1965)

The Class of 1988

Jack Christiansen - Football, Baseball, Track & Field (1951) Sherri Danielson - Volleyball (1985)

Bob Davis - Football (1955) Dale Dodrill - Football (1952) Gary Glick - Football (1955) Bill Green - Basketball (1963) Harry Hughes - Football (1941)

Felix "Tippy" Martinez - Baseball (1971) Thurman "Fum" McGraw - Football,

Wrestling, Track & Field, Athletic Administrator (1986) Glenn Morris - Track & Field, Football,

Wrestling (1925) Julius "Hans" Wagner - Football, Wrestling

(1925) Jim Williams - Basketball/Athletic Adminis-

trator (1981)



Katie Cronin, a three-time first-team all-conference selection, was inducted into the CSU Athletics Hall of Fame in 2010



Teresa (James) Hinz, the Rams' first women's basketball All-American, was inducted into the CSU Athletics Hall of Fame in 2008



Becky Hammon, who became the NBA's first full-time female assistant coach in 2014, was inducted into the CSU Athletics Hall of Fame in 2004.



Diane Saba (Johannsen) was an all-American in volleyball at CSU, but also lettered in basketball. She was inducted into the CSU Athletics Hall of Fame in 2000.

Staff and Administration





INTERIM DIRECTOR OF ATHLETICS JOHN MORRIS



JOHN MORRIS

Interim Director of Athletics | 3rd year at CSU | Vanderbilt '90, '93

MORRIS AT A GLANCE

Education

• Bachelor's degree, French and political science, '90

Master's degree, Law, '93

John Morris joined the Colorado State staff in June of 2012. As interim athletic director, Morris runs all day-today operations of the athletic department.

Prior to coming to Colorado State, Morris served as the senior associate athletic director for the Washington Huskies for eight years. In Seattle, Morris managed several sports programs, in addition to overseeing the athletic department's NCAA rules compliance program and the student-athlete academic support unit.

Morris also spent two-and-a-half years as the assistant athletic director for compliance and student services at Sacramento State and three years with the NCAA. In Sacramento, he supervised the operation of the athletics advising office and life skills office, and oversaw the operation of four sports. While with the NCAA, Morris spent two years as the associate director of membership services/ coordinator of interpretations, where he was the primary NCAA interpretations contact for various Division-I conferences.

He began his professional career in intercollegiate athletics at Vanderbilt, working as a compliance assistant during the 1997-98 academic year. Away from athletics, he was also an attorney for the firm of Lowndes, Drosdick, Doster, Kantor & Rered in Orlando.

Morris earned his bachelor of arts degrees in French and political science from Vanderbilt in 1990, and his law degree from Vanderbilt's School of Law in 1993.

A native of St. Louis, Mo., Morris lives with his wife Taylor, son Oliver (9), and daughter Madeleine (1).



Interim Athletic Director John Morris with the 2014 CSU athletic department award winners.

HEAD COACHES





Brian Bedard Track & Field



Larry Eustachy Men's Basketball



Jen Fisher Softball



Bill Hempen Soccer



Tom Hilbert Volleyball



Jim McElwain Football



Jon Messick Tennis



Christian Newton Men's Golf



Art Siemers Cross Country



Ryun Williams Women's Basketball



Chris Woodard Swimming & Diving



Annie Young Women's Golf





Ryun Williams, a 20-year coaching veteran, completed his second season as the head coach of the Colo-

rado State women's basketball program and was named Mountain West Coach of the Year following an outstanding program turnaround.

Williams led the Rams from 11-19 (.367) in his first season to 25-8 (.758) in 2013-14. That improvement ranked as the third-best turnaround in the country, and is the best in program history. The WBCA awarded Williams with the 2014 Russell Athletic/WBCA NCAA DI Regional Coach of the Year award.

Tasked with repairing what has been nearly a decade of sub-par results, Williams brought eight new faces to the Rams' 2013-14 roster in his second season at the helm. The team quickly realized it had an irrefutable chemistry, which resulted in eight- and 10-game win streaks, totaling 17 wins in 18 games, skyrocketing them to the top of the Mountain West standings and their first regular-season championship in 12 years.

The Rams, who were picked to finish seventh in 2013-14 Mountain West preseason poll, more than doubled their win total from the previous season, producing the best record in 13 years, and the third-most victories in program history.

The team earned a program-record 10 all-conference awards to six players, in addition to a MW Coach of the Year nod for the second-year coach. The Rams also received their first postseason invitation in 10 years, with a trip to the WNIT.

With over 20 seasons in coaching, including 19 as a head coach, Williams has compiled an impressive 348-218 career record, with stops at South Dakota (2008-12), Wayne State College (1998-2008) and Sheridan College (1995-98), leading his squads to seven campaigns of 20 or more victories, five postseason berths and two conference championships.

Before coming to Colorado State, Williams was South Dakota's head coach for four seasons. He led the Coyotes to a highly successful stretch during their transition to Division I competition, and helped them become one of the nation's premier defensive teams.

A staple of the Coyotes under Williams has been defense, and that was no exception in 2011-12. They ranked second nationally in blocks per game (7.3), eighth in field-goal defense (33.2) and 12th in scoring defense (52.3), leading

RYUN WILLIAMS

Head Coach | Third Season | South Dakota; '92, '97

WILLIAMS AT A GLANCE

PERSONAL Age: 45 Hometown: Gillette, Wyo. Family: Wife - Lyndy Daughters - Natalie and Emily Education: Sheridan College, 1988-90 B.A., South Dakota, '92 M.A. South Dakota, '97

COACHING HONORS

- Russell Athletic/WBCA NCAA DI Regional Coach of the Year 2014
- · Mountain West Coach of the Year 2014
- NSIC Coach of the Year 2008
- NSIC Coach of the Year 2006
- Region IX Coach of the Year 1998
- · Wyoming Conference Coach of the Year 1998
- · Wyoming Conference Coach of the Year 1997
- Wyoming Conference Coach of the Year 1995 (Volleyball)
- · Region IX Coach of the Year honors 1995 (Volleyball)
- Wyoming Conference Coach of the Year 1994 (Volleyball)
- Region IX Coach of the Year honors 1994 (Volleyball)

COACHING HISTORY

- 1993-95 Sheridan College (Volleyball Head Coach)
- 1993-95 Sheridan College (Men's Basketball Assistant Coach)
- 1995-98 Sheridan College (Women's Basketball Head Coach)
- 1998-2008 Wayne State College (Head Coach)
- 2008-12 South Dakota (Head Coach)
- 2012-Pres. Colorado State (Head Coach)

COACHING HIGHLIGHTS

- Produced CSU's biggest turnaround in program history from 11-19 to 25-8 in just one year, leading the Rams to their first conference championship in 12 years and their postseason berth in 10 years.
- Led South Dakota to second straight postseason appearance in 2011-12, when Coyotes beat Drake in first round of WNIT. The team's 23-8 mark was best since moving to Division I.
- Led South Dakota to first-ever postseason appearance as a Division I program in 2010-11 when Coyotes earned berth in Women's Basketball Invitational; also led Coyotes to first Division I postseason win with 62-47 victory over Idaho.
- NCAA Division II Tournament Appearances in 2005-06
 and 2007-08
- North Sub-Region Championship and Region IX Championship appearance
- Coached one WBCA All-America honorable mention; one NSIC Player of the Year; one NSIC Tournament MVP; two NSIC Defensive Players of the Year; and two Newcomer of the Year award recipients.

HEAD COACH RYUN WILLIAMS



the Summit League in all three categories. The Coyotes qualified for the WNIT for the first time ever last season as a Division-I program, which was their second straight postseason berth after competing in the Women's Basketball Invitational in 2010-11. South Dakota finished with a No. 97 rank in the RPI, the second-highest of any Summit League team and the highest mark in school history.

Prior to arriving at USD in 2008, Williams spent 10 seasons at Wayne State, building that program into a perennial contender in the Northern Sun Intercollegiate Conference.

Williams took over a program that had won just 13 games the previous two seasons and turned it into an NCAA tournament team. His team's recorded 20 wins or more in three of his final four seasons and made appearances in the NCAA Division II North Central Region tournament in two of the last three seasons. While at Wayne State, he compiled a 181-105 record (.632) and became the winningest women's basketball coach in school history.

In 2007-08, he guided the Wildcats to a 21-9 record, which included a trip to the NCAA Tournament. In the first round of the North Central Region he led his team to an 85-78 upset of North Dakota for the first win in the NCAA tournament in the school's history. In 2005-06, Williams took Wayne State to its first-ever trip to the NCAA tournament, as the team notched its best season in school history by going 27-4. They were 13-1 in NSIC play and won the NSIC tournament to earn automatic berth to the NCAA tournament. That season Williams was named the NSIC Coach of the Year.

Williams' players have received plenty of postseason recognition. He has had players named WBCA All-America honorable mention, NSIC Player of the Year and NSIC Tournament MVP. Two players earned NSIC Defensive Player of

the Year honors, two won the Dodie Martin and two were named the league's newcomers of the year.

Before taking over at Wayne State, Williams was the women's head coach at Sheridan College (Wyo.) for three seasons. While there he was named the Wyoming Conference Coach of the Year twice and was the Region IX Coach of the Year.

In 1993 he began his head coaching career at Sheridan when he served as the volleyball head coach and men's basketball assistant coach. In his time as the head coach of the volleyball program he put together a 117-66 record. In 1995 Sheridan went 42-8, won the Region IX title and finished fifth at the junior college national tournament. Williams garnered Wyoming Conference and Region IX Coach of the Year honors in 1994 and 1995.

Sheridan is also where Williams began his collegiate playing career. He played two seasons at Sheridan, where he was an All-Region IX player as a sophomore. In addition he was a two-time All-Wyoming Conference performer and a two-time academic all-conference selection. He then transferred to South Dakota where he earned All-NCC honors after leading the nation in free throw percentage at 91.2 percent. Williams was also named academic all-conference as a junior and senior. As a high school senior at Campbell County High School, he was named Mr. Basketball for the state of Wyoming in 1988.

A native of Gillette, Wyo., Williams earned his associate's degree from Sheridan in 1990, his bachelor's degree from South Dakota in 1992 and his master's degree from South Dakota in 1997.

Williams and his wife, Lyndy, have two daughters, Natalie and Emily.

HEAD COACHING CAPSULE

Year	School	Record	Conf. Record	Conf. Finish	Postseason
2013-14	Colorado State	25-8	15-3	1st	WNIT First Round
2012-13	Colorado State	11-19	7-9	6th	
	Total	36-27	22-12		
2011-12	South Dakota	23-8	12-6	3rd	WNIT Second Round
2010-11	South Dakota	20-12	10-2	2nd	WBI Second Round
2009-10	South Dakota	15-16	6-6	4th	
2008-09	South Dakota	18-11	N/A	N/A	
	Total	76-47	28-14		
2007-08	Wayne State	22-10	12-6	2nd	NCAA DII Regional Semifinal
2006-07	Wayne State	19-10	11-7	4th	
2005-06	Wayne State	27-4	13-1	1st	NCAA DII First Round
2004-05	Wayne State	20-11	7-7	6th	
2003-04	Wayne State	13-15	6-10	7th	
2002-03	Wayne State	17-11	11-7	5th	
2001-02	Wayne State	12-15	9-9	7th	
2000-01	Wayne State	18-9	12-6	4th	
1999-00	Wayne State	19-9	14-4	4th	
1998-99	Wayne State	15-12	N/A	N/A	
	Total	182-106	95-57		
1997-98	Sheridan College	28-5	N/A	N/A	
1996-97	Sheridan College	19-12	N/A	N/A	
1995-96	Sheridan College	7-21	N/A	N/A	
	Total	54-38	145-83		
	Overall	348-218 (.61	5) in 19 seasons		





TIM MOSER

Assistant Coach | Third Season | CSU-Pueblo, '98

Tim Moser begins his third season with the Rams after a very successful stretch at Alaska Anchorage. As head coach at UAA, Tim

Moser elevated the Seawolf program among the elite in NCAA Division II women's basketball.

With a 150-31 record, Moser compiled the highest percentage (.829) among active D-II women's coaches and the seventh-best among all divisions, following the end of the 2011-12 campaign. His Seawolf squads advanced to at least the second round of the NCAA Tournament in each of his seasons, including consecutive Final Four appearances in 2008 and 2009, and another NCAA Elite Eight berth in 2012. Under his guidance, the Seawolves earned three NCAA West Region titles, two Great Northwest Athletic Conference regular-season crowns, two GNAC Tournament titles andtwo 30-win seasons.

In Moser's tenure, only two other D-II women's programs posted as many victories as the Seawolves and none were ranked in the WBCA/ESPN Top 25 Coaches' Poll for as many consecutive weeks (81). The Seawolves dropped no lower than No. 19 over a 5-year span (2007-12) - the only club in D-II to make that claim.

The 2011-12 Seawolves won the GNAC title, finishing No. 7 in the final national rankings. With Moser capturing his third GNAC Coach of the Year award, UAA became the first basketball program - women's or men's - to sweep the league's major honors, with Player of the Year, Newcomer of the Year and Freshman of the Year accolades.

In 2008-09, Moser's squad won 31 games - a record for all UAA sports for the second straight year. Moser also received the 2009 WBCA Div. II West Region Coach of the Year honor as UAA captured a share of its first conference title in 20 years.

As a D-II rookie coach in 2006-07, Moser was voted GNAC Coach of the Year after leading the Seawolves to 23-6 record and the team's first NCAA Tournament victory in seven seasons. UAA recorded the eighth-biggest turnaround in D-II from 2005-06 to '06-07 as he took over a program that had averaged just 10.7 wins the previous six years.

A former Seawolf player, Moser returned to UAA in April 2006 from Otero (Colo.) Junior College, where he coached against Head Coach Ryun Williams who led Sheridan College at the time. He won 74 percent of his games and captured nine conference coach-of-the-year awards, coaching both the women's and men's teams. He coached the OJC men exclusively the final two seasons, after leading the men and women simultaneously the previous six years.

In six seasons with the Lady Rattlers, Moser compiled a 137-41 record and won five straight conference championships from 1998-02. With the men, he registered a 172-68 mark, winning four league titles.

MOSER AT A GLANCE

Education:

B.A., Social Sciences, 1998

Coaching Experience

- 1998-2006: Otero Junior College Men's Head Coach
- 2000-06: Otero Junior College Women's Head Coach
- 2006-07: Alaska-Anchorage Head Coach
- 2012-Present: Colorado State Assistant Coach

Coaching Honors

- Nine coach-of-the-year awards (1998-2006)
- NGAC Coach of the Year (2006-07)
- NGAC Coach of the Year (2008-09)
- WBCA D-II West Region Coach of the Year (2008-09)
- NGAC Coach of the Year (2011-12)

Titles

- Five conference championships 1998-2002 (OJC)
- NCAA West Region 2007-08 (UAA)
- GNAC regular-season 2008-09 (UAA)
- NCAA West Region 2008-09 (UAA)
- GNAC tournament 2010-11 (UAA)
- GNAC regular-season 2011-12 (UAA)
- GNAC tournament 2011-12 (UAA)
- NCAA West Region 2011-12 (UAA)

Moser's student-athletes at OJC compiled an even more incredible record of success in the classroom, with the men ranking among the nation's top five teams in terms of grade-point average for five straight years, and the women holding a top-10 academic rank for six years in a row. During Moser's 14 combined seasons as head coach, the Rattlers produced 15 Academic All-Americans, 52 Academic All-Region performers, and all but one player graduated from the two-year school.

In 20 seasons as a head coach, Moser accumulated a 459-129 record, with 14 combined seasons spent on the junior college level (eight men/six women) and six on the D-II level. His tally on the women's side is 287-61.

Moser received his bachelor's degree in social sciences from Colorado State-Pueblo in 1998.



BROOKE ATKINSON Assistant Coach | First Season | Wichita State '03

Atkinson begins her first season with the Rams from South Dakota, where she worked under Williams for one season before he was hired at CSU. In her three seasons with the Coyotes, she helped guide them to three postseason berths, including the team's first ever NCAA DI tournament appearance following a Summit League tournament championship in 2014.

Prior to her time spent up north, Atkinson was an assistant coach from 2003-10 at New Mexico State. While there she helped lead the Aggies to three WAC championship games, and the team's first postseason appearance in 16 years in 2010. She was recognized for her efforts when she was promoted to second assistant in 2005, and she later won the school's Outstanding Coach Award in 2008.

A Colorado native, Atkinson attended Westminster High School before beginning her collegiate playing career at Western Nebraska Community College. She then moved on to Wichita State, where she played for two season with the Shockers. Atkinson graduated from Wichita State in 2003 with a bachelor's degree in elementary education. She later earned her master's degree from New Mexico State in educational curriculum in 2008.



Following a successful playing career as the point guard at Otero Junior College and Montana State, Alvidrez began her coaching career in 2002 at Otero under then head coach Moser. She spent four years with the Rattlers' men's and women's teams before moving on to the University of Alaska Anchorage in 2006, where she helped lead the women's squad to unprecedented heights at the NCAA Division II level.

An Albuquerque, N.M., native, Alvidrez was a two-time all-Big Sky selection and was named Newcomer of the Year at Montana State. Before then at Otero, she led her team to two conference titles and was awarded two junior-college All-American honors.





KIM AUSTIN MBADINGA

Director of Operations | Third Season | Colorado State; '98

Kim Austin Mbadinga-Nzamba begins her third season with Colorado State women's basketball as the director of operations for the Rams. She previously served as the recruiting coordinator in her first season at Colorado State.

Austin Mbadinga-Nzamba returned to her alma mater after six seasons as an assistant coach at Rice.

While at Rice, Austin Mbadinga-Nzamba served as the staff's recruiting coordinator and worked with the Owl's perimeter players. She also oversaw the student-athletes academic progress in conjunction with the athletic academic advising team and compliance with the NCAA Clearinghouse and NCAA by-laws.

She joined the Rice staff after serving as an assistant at Southern Polytechnic State in Marietta, Ga. At the NAIA school, Austin Mbadinga-Nzamba coached the post players in addition to serving as recruiting coordinator, scheduling coordinator and supervisor for weight training and conditioning.

Prior to working with Southern Poly, Austin Mbadinga-Nzamba spent one year as an assistant with Life University, also in Marietta, Ga., after a two-year stint at Saint Louis University. She organized team travel, coordinated the film exchange and aided in recruiting in addition to her on-court coaching duties with both programs.

Austin Mbadinga-Nzamba is a 1998 graduate of Colorado State with a B.A. in social sciences and a minor in sociology. She was a four-year letterwinner for the Rams, helping them to the Western Athletic Conference regular season and tournament titles, then the program's first NCAA tournament bid in 1996 under head coach Greg Williams.

As a senior captain, Austin Mbadinga-Nzamba helped lead Colorado State to the WAC Mountain Division title and a trip to the NCAA tournament second round in 1998 with teammates Becky Hammon and Katie Cronin. During her career the Rams won 20 or more games in three seasons, advancing the NCAA tournament twice.

After graduating from CSU, Austin Mbadinga-Nzamba spent one season playing professionally for Salon Palloilidat Salpa in Finland where she averaged 18 points and nine rebounds. In high school, she was a 1993-94 Street & Smith's All-America Honorable Mention and a Basketball Congress International All-American.

Kim, a native of El Paso, Texas, and her husband, Eric Mbadinga-Nzamba, have three children.



ASHLEY WIENS

Video Coordinator | First Season | Colorado State; '13

Ashley Wiens joins the Rams women's basketball staff for her first season this fall.

A former walk-on at Colorado State in 2011-12, Wiens remained on the Rams' staff as a student manager following the appointment of Head Coach Williams in 2012. A critical component of the squad for games both home and away, Wiens assisted the staff in nearly all areas, including

gameday and practice operations. She will now serve as the Rams' video coordinator and will play a vital role as assistant director of operations, while helping with camps and social media.

A native of Grand Junction, Colo., Wiens played in nine games for CSU during her junior season, averaging 1.1 points per contest. She graduated this past December with a bachelor's degree in food and nutritional sciences.



CHAD LAVIN

Assistant Coach | Third Season | South Dakota; '78, '83

Chad Lavin returned to women's basketball in 2012-13 after a four-year hiatus from coaching.

In his third season with the Rams, Lavin brings with him 26 years of head coaching experience, including 12 years at the Division I level. He will serve as a team consultant for the 2014-15 season, and will not recruit, but remains in charge of gameday prep, opponent scouting and practice evaluation.

A Division II Russell Athletic/WBCA National Coach of the Year and two-time Regional Coach of the Year, Lavin (56) opted for early retirement in 2008, after guiding his South Dakota squad to the NCAA championship game. The Coyotes finished the season 33-2, the best record in school history, and they received a No. 2 final ranking in the USA Today/ESPN Coaches Poll.

Lavin ended his career at USD the all-time winningest coach (273-141; .659), and he was inducted in the South Dakota Sports Hall of Fame in 2011.

In between his first four year stint (1982-86) and his last 10 years (1998-2008) at South Dakota, Lavin was head coach of the Rams' Border War rival Wyoming for 12 seasons (1986-1998). While there he amassed a 175-162 (.519) record and led the Cowgirls to four top three conference finishes, including their only regular-season league title in 1989-90. That year the team went 24-8 overall and posted its best conference winning percentage in the history of the program at .900 (9-1).

All told Lavin has mentored seven national playoff teams and he has seven seasons with 20 or more wins on his résumé. He has been named North Central Conference Coach of the Year four times (1982-83, 1984-85, 2002-03, 2007-08), South Dakota Collegiate Coach of the Year (1984-85), High Country Athletic Conference Coach of the Year twice (1986-87, 1989-90) and was the North Central Region Coach of the Year in 2002-03.

He has coached five NCC MVPs and five CoSIDA Academic All-Americans, including former director of women's basketball operations, Mandy Koupal.

LAVIN AT A GLANCE

Education:

- B.S., Business Management, 1978
- M.A., Physical Education, 1983

Coaching Experience

- 1982-1986: South Dakota Head Coach
- 1986-1998: Wyoming Head Coach
- 1998-2008: South Dakota Head Coach
- 2012-Present: Colorado State Assistant Coach

Coaching Honors

- NCC Coach of the Year (1982-83)
- South Dakota Collegiate Coach of the Year (1984-85)
- NCC Coach of the Year (1984-85)
- HCAC Coach of the Year (1986-87)
- HCAC Coach of the Year (1989-90)
- NCC Coach of the Year (2002-03)
- Russell Athletic/WBCA North Central Region Coach of the Year (2002-03)
- NCC Coach of the Year (2007-08)
- Russell Athletic/WBCA North Central Region Coach of the Year (2007-08)
- DII Russell/WBCA National Coach of the Year (2007-08)

League Titles

- NCC championship 1982-83 (South Dakota)
- NCC championship 1983-84 (South Dakota)
- NCC championship 1984-85 (South Dakota)
- HCAC regular-season title 1989-90 (Wyoming)
- NCC championship 2002-03 (South Dakota)
- NCC championship 2007-08 (South Dakota)



W. BASKETBALL SUPPORT STAFF | SENIOR STAFF



Jacquelyn Harris Strength & Conditioning



Danielle Marshall Communications



Marcie Johnston

Becky Orr Academic Services



Kyle Kotrous Equipment Manager



Darren Morgan Marketing



Dr. Rocci Trumper

The medical support staff at Colorado State University is second to none. The experienced staff that works with CSU student-athletes is charged with evaluating, diagnosing, treating and rehabilitating athletes in each of the Rams' 16 varsity programs. Along with the Colorado State athletic training staff, CSU's medical team enjoys state-of-the-art facilities and equipment that give Ram athletes the ability to be successful.



Annie Lopez Athletic Trainer



Dr. Steve Yemm

ATHLETICS SENIOR STAFF



Jim Francis NCAA Faculty Athletics Rep.



Albert Bimper, Jr. Sr. Assoc. AD/Diversity & Inclusion Sr. Assoc. AD/Business Ops/CFO Sr. Assoc. AD/Development



Dr. Sean Grey

Medical Support Staff

Steve Cottingham



David Crum



Sr. Assoc. AD/Sales & Marketing



Doug Max



Paul Kirk Asst. AD/Communications



Christine Susemihl Sr. Assoc. AD/Facilities Operations Sr. Assoc. AD/Administration/SWA Assoc. AD/Compliance



Matt Klein Asst. AD/Business Operations



Shalini Shanker



Jay McMillin Asst. AD/Development



Terry DeZeeuw Assoc. A.D. for Sports Performance Dir. of Stud.-Ath. Support Services



Mark Paquette Asst. AD/Facilities Operations





Sara Ray





Student-Athletes





2013-2014 (Junior)

Finished the season ranked in five Mountain West statistical categories, including third in assists/turnover ratio (1.9; 107 assists, 57 turnovers), fourth in three-point field goals made (74), fifth in three-point field goal percentage (.383), 13th in free-throw percentage (.767), and 18th in scoring (11.4 points per game)...Named MW Scholar-Athlete and academic all-conference.

- One of five players to start in all 33 games.
- · Converted 7-of-10 three-point field goals vs. San Diego State.
- Scored double digits in 12 games.
- Posted four games with 20 or more points.

Foothill College

Played in one season with the Owls... Was awarded Most Valuable Player in the Coast Conference... First-team all-conference... First

San José State

Made 21 starts in 28 total appearances...averaged 8.8 points, 2.1 assists, 1.9 rebounds and 1.2 steals in 24.9 minutes per game... Reached double-digit scoring in 12 games and led the team is scoring a total of 10 times... Awarded academic all-WAC.

Valley Christian High School

First-Team WCAL all four years... Voted freshman, sophomore, junior & senior of the year for the WCAL & Mercury News... Valley Christian girls basketball team MVP all four years... On the top 10 player list California three out of four years... Won Central Coast Conference sectionals all four years... Team captain for three years.

Personal

Ajhanai Channel Inez Newton-Anderson was born on March 30, 1992 in San Jose, Calif., to Talaya Anderson and Tracy Gipson... Is the oldest of six siblings... Has three sisters, Jordan, Nyah and Kiara and two brothers, CJ and Keland... Is a sociology major at Colorado State.

2013-14 GAME-BY-GAME

2013-14 GAME-BY-	GAM	E														
Opponent (Date)	GS	Min	FG-FA	Pct	3FG-FA	Pct	FT-FTA	Pct	OR-DR	TR	PF	Α	TO	Blk	Stl	Pts
UCCS (11/08)	*	41	4-15	.267	2-8	.250	3-8	.375	2-1	3	3	6	3	0	2	13
COLORADO (11/12)	*	18	1-8	.125	0-5	.000	0-2	.000	1-1	2	2	2	2	0	0	2
DRAKE (11/16)	*	34	6-12	.500	3-7	.429	1-1	1.000	0-8	8	2	7	2	0	1	16
at Illinois State (11/23)	*	31	3-6	.500	3-3	1.000	0-0	.000	0-1	1	2	2	2	0	1	9
at Hawai`i (11/29)	*	30	4-10	.400	2-5	.400	4-6	.667	0-2	2	2	2	2	0	1	14
vs Minnesota (11/30)	*	29	3-14	.214	2-10	.200	1-1	1.000	0-0	0	1	1	0	0	2	9
vs Chattanooga (12/1)	*	36	4-9	.444	2-4	.500	2-3	.667	1-1	2	2	2	5	0	1	12
LMU (12/05)	*	38	5-14	.357	3-9	.333	0-0	.000	0-3	3	1	4	1	0	2	13
at Denver (12/08)	*	37	3-7	.429	1-4	.250	4-4	1.000	0-0	0	4	4	1	0	3	11
S.D. MINES (12/14)	*	26	2-7	.286	2-6	.333	0-0	.000	1-1	2	2	5	2	0	2	6
WEBER STATE (12/22)	*	32	1-10	.100	0-4	.000	2-2	1.000	0-2	2	1	3	1	0	0	4
at San Diego State (01/02)	*	31	2-9	.222	2-6	.333	0-0	.000	1-2	3	2	3	3	0	1	6
NEW MEXICO (01/05)	*	28	2-10	.200	1-5	.200	0-0	.000	0-2	2	1	5	2	0	1	5
SAN JOSE STATE (01/08)	*	27	7-9	.778	6-7	.857	2-4	.500	0-0	0	1	5	3	1	3	22
at Fresno State (01/11)	*	35	3-13	.231	1-4	.250	2-2	1.000	1-1	2	4	3	2	0	1	9
UTAH STATE (01/15)	*	22	3-5	.600	3-5	.600	0-0	.000	0-2	2	3	3	4	0	0	9
at Air Force (01/18)	*	24	4-10	.400	2-4	.500	3-4	.750	1-1	2	2	5	0	0	0	13
at New Mexico (01/25)	*	38	8-14	.571	4-6	.667	4-6	.667	0-3	3	2	4	3	0	1	24
NEVADA (01/29)	*	25	1-7	.143	1-4	.250	2-2	1.000	0-1	1	1	2	2	1	0	5
SAN DIEGO STATE (02/01)	*	27	8-13	.615	7-10	.700	0-0	.000	0-3	3	2	6	0	0	2	23
at UNLV (02/05)	*	34	2-7	.286	1-5	.200	3-5	.600	0-1	1	1	2	0	0	2	8
AIR FORCE (02/08)	*	18	2-5	.400	1-4	.250	3-3	1.000	0-0	0	2	3	1	0	2	8
at Utah State (02/12)	*	22	4-8	.500	3-6	.500	2-2	1.000	0-0	0	2	5	0	0	1	13
FRESNO STATE (02/15)	*	31	3-9	.333	1-7	.143	7-8	.875	0-2	2	0	1	1	0	2	14
at Boise State (02/19)	*	28	4-9	.444	3-6	.500	4-5	.800	0-0	0	3	3	3	0	0	15
at Wyoming (02/22)	*	28	2-11	.182	1-4	.250	0-0	.000	0-0	0	2	1	3	0	2	5
UNLV (02/26)	*	29	5-10	.500	5-8	.625	6-6	1.000	0-2	2	1	5	2	0	3	21
at San Jose State (03/04)	*	29	4-13	.308	3-7	.429	2-2	1.000	0-1	1	2	2	1	0	2	13
WYOMING (03/07)	*	16	0-3	.000	0-3	.000	0-0	.000	0-2	2	4	1	1	0	0	0
vs Utah State (03/11)	*	29	3-7	.429	2-5	.400	3-4	.750	0-0	0	1	2	0	0	0	11
vs Wyoming (03/14)	*	35	5-12	.417	2-6	.333	2-2	1.000	1-2	3	5	1	2	0	1	14
vs Fresno State (03/15)	*	24	4-13	.308	2-7	.286	3-4	.750	0-0	0	3	3	2	0	1	13
SOUTHERN UTAH (03/20)	*	36	5-12	.417	3-9	.333	4-4	1.000	0-1	1	3	4	1	0	1	17
Totals	33	968	117-32	1.364	74-193	.383	69-90	.767	9-46	55	69	107	57	2	41	377
NEWTON'S CAREE	R ST/	ATISTIC	S													
		TOT/	AL		3-PTS			RE	BOUNDS							
Year GP-GS Min	Avg I	G FGA			FGA Pct	FT FT	A Pct		f Tot Av	g PF-l	FO A	то	Blk	Stl	Pts	Avg
2010-11 (SJ) 28-21 698	24.9	35 259	.328	34	128 .266	42 61	.689	8 44	52 1.9	56-2	2 6	0 79	0	33	246	8.8
2013-14 33-33 968	29.3	17 321	.364	74	193 .383	69 90	.767	9 46	55 1.7	69-	1 1	07 57	2	41	377	11.4
TOTAL 61-54 1666 2	27.3	202 580	.348	108 3	321 .337	111 15	1 .735	17 90	107 1.8	125	-3 1	67 136	2	74	623	10.2

AJ NEWTON

2010-11 GAME-BY-GAME (SAN JOSÉ STATE) Opponent (Date) GS Min FG-FA Pct 3FG-FA Pct FT-FTA Pct OR-DR TR PF A TO Blk StI Pts WEBER STATE (11/12) * 26 3-15 .200 2-9 .222 1-2 .500 0-3 3 4 4 2 0 2 9 at San Francisco (11/15) 26 5-11 .455 0-5 .000 1-3 .333 1-2 3 1 3 1 0 1 111 at Pacific Tigers (11/19) * 31 1-11 .99 1-7 .143 .24 .500 0-1 1 1 6 2 0 1 .7 at Cal State Fullerton (11/21) * 32 4-11 .366 -9 .333 1-2 .500 1-2 3 3 3 2 0 0 12 vs Washington (11/24) *
WEBER STATE (11/12) * 26 3-15 .200 2-9 .222 1-2 .500 0-3 3 4 4 2 0 2 9 at San Francisco (11/15) 26 5-11 .455 0-5 .000 1-3 .333 1-2 3 1 3 1 0 1 111 at Pacific Tigers (11/19) * 31 1-11 .091 1-7 .143 2-4 .500 0-1 1 1 6 2 0 2 5 at Cal State Fullerton (11/21) * 32 4-11 .364 .9 .333 1-2 .500 1-1 1 1 6 2 0 0 12 vs Washington (11/24) * 19 2-3 .667 1-2 .500 0-3 3 4 3 0 0 5 at Northerm Arizona (12/1) * 31 7-12 .583 .3-4 .750 1-2 .500 0-3 3 4 3 0 1 5 at
at San Francisco (11/15) 26 5-11 4.455 0-5 .000 1-3 .333 1-2 3 1 3 1 0 1 11 at Pacific Tigers (11/19) * 31 1-11 .091 1-7 .143 2-4 .500 0-1 1 1 6 2 0 2 5 at Cal State Fullerton (11/21) * 22 1-5 .200 1-3 .333 4-4 1.000 1-1 2 0 1 4 0 1 7 at Alaska Anchorage (11/23) * 32 4-11 .364 3-9 .333 1-2 .500 1-2 3 3 3 2 0 0 1 7 at Alaska Anchorage (11/24) * 19 2-3 .667 1-2 .500 0-3 3 4 0 2 18 UNLV (12/05) * 34 2-11 .182 1-5 .200 0-0 .000 1-1 2 0 4 3 0 1 5
at Pacific Tigers (11/19) * 31 1-11 .091 1-7 .143 2-4 .500 0-1 1 1 6 2 0 2 5 at Cal State Fullerton (11/21) * 22 1-5 .200 1-3 .333 4-4 1.000 1-1 2 0 1 4 0 1 7 at Alaska Anchorage (11/23) * 32 4-11 .364 3-9 .333 1-2 .500 1-2 3 3 3 2 0 0 12 vs Washington (11/24) * 19 2-3 .667 1-2 .500 0-0 .000 0-1 1 1 0 4 0 0 5 at Northern Arizona (12/1) * 31 7-12 .583 3-4 .750 1-2 .500 0-3 3 4 3 0 1 5 at Denver (12/11) * 9 0-0 .000 0-0 .000 0-0 000 0 0 0 0 0 0
at Cal State Fullerton (11/21) * 22 1.5 .200 1.3 .333 4.4 1.000 1.1 2 0 1 4 0 1 7 at Alaska Anchorage (11/23) * 32 4-11 .364 3-9 .333 1-2 .500 1-2 3 3 3 2 0 0 12 vs Washington (11/24) * 19 2-3 .667 1-2 .500 0-0 0.000 0-1 1 1 0 4 0 0 5 at Northern Arizona (12/1) * 31 7-12 .583 3-4 .750 1-2 .00 0 0 0 0 0 0 0 1 5 at Denver (12/1) * 9 0-0 .000 0-0 .000 0-0 0
at Alaska Anchorage (11/23) * 32 4-11 .364 3-9 .333 1-2 .500 1-2 3 3 3 2 0 0 12 vs Washington (11/24) * 19 2-3 .667 1-2 .500 0-0 .000 0-1 1 1 0 4 0 0 5 at Northern Arizona (12/1) * 31 7-12 .583 3-4 .750 1-2 .500 0-3 3 4 3 4 0 0 5 at Denver (12/1) * 34 2-11 .182 1-5 .200 0-0 .000 1-1 2 0 4 3 0 1 5 at Denver (12/11) * 9 0-0 .000 0-0 .000 0-0 .000 0-0 1
vs Washington (11/24) * 19 2-3 .667 1-2 .500 0-0 .000 0-1 1 1 0 4 0 0 5 at Northern Arizona (12/1) * 31 7-12 .583 3-4 .750 1-2 .500 0-3 3 4 3 4 0 0 5 at Northern Arizona (12/1) * 34 2-11 .182 1-5 .200 0-0 .000 1-1 2 0 4 3 0 1 5 at Denver (12/11) * 9 0-0 .000 0-0 .000 0-0 0.00 0 <td< td=""></td<>
at Northern Arizona (12/1) * 31 7-12 .583 3-4 .750 1-2 .500 0-3 3 4 3 4 0 2 18 UNLV (12/05) * 34 2-11 .182 1-5 .200 0-0 .000 1-1 2 0 4 3 0 1 5 at Denver (12/11) * 9 0-0 .000 0-0 .000 0-0 0.00 1 2
UNLV (12/05) * 34 2-11 .182 1-5 .200 0-0 .000 1-1 2 0 4 3 0 1 5 at Denver (12/11) * 9 0-0 .000 0-0 .000 0-0 .000 0-0 .000 0-0 0
at Denver (12/11) * 9 0-0 .000 0-0 .000 0-0 0.00 0-0 0
CAL POLY (12/11) 9 0-0 .000 0-0 .000 0-0 0-0 <
UC DAVIS (12/21) DNP MT SAINT MARY'S (12/29) * 33 6-13 .462 4-9 .444 6-9 .667 0-3 3 2 2 2 0 1 22 SANTA CLARA (01/02) * 30 6-15 .400 2-5 .400 4-4 1.000 1-5 6 2 1 3 0 2 18 LOUISIANA TECH (01/06) * 18 1-3 .333 0-2 .000 0-0 .000 0-0 0 2 1 3 0 1 2 NEW MEXICO STATE (01/08) 1 0-0 .000 0-0 .000 0-0 0.00 0 1 0
MT SAINT MARY'S (12/29) * 33 6-13 .462 4-9 .444 6-9 .667 0-3 3 2 2 2 0 1 22 SANTA CLARA (01/02) * 30 6-15 .400 2-5 .400 4-4 1.000 1-5 6 2 1 3 0 2 18 LOUISIANA TECH (01/06) * 18 1-3 .333 0-2 .000 0-0 .000 0-0 0 2 1 3 0 1 2 NEW MEXICO STATE (01/08) 1 0-0 .000 0-0 .000 0-0 .000 0-0 0 1 0 0 0 0 1 2 1 3 0 1 2 18 1.001 1 0
SANTA CLARA (01/02) * 30 6-15 .400 2-5 .400 4-4 1.000 1-5 6 2 1 3 0 2 18 LOUISIANA TECH (01/06) * 18 1-3 .333 0-2 .000 0-0 .000 0-0 0 2 1 3 0 1 2 NEW MEXICO STATE (01/08) 1 0-0 .000 0-0 .000 0-0 0 0 1 0 1 0
LOUISIANA TECH (01/06) * 18 1-3 .333 0-2 .000 0-0 .000 0-0 2 1 3 0 1 2 NEW MEXICO STATE (01/08) 1 0-0 .000 0-0 .000 0-0 0.00 0-0 0 0 1 0 0 0 0 at Boise State (01/13) * 28 3-9 .333 1-4 .250 2-4 .500 0-1 1 0 1 7 0 0 9 IDAHO (01/20) * 26 2-5 .400 1-3 .333 5-6 .833 0-1 1 4 3 4 0 0 10 HAWA!! (01/22) * 32 3-11 .273 1-6 .167 8-9 .889 0-2 2 1 1 0 2 15 at Fresno State (01/27) * 25 1-8 .125 .04 .000 0-2 .
NEW MEXICO STATE (01/08) 1 0-0 .000 0-0 .000 0-0 .000 0-0 .000 0-0 0<
at Boise State (01/13) * 28 3-9 .333 1-4 .250 2-4 .500 0-1 1 0 1 7 0 0 9 IDAHO (01/20) * 26 2-5 .400 1-3 .333 5-6 .833 0-1 1 4 3 4 0 0 10 HAWAI'I (01/22) * 32 3-11 .273 1-6 .167 8-9 .889 0-2 2 1 1 1 0 2 15 at Fresno State (01/27) * 25 1-8 .125 0-4 .000 0-2 .000 0- 11 1 4 6 0 0 2
IDAHO (01/20) * 26 2-5 .400 1-3 .333 5-6 .833 0-1 1 4 3 4 0 0 10 HAWAI'I (01/22) * 32 3-11 .273 1-6 .167 8-9 .889 0-2 2 1 1 1 0 2 15 at Fresno State (01/27) * 25 1-8 .125 0-4 .000 0-2 .000 0- 11 1 4 6 0 0 2
HAWAI' (01/22) * 32 3-11 .273 1-6 .167 8-9 .889 0-2 2 1 1 1 0 2 15 at Fresno State (01/27) * 25 1-8 .125 0-4 .000 0-2 .000 0- 1 1 4 6 0 2
at Fresno State (01/27) * 25 1-8 .125 0-4 .000 0-2 .000 0- 11 1 4 6 0 0 2
at Idaho (02/02) 20 1-3 .333 0-2 .000 1-2 .500 0-2 2 1 0 3 0 0 3
NEVADA (02/05) 21 1-8 .125 0-3 .000 0-0 .000 0-0 0 2 3 2 0 1 2
at NEVADA (02/10) 24 4-13 .308 2-5 .400 0-0 .000 0-2 2 3 1 5 0 2 10
at New Mexico State (02/17) 24 3-13 .231 1-6 .167 2-2 1.000 1-4 5 3 1 2 0 0 9
at Louisiana Tech (02/19) * 31 1-9 .111 1-4 .250 0-0 .000 0-0 0 3 2 5 0 1 3
at Hawai'i (02/24) * 33 6-16 .375 2-7 .286 0-0 .000 0-3 3 5 4 2 0 4 14
BOISE STATE (02/26) * 22 2-7 .286 1-3 .333 0-0 .000 0-0 0 3 4 3 0 2 5
FRESNO STATE (03/03) * 27 7-12 .583 3-5 .600 0-0 .000 0-0 0 5 1 5 0 2 17
UTAH STATE (03/05) * 24 2-11 .182 0-4 .000 0-0 .000 0-3 3 3 3 2 0 4 4
Totals 21 698 85-259 .328 34-128 .266 42-61 .689 8-44 52 56 60 79 0 33 246





2013-2014 (Junior)

Finished the season ranked in six Mountain West statistical categories, including third in assists (148), fourth in assist-to-turnover ratio (1.7; 148 assists, 86 turnovers), fifth in minutes played (1,112), sixth in free-throw percentage (.803), 14th in three-point field-goal percentage (.344) and 29th in scoring (11.2 points per game)... Received academic all-conference and MW Scholar-Athlete honors.

- One of five players to start in all 33 games, only player to record over 1,000 minutes.
- Recorded three double-doubles, including two in points and asssists.
- Posted double-digit scoring in 20 games.
- Dished out a career-high 14 assists vs. Utah State.

Western Nebraska

Started in 28 of 34 games for the Cougars in 2012-13... Shot 47.5 percent from the field, averaging 13.6 points, 5.5 rebounds, 4.9 assists and 3.3 steals per game.

Alaska Anchorage

Began her collegiate career in 2011-12 under then Head Coach Tim Moser at Alaska Anchorage... Started 34 of 35 games in her rookie season...Averaged 5.7 points and 3.3 assists per game...Awarded Great Northwest Athletic Conference Freshman of the Year.

High School

Captain of the youth Danish national team for three consecutive years... Earned MVP honors for the Hoersholm 79ers in 2010-11... Led the 79ers to two junior national titles... Averaged 9.6 points and 4.9 rebounds in 27 games.

Personal

Born Gritt L. Ryder on Sept. 11, 1992 in Hoersholm, Denmark... Daughter of Karen Ryder and Claus Hansen... Business administration major at Colorado State.

			AME

2013-14 GAME-BY-	GAM	E														
Opponent (Date)	GS	Min	FG-FA	Pct	3FG-FA	Pct	FT-FTA	Pct	OR-DR	TR	PF	Α	то	Blk	Stl	Pts
UCCS (11/08)	*	43	3-12	.250	2-7	.286	4-6	.667	1-7	8	4	4	3	0	2	12
COLORADO (11/12)	*	21	0-3	.000	0-2	.000	2-2	1.000	0-6	6	4	1	4	0	0	2
DRAKE (11/16)	*	33	5-11	.455	2-4	.500	0-0	.000	0-3	3	3	10	1	0	0	12
at Illinois State (11/23)	*	34	8-10	.800	2-2	1.000	3-3	1.000	0-4	4	1	3	3	0	2	21
at Hawai`i (11/29)	*	44	0-7	.000	0-3	.000	3-4	.750	0-7	7	3	5	3	0	1	3
vs Minnesota (11/30)	*	29	1-5	.200	1-4	.250	1-2	.500	0-1	1	1	4	2	0	0	4
vs Chattanooga (12/01)	*	33	1-4	.250	1-2	.500	2-4	.500	0-6	6	1	6	1	0	0	5
LMU (12/05)	*	34	2-4	.500	1-3	.333	0-0	.000	1-2	3	1	5	2	0	1	5
at Denver (12/08)	*	37	2-7	.286	2-4	.500	12-14	.857	1-5	6	2	2	1	0	0	18
S.D. MINES (12/14)	*	33	4-5	.800	2-3	.667	2-2	1.000	1-6	7	0	5	1	0	0	12
WEBER STATE (12/22)	*	37	9-13	.692	5-6	.833	2-3	.667	1-5	6	0	2	5	0	3	25
at San Diego State (01/02)	*	38	2-12	.167	1-8	.125	3-6	.500	1-1	2	2	6	3	0	1	8
NEW MEXICO (01/05)	*	40	0-4	.000	0-1	.000	5-6	.833	0-2	2	0	5	2	0	1	5
SAN JOSE STATE (01/08)	*	15	1-3	.333	1-2	.500	0-0	.000	0-3	3	2	5	0	0	1	3
at Fresno State (01/11)	*	31	0-3	.000	0-3	.000	1-2	.500	0-3	3	2	3	9	0	0	1
UTAH STATE (01/15)	*	37	4-7	.571	0-2	.000	2-2	1.000	0-5	5	2	14	3	0	1	10
at Air Force (01/18)	*	29	4-6	.667	1-3	.333	2-2	1.000	1-2	3	3	8	2	0	2	11
at New Mexico (01/25)	*	37	5-11	.455	1-4	.250	4-5	.800	0-10	10	3	3	0	0	0	15
NEVADA (01/29)	*	39	6-13	.462	1-3	.333	5-6	.833	1-5	6	1	1	1	0	2	18
SAN DIEGO STATE (02/01)	*	23	2-4	.500	1-3	.333	0-0	.000	0-2	2	2	7	1	0	1	5
at UNLV (02/05)	*	35	2-8	.250	1-3	.333	5-5	1.000	3-4	7	1	3	1	0	3	10
AIR FORCE (02/08)	*	17	3-3	1.000	0-0	.000	2-2	1.000	0-1	1	2	3	0	0	0	8
at Utah State (02/12)	*	32	7-12	.583	5-8	.625	0-0	.000	0-3	3	0	6	1	0	1	19
FRESNO STATE (02/15)	*	38	5-10	.500	2-5	.400	1-2	.500	1-4	5	1	4	4	1	2	13
at Boise State (02/19)	*	34	5-13	.385	1-4	.250	1-2	.500	2-3	5	0	2	5	0	4	12
at Wyoming (02/22)	*	31	2-9	.222	0-3	.000	0-0	.000	1-4	5	3	2	2	0	0	4
UNLV (02/26)	*	29	3-9	.333	2-4	.500	2-2	1.000	1-3	4	0	6	3	0	2	10
at San Jose State (03/04)	*	35	2-5	.400	2-4	.500	0-0	.000	0-0	0	1	5	5	1	0	6
WYOMING (03/07)	*	40	6-15	.400	1-4	.250	2-3	.667	2-4	6	1	6	3	2	4	15
vs Utah State (03/11)	*	39	6-11	.545	2-6	.333	9-10	.900	0-3	3	3	3	1	0	5	23
vs Wyoming (03/14)	*	46	8-19	.421	1-5	.200	6-8	.750	3-4	7	4	2	5	0	3	23
vs Fresno State (03/15)	*	35	5-12	.417	0-4	.000	8-8	1.000	1-5	6	3	5	4	0	1	18
SOUTHERN UTAH (03/20)	*	34	3-7	.429	1-3	.333	5-6	.833	0-3	3	5	2	5	0	0	12
Totals	33	1112	116-277	.419	42-122	.344	94-117	.803	22-126	148	61	148	86	4	43	368
RYDER'S CAREER S	STATI	STICS														
		TOTA	L	3	-PTS			RE	BOUNDS							
Year GP-GS Min	Avg I	FG FGA	Pct	3FG F	GA Pct	FT FT	A Pct	Off De	f Tot Av) PF-F	0 A	TO	Blk	Stl	Pts	Avg
2011-12 (UAA) 35-34 796	22.7 (53 160	.394	27 8	7.310	46 56	.821	20 80	100 2.9	65-2	114	1 69	5	40	199	5.7
2013-14 33-33 1112	33.7	116 277	.419	42 1	22 .344	94 11		22 12	6 148 4.5	61-1	148	8 86	4	43	368	11.2
TOTAL 68-67 1908	28.1	179 437	.410	69 2	09 .330	140 17	3 .809	42 20	6 248 3.7	126-	3 262	2 155	9	83	567	8.3

GRITT RYDER

2011-12 GAME-BY-GA	AME ([ALA	SKA AI	NCHC	RAGE)											
Opponent (Date)	GS	Min	FG-FA	Pct	3FG-FA	Pct	FT-FTA	Pct	OR-DR	TR	PF	Α	TO	Blk	Stl	Pts
Minot State (11/11)	*	28	1-3	.333	0-2	.000	0-0	.000	0-2	2	2	7	3	1	2	2
Dixie State (11/12)	*	19	1-4	.250	1-3	.333	2-2	1.000	0-0	0	1	4	1	0	1	5
Dominican (11/18)	*	17	1-7	.143	1-4	.250	0-0	.000	0-0	0	1	4	0	1	0	3
Dominican (11/19)	*	17	2-4	.500	0-2	.000	0-0	.000	1-3	4	3	4	0	0	3	4
Miami (11/23)	*	21	1-4	.250	1-1	1.000	0-0	.000	0-2	2	4	1	4	0	0	3
Central Michigan (11/24)		18	2-4	.500	2-4	.500	2-2	1.000	0-1	1	3	1	1	0	2	8
Alaska Fairbanks (12/03)	*	24	0-2	.000	0-1	.000	0-0	.000	1-4	5	0	5	2	0	0	0
Hawaii Hilo (12/09)	*	20	1-5	.200	1-3	.333	1-2	.500	1-2	3	0	2	3	0	1	4
Academy of Art (12/10)	*	28	4-6	.667	2-4	.500	4-5	.800	0-0	0	4	8	3	0	3	14
Chaminade (12/13)	*	3	0-0	.000	0-0	.000	0-0	.000	0-2	2	0	1	0	0	0	0
Chaminade (12/14)	*	20	0-3	.000	0-1	.000	0-0	.000	0-4	4	2	3	5	0	2	0
St. Xavier (12/19)	*	24	4-6	.677	2-4	.500	4-4	1.000	0-2	2	2	1	4	0	1	14
Central Washington (12/29)	*	17	0-0	.000	0-0	.000	0-0	.000	0-2	2	5	3	4	1	1	0
Northwest Nazarene (12/31)	*	32	0-1	.000	0-1	.000	3-4	.750	1-4	5	0	3	2	0	3	3
Montana St. Billings (01/05)	*	20	0-4	.000	0-1	.000	0-0	.000	2-2	4	2	4	2	0	0	0
Seattle Pacific (01/07)	*	16	0-1	.000	0-0	.000	0-0	.000	0-1	1	2	5	0	0	0	0
Simon Fraser (01/12)	*	14	0-2	.000	0-1	.000	0-0	.000	0-3	3	1	0	3	0	0	0
Western Washington (01/14)	*	17	2-4	.500	1-3	.333	0-0	.000	1-1	2	0	1	1	0	0	5
Western Oregon (01/19)	*	19	2-4	.500	1-2	.500	0-0	.000	2-2	4	1	5	1	0	1	5
Saint Martin's (01/21)	*	15	4-4	1.000	2-2	1.000	2-4	.500	1-3	4	4	1	2	0	2	12
Northwest Nazarene (01/26)	*	23	1-5	.200	0-3	.000	1-2	.500	0-1	1	0	5	0	0	0	3
Central Washington (01/28)	*	18	2-4	.500	0-1	.000	2-2	1.000	1-1	2	4	5	2	0	1	6
Seattle Pacific (02/02)	*	28	6-10	.600	3-7	.429	0-0	.000	0-3	3	5	1	1	0	1	15
Montana St. Billings (02/04)	*	23	1-3	.333	0-2	.000	0-0	.000	0-1	1	1	2	1	0	0	2
Western Washington (02/09)	*	26	1-6	.167	0-3	.000	4-4	1.000	1-4	5	3	5	1	1	0	6
Simon Fraser (02/11)	*	27	8-10	.800	4-4	1.000	0-0	.000	0-2	2	2	0	2	0	2	20
Saint Martin's (02/16)	*	29	2-5	.400	0-3	.000	4-4	1.000	0-5	5	2	6	1	0	4	8
Western Oregon (02/18)	*	34	4-12	.333	3-6	.500	0-0	.000	1-4	5	1	5	1	0	2	11
Alaska Fairbanks (02/25)	*	29	3-5	.600	1-3	.333	1-1	1.000	2-5	7	1	10	2	1	2	8
Simon Fraser (03/02)	*	28	4-9	.444	1-5	.200	3-4	.750	1-2	3	0	2	3	0	1	12
Western Washington (03/03)	*	27	1-4	.250	0-1	.000	5-6	.833	1-5	6	3	2	1	0	1	7
Cal State L.A. (03/09)	*	31	0-2	.000	0-0	.000	4-6	.667	1-2	3	1	0	4	0	2	4
Grand Canyon (03/10)	*	33	2-5	.400	0-3	.000	4-4	1.000	0-2	2	2	3	3	0	1	8
UC San Diego (03/12)	*	29	2-6	.333	1-5	.200	0-0	.000	0-1	1	0	4	4	0	0	5
Ashland (03/20)	*	22	1-6	.167	0-2	.000	0-0	.000	2-2	4	3	1	2	0	1	2
Totals	35	796	63-160	.394	27-87	.310	46-56	.821	20-80	100	65	114	69	5	40	199



NANNE MESTDAGH



HANNE MESTDAGH RS Junior | G/F | 5-10 | leper, Belguim | St. Katelijne Waver

2013-2014 (Sophomore)

Played in 15 games for the Rams averaging 1.9 points and 1.2 rebounds per contest... Named academic all-conference.

- Called in during the last two minutes of the third overtime at the MW tournament versus Wyoming, helping the Rams get the victory with the first free throws of her career (2-2).
- Scored career-high 11 points on Feb. 8, 2014, against Air Force contributing to a 60-point victory.

2012-13

Sat out the 2012-13 season due to a knee injury.

2011-12 (Freshman)

Saw action in 10 games for the Rams after missing the first 12 games due to a knee injury... Averaged 5.0 minutes, 0.5 rebounds and 1.3 points per contest.

St. Katelijne Waver Sports School

Played club basketball at St. Katelijne Waver Sports School for two years... Was one of the youngest players to compete in Belgium's Division I League (Senior Women's League)...Over two years she averaged 7.2 points and 4.0 rebounds per game and shot 30.0 percent from the three-point line, and 70.0 percent from the charity stripe...Competed in Belgium's first division Women's League, in which her team finished in the runner-up spot in the 2010-11 season...The finish qualified her team for the Euro League competition...In 2010, played on Belgium's under-17 national team and helped lead the team to a fourth-place finish in the world championships.

Personal

Full name is Hanne Mestdagh...Family lives in leper, Belgium, where her father serves as a club basketball coach and her mother works at a bank... One of three children...Older brother played Division I basketball at Eastern Kentucky...Older sister, Kim, also played basketball at CSU...Economics major at Colorado State.

2013-14 GAME-BY-GAME Opponent (Date)																
Opponent (Date)	GS		FG-FA	Pct	3FG-FA	Pct	FT-FTA	Pct	OR-DR	TR	PF	Α	TO	Blk	Stl	Pts
UCCS (11/08)		DNP														
COLORADO (11/12)		DNP														
DRAKE (11/16)		DNP														
at Illinois State (11/23)		DNP														
at Hawai`i (11/29)		DNP														
vs Minnesota (11/30)		8	1-3	.333	1-3	.333	0-0	.000	0-1	1	2	0	0	0	1	3
vs Chattanooga (12/01)		DNP														
LMU (12/05)		DNP														
at Denver (12/08)		DNP														
S.D. MINES (12/14)		7	1-4	.250	1-4	.250	0-0	.000	0-3	3	0	0	0	0	0	3
WEBER STATE (12/22)		DNP														
at San Diego State (01/02)		DNP														
NEW MEXICO (01/05)		DNP		000		000		000	4.0				~	~	~	~
SAN JOSE STATE (01/08)		11	0-3	.000	0-3	.000	0-0	.000	1-3	4	1	1	0	0	0	0
at Fresno State (01/11)		DNP		000		000		000		~	~	~	~	~		~
UTAH STATE (01/15)		2	0-0	.000	0-0	.000	0-0	.000	0-0	0	0	0	0	0	1	0
at Air Force (01/18)		4	1-4	.250	0-3	.000	0-0	.000	0-1	1	0	1	0	0	0	2
NEVADA (01/29)		DNP	0.4	500	0.4	500	0.0	000		0	0	4	0	0	-	0
SAN DIEGO STATE (02/01)		8	2-4	.500	2-4	.500	0-0	.000	1-1	2	0	1	0	0	1	6
at UNLV (02/05)		1 21	0-1		0-1	.000	0-0	.000	0-1	1	0	0	0	0	0	0
AIR FORCE (02/08)		4	4-9 0-2	.444 .000	3-6 0-2	.500 .000	0-0 0-0	.000. .000.	1-1 0-1	2 1	2 0	3 0	0 1	1 0	2 0	11 0
at Utah State (02/12) FRESNO STATE (02/15)		4 DNP	0-2	.000	0-2	.000	0-0	.000	0-1	1	0	U	I	U	U	U
at Boise State (02/19)		1	0-1	.000	0-1	.000	0-0	.000	0-1	1	0	0	0	0	0	0
()		3	1-2	.500	0-1	.000	0-0	.000	0-0	0	0	0	0	0	0	2
at Wyoming (02/22) UNLV (02/26)		3 1	0-0	.000	0-1	.000	0-0	.000	0-0	0	0	0	0	0	0	2
at San Jose State (03/04)		DNP	0-0	.000	0-0	.000	0-0	.000	0-0	U	0	U	0	0	0	0
WYOMING (03/07)		0	0-0	.000	0-0	.000	0-0	.000	0-1	1	0	0	0	0	0	0
vs Utah State (03/11)		DNP	0-0	.000	0-0	.000	0-0	.000	0-1		0	0	0	0	0	0
vs Wyoming (03/14)		DNP														
vs Fresno State (03/15)		2	0-0	.000	0-0	.000	2-2	1.000	0-1	1	0	0	0	0	0	2
SOUTHERN UTAH (03/20)		3	0-0	.000	0-0 0-2	.000	0-0	.000	0-0	0	0	0	0	0	0	0
Totals	0	76	10-35	.286	7-30	.233	2-2	1.000	3-15	18	5	6	1	1	5	29
101013	0	70	10 00	.200	7 00	.200	~ ~ ~	1.000	0 10	10	5	0			5	LJ
MESTDAGH'S CARE	ER S	STATIST	ICS													
		TOTA			3-PTS	;			REBOUN	IDS						
Voor CD CS Min A		C ECA	Dot 4			ET ET	A Dot	Off Do	f Tot Au	DE		TΟ	DIL	C+I	Dło	Ave

					TUTA	L			3-PT	s					KER	UUND	5						
Year	GP-GS	Min	Avg	FG	FGA	Pct	3FG	FGA	Pct	FT	FTA	Pct	Off	Def	Tot	Avg	PF-FO	Α	TO	Blk	Stl	Pts	Avg
2011-12	10-0	50	5.0	5	10	.500	3	8	.375	0	0	.000	1	4	5	0.5	7-0	3	4	0	2	13	1.3
2013-14	15-0	76	5.1	10	35	.286	7	30	.233	2	2	1.000	3	15	18	1.2	5-0	6	1	1	5	29	1.9
TOTAL	25-0	126	5.0	15	45	.333	10	38	.263	2	2	1.000	4	19	23	0.9	12-0	9	5	1	7	42	1.7
-																							

HANNE MESTDAGH

2011-12 GAME-BY-G	GAM	E														
Opponent (Date) at Northern Iowa (11/11) Arizona State (11/13) Tulsa (11/17) Colorado (11/20) at Denver (11/23) at Montana State (11/29) at Northern Colorado (12/2 at Toledo (12/4) North Dakota (12/8) Maryville (12/11) vs Michigan State (12/20) vs Indiana (12/21)	GS	Min DNP DNP DNP DNP DNP DNP DNP DNP DNP DNP	FG-FA	Pct	3FG-FA	Pct	FT-FTA	Pct	OR-DR	TR	PF	A	то	Bik	Sti	Pts
Bowling Green (12/31)		5	0-0	.000	0-0	.000	0-0	.000	0-1	1	1	0	0	0	1	0
at CSU Bakersfield (1/4)		1	0-0	.000	0-0	.000	0-0	.000	0-0	0	0	0	0	0	0	0
at Seattle (1/8)		9	1-1	1.000	0-0	.000	0-0	.000	0-1	1	0	1	1	0	0	2
Air Force (1/11)		12	3-4	.750	2-3	.667	0-0	.000	0-2	2	3	1	2	0	0	8
at TCU (1/14)		1	0-0	.000	0-0	.000	0-0	.000	1-0	1	0	0	1	0	0	0
at Boise State (1/17)		DNP														
Wyoming (1/21)		5	0-1	.000	0-1	.000	0-0	.000	0-0	0	0	0	0	0	0	0
New Mexico (1/25)		4	1-2	.500	1-2	.500	0-0	.000	0-0	0	0	1	0	0	0	3
at San Diego State (1/28)		DNP														
UNLV (2/1)		DNP														
at Air Force (2/4)		DNP														
TCU (2/11)		DNP														
Boise State (2/14)		DNP														
at Wyoming (2/18)		DNP														
at New Mexico (2/22)		6	0-1	.000	0-1	.000	0-0	.000	0-0	0	1	0	0	0	0	0
San Diego State (2/25)		3	0-0	.000	0-0	.000	0-0	.000	0-0	0	0	0	0	0	1	0
at UNLV (2/29)		4	0-1	.000	0-1	.000	0-0	.000	0-0	0	2	0	0	0	0	0
vs Boise State (3/7)		DNP														
Totals	0	50	5-10	.500	3-8	.375	0-0	.000	1-4	5	7	3	4	0	2	13









то Blk Stl Pts

Λ Ω Λ

Λ

2013-2014 (Sophomore)

Played in 22 games for the Rams providing bench relief for the Rams' forwards... Averaged 2.0 rebounds per game... Received academic all-conference honors.

• Posted three steals in just eight minutes against Boise State.

Eckerd College

Leading scorer for the Tritons before being sidelined by an injury midseason...Played in 16 games her freshman year, starting 10... Averaged 9.8 points, 5.3 rebounds, 2.8 assists and 2.0 steals per game... Boasted a team-high .779 percentage from the line for those with over 50 attempts.

High School

Played for the Aabyhoj and Horsholm teams in Denmark... Was awarded second-team all-Danish league with Aabyhoj... Also named to all-domestic team... Played with Danish national team.

Personal

Totals

Born Dec. 21, 1990...Daughter of Carl Erik and Lene Hesseldal... Has a brother, Casper, and a sister, Maria... (

Born Dec. 21, 1990Daughter of Carl Erik and Lene Hesseldal Has a brother, Caspe Communication studies major at Colorado State. 2013-14 GAME-BY-GAME													
2013-14 GAME-BY-0	Game	1											
Opponent (Date)	GS	Min	FG-FA	Pct	3FG-FA	Pct	FT-FTA	Pct	OR-DR	TR	PF		
UCCS (11/08)		DNP											
COLORADO (11/12)		DNP											
DRAKE (11/16)		DNP											
at Illinois State (11/23)		DNP											
at Hawai`i (11/29)		DNP											
vs Minnesota (11/30)		DNP											
vs Chattanooga (12/01)		DNP											
LMU (12/05)		DNP											
at Denver (12/08)		DNP											
S.D. MINES (12/14)		DNP											
WEBER STATE (12/22)		1	0-0	.000	0-0	.000	0-0	.000	1-0	1	1		
at San Diego State (01/02)		3	0-0	.000	0-0	.000	0-0	.000	1-0	1	1		
NEW MEXICO (01/05)		4	1-2	.500	0-0	.000	0-0	.000	0-0	0	1		
SAN JOSE STATE (01/08)		10	0-4	.000	0-0	.000	0-0	.000	2-2	4	1		
at Fresno State (01/11)		DNP											
UTAH STATE (01/15)		3	0-1	.000	0-0	.000	0-1	.000	0-1	1	1		
at Air Force (01/18)		7	1-1	1.000	0-0	.000	0-0	.000	0-0	0	1		
at New Mexico (01/25)		3	0-0	.000	0-0	.000	0-0	.000	0-2	2	0		
NEVADA (01/29)		3	0-0	.000	0-0	.000	0-0	.000	1-0	1	0		
SAN DIEGO STATE (02/01)		21	0-2	.000	0-0	.000	2-2	1.000	2-2	4	2		
at UNLV (02/05)		3	0-0	.000	0-0	.000	0-0	.000	0-0	0	0		
AIR FORCE (02/08)		21	3-5	.600	0-0	.000	4-6	.667	2-8	10	1		
at Utah State (02/12)		10	3-7	.429	0-0	.000	0-0	.000	3-2	5	2		
FRESNO STATE (02/15)		3	0-0	.000	0-0	.000	0-0	.000	0-0	0	0		
at Boise State (02/19)		17	1-2	.500	0-0	.000	2-2	1.000	1-2	3	3		
at Wyoming (02/22)		15	1-2	.500	0-0	.000	0-0	.000	2-2	4	1		
UNLV (02/26)		6	0-1	.000	0-0	.000	0-0	.000 1.000	0-0	0	2		
at San Jose State (03/04)		10 5	1-4	.250 1.000	0-0 0-0	.000. .000.	2-2	.000	2-1	3 1	1		
WYOMING (03/07)		10	1-1 1-2	.500	0-0	.000	0-0 0-0	.000	1-0 1-2	3	1		
vs Utah State (03/11)		7	1-2	.500	0-0	.000	0-0	.000	0-0	0	2		
vs Wyoming (03/14) vs Fresno State (03/15)		12	2-3	.667	0-1	.000	0-0	.000	0-0	2	2		
		8	2-3	.000	0-1	.000	0-0	.000	0-2	2	1		
SOUTHERN UTAH (03/20)		ő	0-0	.000	0-0	.000	0-0	.000	0-0	0	1		

HESSEL	HESSELDAL'S CAREER STATISTICS																						
			TOTAL				3-PTS					REBOUNDS											
Year	GP-GS	Min	Avg	FG	FGA	Pct	3FG	FGA	Pct	FT	FTA	Pct	Off	Def	Tot	Avg	PF-F0	Α	TO	Blk	Stl	Pts	Avg
2013-14	22-0	182	8.3	16	39	.410	0	2	.000	10	13	.769	19	26	45	2.0	25-0	11	12	2	12	42	1.9
TOTAL	22-0	182	8.3	16	39	.410	0	2	.000	10	13	.769	19	26	45	2.0	25-0	11	12	2	12	42	1.9

.000

10-13

.769

19-26

0-2

16-39 .410

Λ



VICTORIA WELLS RS Junior | G/F | 5-10 | Los Angeles, Calif. | Trinity Valley,

2013-14

Redshirted the 2013-14 season.

Trinity Valley CC

Helped lead the Lady Cardinals to a 36-1 season and their second-straight NJCAA title... Defended the Lady Cardinals opponent's best players during the tournament, averaging 6.5 points, 7.2 rebounds, 3.0 assists, 2.0 steals and nearly two blocks per game.

Marshall

Played in all 30 games, starting in 21... Led all freshmen in Conference USA in steals with 1.9 per game, while shooting .397 from the field.

High School (Sierra Canvon)

Played for the Sierra Canyon High School women's basketball program and was noted as Athlete of the Year and Defensive Player of the Year... Garnered first team All-CIF Southern Section honors... Led her team to a CIF Southern Section championship title, as well as a league championship title... Was voted team MVP by her team and also earned league MVP honors... During her junior year, averaged 12 points, four assists, two blocks, seven rebounds, and five steals per game... Named War of the Floor MVP after finishing with 12 points, 10 rebounds, five assists, and four steals during the California All-Star game... Selected to her school's dean's list during her high school career and was selected as student-athlete of the year.

Personal

TOTAL

30-21 526

17.5 46

116 .397 0 1

Born February 21, 1993... Has two siblings, Justin and Tiffany... Majoring in human development and family studies at Colorado State.

2011-12 GAME-B	Y-GAN	1E (MAF	RSHALL	.)												
Opponent (Date)	GS	Min	FG-FA	Pct	3FG-FA	Pct	FT-FTA	Pct	OR-DR	TR	PF	Α	то	Blk	Sti	Pts
Kent State (11/11)	*	14	1-3	.333	0-0	.000	0-0	.000	1-0	1	0	2	3	0	7	2
Miami (OH) (11/16)	*	13	3-4	.750	0-0	.000	0-0	.000	0-1	1	4	1	0	0	1	6
at Ohio (11/19)	*	21	3-8	.375	0-0	.000	2-2	1.000	1-0	1	3	2	6	0	1	8
at MSU (11/23)	*	17	6-8	.750	0-0	.000	0-0	.000	1-3	4	2	1	1	0	1	12
UNO (11/27)	*	24	1-6	.167	0-0	.000	0-0	.000	1-2	3	1	2	3	0	3	2
vs Chicago St. (12/02)	*	13	1-7	.143	0-0	.000	0-0	.000	1-1	2	2	0	2	0	3	2
at Evansville (12/03)	*	28	4-9	.444	0-0	.000	2-4	.500	0-1	1	2	0	2	0	3	10
Cincinnati (12/10)	*	22	1-4	.250	0-0	.000	1-2	.500	1-2	3	1	1	3	0	4	3
Longwood (12/15)	*	24	4-6	.667	0-0	.000	1-5	.200	0-2	2	3	1	1	0	2	9
at Furman (12/22)	*	18	1-4	.250	0-0	.000	0-2	.000	3-4	7	3	0	1	1	1	2
at Tenn. Tech (12/28)	*	23	1-4	.250	0-0	.000	1-2	.500	0-6	6	2	1	1	0	1	3
at Ball State (12/31)	*	21	5-7	.714	0-0	.000	1-2	.500	0-2	2	4	0	2	0	2	11
at Houston* (01/05)	*	24	2-4	.500	0-0	.000	0-2	.000	0-2	2	3	0	3	1	3	4
Tulsa* (01/08)	*	25	0-2	.000	0-0	.000	0-0	.000	3-1	4	1	1	1	0	3	0
So. Miss* (01/11)	*	18	3-5	.600	0-0	.000	2-4	.500	3-2	5	1	1	1	0	4	8
SMU* (01/15)	*	30	1-6	.167	0-0	.000	2-4	.500	3-0	3	1	2	2	1	4	4
vs. WVU (01/17)	*	14	0-4	.000	0-1	.000	2-2	1.000	1-3	4	2	1	1	0	2	2
UCF* (01/22)		11	0-1	.000	0-0	.000	0-0	.000	1-1	2	3	0	1	1	0	0
at Memphis* (01/26)		13	1-2	.500	0-0	.000	0-1	.000	1-3	4	2	1	2	0	2	2
at Tulane* (01/29)		13	1-4	.250	0-0	.000	3-4	.750	0-4	4	2	1	0	0	1	5
Rice* (02/02)		9	0-1	.000	0-0	.000	0-2	.000	0-0	0	1	0	0	0	3	0
UAB* (02/05)		10	1-3	.333	0-0	.000	0-0	.000	0-0	0	2	0	2	0	0	2
at UTEP* (02/09)		14	0-1	.000	0-0	.000	0-3	.000	0-2	2	0	0	2	0	1	0
at ECU* (02/12)		10	2-2	1.000	0-0	.000	1-2	.500	0-0	0	4	0	0	0	0	5
Memphis* (02/16)	*	24	3-4	.750	0-0	.000	1-3	.333	0-4	4	2	1	0	0	4	7
at UAB* (02/19)	*	20	0-2	.000	0-0	.000	0-0	.000	1-1	2	2	1	1	0	1	0
at So. Miss* (02/23)	*	22	0-2	.000	0-0	.000	0-0	.000	2-0	2	3	0	0	0	0	0
ECU* (02/26)	*	20	1-3	.333	0-0	.000	0-0	.000	2-3	5	2	2	2	0	0	2
at UCF* (03/01)		4	0-0	.000	0-0	.000	0-0	.000	0-0	0	1	0	0	0	0	0
vs SMU (03/07)		7	0-0	.000	0-0	.000	0-0	.000	0-1	1	0	0	0	0	0	0
Totals	21	526	46-116	.397	0-1	.000	19-46	.413	26-51	77	59	22	43	4	57	111
WELLS' CAREER	STATI	STICS														
		TOT/	NL.	3-	PTS			RE	BOUNDS							
Year GP-GS Min 2011-12 (M) 30-21 526	Avg 17.5	FG FGA 46 116	Pct	3FG FG 0 1		FT FT 19 46		0ff De 26 51	f Tot Av		• FO A •0 22	TO 43	Blk 4	Sti 57	Pts 111	Avg 3.7

.000 19 46

59-0 22 43 4 57 111

.413 26 51 77

ELIN GUSTAVSSON





2013-2014

Started in all 33 games for the Rams... Finished the year ranked 11th in Mountain West statistics in field-goal percentage (.449)... Posted two double-figure rebound games and two 20-point scoring efforts, while registering 15 contests in double figures... Named academic all-conference.

- Scored career-high 26 points at UNLV, the highest tally for any Ram in 2013-14.
- Corralled a career-high 11 rebounds vs. San José State, tallying her first career double-double.

High School

Member of the Sallen club team in Sweden... In her first season, led the team in field-goal percentage at .478... Averaged 6.3 points and 4.0 rebounds per game... Prior to Sallen, played for the Brahe Baskets in Sweden in 2010-11... In 11 games, led team with 13.9 points and 8.1 rebounds per game.

Personal

Full name is Elin Gustavsson... Born on Jan. 18, 1993 in Hoja, Sweden... Parents are Jonas Petersson and Irene Gustavsson...Has two younger siblings, Nellie (18) and Lucas (13)... Communication studies major.

2013-14 GAME-BY-0	GAM	E														
Opponent (Date)	GS	Min	FG-FA	Pct	3FG-FA	Pct	FT-FTA	Pct	OR-DR	TR	PF	Α	TO	Blk	Stl	Pts
UCCS (11/08)	*	21	4-7	.571	0-2	.000	2-2	1.000	5-0	5	3	1	4	0	3	10
COLORADO (11/12)	*	36	7-15	.467	1-5	.200	6-9	.667	3-2	5	2	1	1	1	1	21
DRAKE (11/16)	*	29	5-8	.625	0-2	.000	0-0	.000	2-4	6	4	3	6	0	0	10
at Illinois State (11/23)	*	32	2-6	.333	1-3	.333	4-5	.800	0-2	2	3	0	1	0	0	9
at Hawai`i (11/29)	*	25	7-14	.500	2-6	.333	1-2	.500	2-3	5	4	1	2	0	1	17
vs Minnesota (11/30)	*	25	2-8	.250	1-4	.250	0-0	.000	1-3	4	1	1	2	1	0	5
vs Chattanooga (12/01)	*	30	5-8	.625	1-1	1.000	1-1	1.000	1-8	9	3	0	2	0	1	12
LMU (12/05)	*	24	4-9	.444	0-1	.000	0-1	.000	1-3	4	4	3	3	0	0	8
at Denver (12/08)	*	15	4-10	.400	0-4	.000	1-2	.500	1-4	5	4	0	2	0	0	9
S.D. MINES (12/14)	*	26	3-9	.333	0-4	.000	2-2	1.000	2-3	5	2	0	0	0	3	8
WEBER STATE (12/22)	*	11	1-4	.250	1-3	.333	0-0	.000	0-1	1	2	0	4	0	0	3
at San Diego State (01/02)	*	20	2-6	.333	1-2	.500	0-2	.000	1-5	6	1	2	2	0	3	5
NEW MEXICO (01/05)	*	23	5-10	.500	0-2	.000	2-2	1.000	3-2	5	1	0	0	0	1	12
SAN JOSE STATE (01/08)	*	16	8-12	.667	1-2	.500	0-2	.000	6-5	11	2	2	0	1	0	17
at Fresno State (01/11)	*	33	3-9	.333	0-2	.000	0-0	.000	3-6	9	2	0	1	0	3	6
UTAH STATE (01/15)	*	28	7-10	.700	1-3	.333	1-3	.333	2-5	7	3	1	4	0	0	16
at Air Force (01/18)	*	25	4-9	.444	0-3	.000	0-0	.000	2-6	8	2	0	2	0	1	8
at New Mexico (01/25)	*	13	0-4	.000	0-1	.000	0-0	.000	0-1	1	2	0	2	0	0	0
NEVADA (01/29)	*	21	5-5	1.000	0-0	.000	1-2	.500	2-4	6	4	1	1	1	0	11
SAN DIEGO STATE (02/01)	*	20	4-8	.500	1-2	.500	0-0	.000	2-3	5	1	0	2	0	1	9
at UNLV (02/05)	*	31	12-21	.571	1-4	.250	1-4	.250	1-3	4	1	0	3	1	3	26
AIR FORCE (02/08)	*	17	5-9	.556	1-3	.333	0-0	.000	0-3	3	1	0	0	0	1	11
at Utah State (02/12)	*	22	3-7	.429	0-2	.000	1-1	1.000	2-6	8	1	2	1	0	1	7
FRESNO STATE (02/15)	*	16	0-6	.000	0-3	.000	0-0	.000	2-2	4	1	0	0	0	0	0
at Boise State (02/19)	*	22	4-13	.308	0-1	.000	2-2	1.000	5-3	8	1	0	0	0	3	10
at Wyoming (02/22)	*	30	7-12	.583	2-3	.667	0-0	.000	1-5	6	1	0	0	1	0	16
UNLV (02/26)	*	24	2-6	.333	0-0	.000	4-6	.667	2-5	7	1	0	0	1	1	8
at San Jose State (03/04)	*	22	2-11	.182	0-2	.000	1-2	.500	4-6	10	1	0	2	1	0	5
WYOMING (03/07)	*	25	3-5	.600	0-2	.000	0-0	.000	0-2	2	3	0	0	0	0	6
vs Utah State (03/11)	*	24	2-7	.286	0-1	.000	4-5	.800	1-3	4	2	0	0	1	1	8
vs Wyoming (03/14)	*	40	6-12	.500	1-3	.333	5-9	.556	3-5	8	5	1	0	0	0	18
vs Fresno State (03/15)	*	29	3-11	.273	0-4	.000	4-6	.667	3-3	6	0	1	0	0	2	10
SOUTHERN UTAH (03/20)	*	18	1-3	.333	1-1	1.000	0-0	.000	0-2	2	1	3	2	2	1	3
Totals	33	793	132-29	4 .449	17-81	.210	43-70	.614	63-118	181	69	23	49	11	31	324
GUSTAVSSON'S CAR	REEF	R STATI	STICS													
		TOT/		2	-PTS			RF	BOUNDS							
Year GP-GS Min A	vq	FG FGA	Pct		GA Pct	FT FT	A Pct		f Tot Av	a PF-I	FO A	TO	Blk	Stl	Pts	Avg
		132 294		17 8		43 70			8 181 5.3			49	11	31	324	9.8
		132 294	.449	17 8		43 70			8 181 5.5			49	11	31	324	9.8



2013-2014 (Freshman)

Completed her rookie campaign ranked in five statistical categories in the Mountain West, including fourth in defensive rebounds (173), seventh in assist-to-turnover ratio (1.6), ninth in rebounds (219) and assists (112) and 12th in field-goal percentage (.449)... Scored double figures in 17 games and pulled down double-digit rebounds in six... Received academic all-conference honors.

- Played in and started all 33 games.
- Was the first player in CSU history to record a triple-double game vs. San José State (11 points, 14 rebounds, 10 assists).
- Recorded team-high five double-doubles.
- Corralled career-high 15 rebounds vs. Fresno State.

High School

Played for Northland Basketball from 2011-2013... In 2013 she played in 29 games, shooting 45.3 percent from the field, 7.3 points, 4.3 rebounds, 2.4 assists and 2.3 steals per game... Awarded "most athletic" in 2012 in her final year with Basketball Gymnasium... Was on three all-star teams: Swedish Championships in 2008 (awarded MVP) and 2012, and the Scania Cup in 2010... She was named team captain and her squad took first place all three years... Was also team captain in the summer European Championships in 2011 and 2012... In three years at the tournament, her team's finished in the top ten, including a fourth-place finish in 2011... Participated in Italy's 3-on-3 World Championship Tournament in 2011, taking sixth place.

Personal

Full name is Ellen Nystrom... Born on Sept. 15, 1993 in Lulea, Sweden... Parents are Leif and Lena Nystrom... Has two older siblings, a brother, Gustav, who played basketball for Hope College, and sister... Undeclared major at Colorado State.

2013-14 GAME-BY-0	Sami	=														
Opponent (Date)	GS	Min	FG-FA	Pct	3FG-FA	Pct	FT-FTA	Pct	OR-DR	TR	PF	Α	то	Blk	Stl	Pts
UCCS (11/08)	*	36	8-16	.500	1-5	.200	3-6	.500	3-7	10	4	3	1	0	2	20
COLORADO (11/12)	*	34	2-7	.286	0-0	.000	0-0	.000	1-8	9	2	3	3	0	1	4
DRAKE (11/16)	*	28	3-8	.375	0-0	.000	2-2	1.000	2-5	7	2	3	4	0	2	8
at Illinois State (11/23)	*	28	2-8	.250	0-3	.000	0-0	.000	0-1	1	2	1	3	0	1	4
at Hawai`i (11/29)	*	29	0-5	.000	0-1	.000	0-2	.000	1-5	6	2	1	5	0	0	0
vs Minnesota (11/30)	*	13	1-2	.500	0-0	.000	0-0	.000	0-1	1	2	1	0	0	0	2
vs Chattanooga (12/01)	*	26	4-11	.364	1-2	.500	2-2	1.000	3-3	6	3	1	4	0	0	11
LMU (12/05)	*	35	6-12	.500	1-2	.500	1-2	.500	1-3	4	2	4	1	0	2	14
at Denver (12/08)	*	26	2-6	.333	0-0	.000	6-10	.600	0-7	7	4	4	1	0	0	10
S.D. MINES (12/14)	*	15	2-5	.400	0-0	.000	0-0	.000	0-1	1	1	2	0	0	2	4
WEBER STATE (12/22)	*	18	2-6	.333	0-1	.000	2-2	1.000	1-2	3	4	1	0	0	2	6
at San Diego State (01/02)	*	28	2-6	.333	0-1	.000	1-1	1.000	2-2	4	3	4	1	0	1	5
NEW MEXICO (01/05)	*	24	5-8	.625	1-2	.500	0-1	.000	2-5	7	3	2	1	0	1	11
SAN JOSE STATE (01/08)	*	27	4-7	.571	0-1	.000	3-4	.750	4-10	14	1	10	3	3	0	11
at Fresno State (01/11)	*	35	6-13	.462	0-0	.000	5-6	.833	0-6	6	4	1	3	0	1	17
UTAH STATE (01/15)	*	31	6-11	.545	0-1	.000	4-5	.800	3-8	11	2	5	3	0	0	16
at Air Force (01/18)	*	26	3-7	.429	1-2	.500	1-1	1.000	0-7	7	1	4	3	0	0	8
at New Mexico (01/25)	*	30	2-6	.333	0-1	.000	1-4	.250	1-4	5	2	1	3	1	0	5
NEVADA (01/29)	*	33	2-9	.222	0-1	.000	7-10	.700	1-9	10	2	7	2	1	1	11
SAN DIEGO STATE (02/01)		22	3-5	.600	0-0	.000	4-4	1.000	1-2	3	1	3	1	1	0	10
at UNLV (02/05)	*	29	2-5	.400	0-1	.000	3-4	.750	1-6	7	3	7	2	0	4	7
AIR FORCE (02/08)	*	21	3-3	1.000	0-0	.000	0-0	.000	1-7	8	2	5	2	1	3	6
at Utah State (02/12)	*	31	5-5	1.000	0-0	.000	5-8	.625	2-4	6	2	7	2	1	2	15
FRESNO STATE (02/15)	*	35	4-8	.500	0-0	.000	5-8	.625	1-8	9	2	5	2	0	1	13
at Boise State (02/19)	*	34	4-11	.364	1-2	.500	0-0	.000	1-6	7	0	2	3	0	3	9
at Wyoming (02/22)	*	26	5-9	.556	0-1	.000	2-5	.400	2-6	8	1	1	1	1	1	12
UNLV (02/26)	*	33	7-10	.700	0-0	.000	2-2	1.000	0-3	3	4	8	3	0	2	16
at San Jose State (03/04)	*	32	3-13	.231	0-2	.000	0-0	.000	1-5	6	0	5	1	0	2	6
WYOMING (03/07)	*	34	9-12	.750	1-1	1.000	1-1	1.000	2-4	6	4	4	6	1	4	20
vs Utah State (03/11)	*	35	3-9	.333	0-1	.000	4-6	.667	2-4	6	0	4	4	0	0	10
vs Wyoming (03/14)	*	39	6-15	.400	0-1	.000	4-5	.800	1-9	10	5	1	1	1	2	16
vs Fresno State (03/15)	*	39	3-9	.333	0-1	.000	0-0	.000	4-11	15	4	1	0	2	2	6
SOUTHERN UTAH (03/20)	*	27	3-5	.600	0-0	.000	0-2	.000	2-4	6	5	1	3	0	1	6
Totals	33	959	122-272	2 .449	7-33	.212	68-103	.660	46-173	219	79	112	72	13	43	319
NYSTROM'S CAREE	R ST	ATIST	ICS													
		тот		2	пте			DE	DUINDO							

				TOTA	L		3-PT	S					REBOUND	S							
Year	GP-GS Mi	in Avg	FG	FGA	Pct	3FG	FGA	Pct	FT	FTA	Pct	Off	Def Tot	Avg	PF-F0	Α	TO	Blk	Stl	Pts	Avg
2013-14	33-33 95	9 29.1	122	272	.449	7	33	.212	68	103	.660	46	173 219	6.6	79-2	112	72	13	43	319	9.7
TOTAL	33-33 95	9 29.1	122	272	.449	7	33	.212	68	103	.660	46	173 219	6.6	79-2	112	72	13	43	319	9.7





CU STINE AUSTGULEN RS Freshman | G | 5-11 | Bergen, Norway | Langhaugen Videregaende

2013-2014 (Freshman)

Granted redshirt year from the NCAA... Played in two games for the Rams, posting a .333 field-goal percentage.

High School

Led the U16 Norwegian National team to the championships in 2008, 2009 and 2010... Led the U18 national team to championships in 2009, 2010, 2011 and 2012, and the U20 national team to championships in 2010 and 2011.... Was named MVP with the U16 team in 2009 and 2010, and with the U18 team in 2009 and 2011... Earned a spot on the national championship all-star team in each of her years with the three national teams... Member of the Ulriken basketball team in the Norwegian Kvinneliga league... Was voted Newcomer of the Year in 2010... Voted Talent of the Year in 2012... Led team to a national championship in last season... Earned MVP in the Kvinneliga championship game in 2012... Earned a spot on the all-star team... Led the team shooting 56.6 percent from the field... Averaged 24.3 points, 5.5 rebounds and 2.4 steals per game.

Personal

Full name is Stine Austgulen... Born Jan. 20, 1994, in Bergen, Norway... Parents are Hans-Petter and Siri Austgulen... Has two older sisters, Tonje and Maren, who attends the University of Idaho and plays on women's basketball team... Nutrition and food science major at Colorado State.

2013-14	4 gan	ЛЕ-ВҮ-	GAI	ИE																	
Opponent UCCS (11, COLORAD	, (80/	2)	G	[Min DNP DNP	FG-FA	Pct	3	FG-FA	Pct	FT-FT	A F	Pct	OR-DR	TR	PF	A	TO	Bik	Sti	Pts
DRAKE (1		4 (00)			DNP																
at Illinois : at Hawai`i					ONP ONP																
vs Minnes				I	3	1-1	1.00	n	1-1	1.000	0-0	0	000	1-0	1	0	0	0	0	1	3
vs Chattar				[DNP		1.00	0		1.000	00		.00	10		0	Ŭ	0	0		Ū
LMU (12/0		_, ,			DNP																
at Denver	(12/08)			[DNP																
S.D. MINE					4	0-2	.000)	0-2	.000	0-0	.0	000	0-0	0	0	1	0	0	0	0
WEBER S					DNP																
at San Die)		DNP																
NEW MEX					DNP																
SAN JOSE at Fresno					ONP ONP																
UTAH STA					DNP																
at Air Ford					DNP																
at New Me					DNP																
NEVADA (01/29)	,		[DNP																
SAN DIEG		E (02/01)		DNP																
at UNLV ((DNP																
AIR FORC					DNP																
at Utah St					DNP																
FRESNO S at Boise S	,				ONP ONP																
at Wyomir					DNP																
UNLV (02/					DNP																
at San Jos		(03/04)			DNP																
WYOMING				[ONP																
vs Utah St					DNP																
vs Wyomi					DNP																
vs Fresno					DNP																
SOUTHER	IN UTAH	(03/20			DNP	1 2	221		4.2	222			00	1.0	4	0	4	•	0		2
Totals			0		7	1-3	.333)	1-3	.333	0-0	.เ	000	1-0	1	0	1	0	0	1	3
AUSTGI	JLEN'	S CAF	REEF	RST	ATIS	TICS															
					TOTA	L		3-PT	s				REI	BOUNDS							
Year	GP-GS		Avg	FG	FGA	Pct	3FG			FT F				Tot Av		F-FO #					Avg
2013-14	2-0		3.5	1	3	.333	1	3	.333	0 0	.00		0	1 0.				0	1	3	1.5
TOTAL	2-0	7	3.5	1	3	.333	1	3	.333	0 0	.00	0 1	0	1 0.	5 0-	0 1	0	0	1	3	1.5
20	20-	1/-15 0	ດເ ດີ	חאב		E WOME			TRALL												





ALANA ARIAS

Junior | F | 6-4 | Porto Alegre, Brazil | Palm Beach State

Palm Beach State

Started 22 of 29 games her sophomore season, averaging 11.9 points, 4.9 rebounds and 0.9 blocks per game, shooting 59.0 percent from the field in conference play... Scored season-high 27 points in win over Broward... Awarded all-state honors after her freshman campaign in which she started in 25 of 28 games played, averaging 12.7 points and 6.5 rebounds per game.

Brazilian National Team

Played for the Brazilian national team in the World Championships Under-19 division... Against powerhouse China, Arias recorded 10 points, three rebounds, and shot 4-of-4 from the field, and 2-of-2 from the line... Against the Canadian team she recorded eight points, an impressive 11 rebounds and two assists.

High School

Attended Liberty Chirstian Academy in Lynchburg, Va.... Averaged 13.7 points, 2.8 assists, 10.9 rebounds, and 2.3 blocks... Recorded 16 double-doubles in her high school career... Tallied 32 points, 11 rebounds and five blocks in LCA's state quarterfinal win over Norfolk.

Personal

Alana Schossler Arias was born on October 30, 1994 in Porto Alegre, Brazil to Alexandre and Lena Arias...Has one brother, Alexandre Jr., and one sister, Alessa... Is a Business major at Colorado State.



Hutchinson

Named a third-team NJCAA DI All-American after becoming the Dragon's all-time and single-season scoring leader... Totaled 1,098 career points, 404 rebounds, 170 assists, 119 steals and 41 blocks in just two years at HCC, while shooting .520 from the field, converting 132 three-point field goals... Led Dragons to a 71-3 overall record, which included two NJCAA Tournament trips where HCC finished third and second... Career average of 17.4 points per game... Named to NJCAA Tournament All-Tournament team... Two-time all-Jayhawk West recipient, a two-time Jayhawk Conference Player of the Week and she also earned the NJCAA National Player of the Week.

High School (Central Christian)

Named Kansas 1A Player of the Year in after leading the state in scoring 2012... Earned second-team all-state in 2012 and third-team in 2011... Awarded first-team Class 1A in 2011 and 2012, while earning honorable mention in 2009 and 2010... Four-time first-team all-league recipient... Named all-Reno County in 2010, 2011 and 2012... Received Hutchinson Player of the Year award in 2012... Led the Cougars to Heart of the Plains League Championships and Sub-State Championships in 2011 and 2012, earning second at the state championships during both seasons... Three-sport athlete lettering in volleyball (four) and track (two), in addition to basketball (four)... Team captain in basketball in 2011 and 2012.

Personal

Full name is Jamie Lynn Patrick... Born on March 22, 1994 to Erin and Sheryl Patrick... Has two brothers, Kevin and Kyle, and two sisters Megan and Laura... Both sisters played college basketball at Sterling College (Megan) and Emporia State (Laura)... Business administration major at Colorado State.

2014-15 NEWCOMERS



2014-15

Will redshirt the 2014-15 campaign due to NCAA transfer rules.

Nebraska

Came off the bench in 21 games... NU won the Big Ten tournament and advanced to the round of 32 in the NCAA Tournament this season, falling just short of the Sweet 16... The Huskers were ranked as high as 10th in the national polls this year, finishing the season ranked No. 17 in the USA Today Coaches Poll... Held a 4.0 GPA her first semester with the Huskers.

High School

Played for her father, head coach Tom Tvrdy... ESPN HoopGurlz ranked her as the No. 28 point guard in the nation coming out of high school in 2012... Named second-team Super-State by the Lincoln Journal Star in 2012 and 2013... Was named to the all-state team all four years of her high school career, earning first-team Class B All-State in 2012 and 2013, second-team in 2011 and honorable mention in 2010... Was the Class B All-State Honorary Captain in 2012, and was a three-time Class B Nebraska state champion (2010, 2011 and 2012)... Earned four straight conference championships while with the Bluejays... Held the school record for most points scored in a game at 36... Also ran cross country and track... Set the school record in the 800-meter run at 2 minutes, 17 seconds.

Personal

Full name is Hannah Rose Tvrdy... Born to Tom and Shelly Tvrdy on Sept. 26, 1994, in Gothenburg, Neb.... Has two brothers, Titus and Carson... Mother played basketball at Nebraska, father played at Kearney State and brother, Titus, played basketball and golf at Doane... Health and exercise science major at Colorado State.

2013-14 GAME-BY-G	AM	E (NEE	RASKA]												
Opponent (Date)	GS	Min	FG-FA	Pct	3FG-FA	Pct	FT-FTA	Pct	OR-DR	TR	PF	Α	то	Blk	Stl	Pts
UCLA (11/08)		16	0-2	.000	0-2	.000	0-0	.000	0-0	0	2	2	1	0	1	0
ALABAMA (11/11)		18	1-4	.250	0-2	.000	2-5	.400	0-0	0	0	0	2	0	0	4
at Utah (11/15)		18	0-4	.000	0-2	.000	0-0	.000	1-1	2	0	2	0	0	0	0
ARK. PINE-BLUFF (11/21)		24	2-6	.333	2-5	.400	0-0	.000	3-0	3	1	3	2	0	0	6
SOUTHERN (11/24)		16	1-2	.500	0-0	.000	3-4	.750	0-1	1	2	0	0	0	1	5
UMASS-LOWELL (11/27)		22	0-5	.000	0-3	.000	1-2	.500	0-0	0	1	0	1	0	1	1
WASHINGTON STATE (11/30))	4	0-1	.000	0-1	.000	0-0	.000	0-0	0	0	0	2	0	0	0
at #18 North Carolina (12/04)		1	0-0	.000	0-0	.000	0-0	.000	0-0	0	0	0	0	0	0	0
UTAH STATE (12/08)		2	0-2	.000	0-1	.000	1-2	.500	0-0	0	0	0	0	0	1	1
CREIGHTON (12/14)		2	0-0	.000	0-0	.000	0-0	.000	0-1	1	0	0	0	0	0	0
SOUTH DAKOTA (12/21)		11	1-6	.167	0-4	.000	2-4	.500	0-0	0	0	2	3	0	0	4
ORAL ROBERTS (12/29)		17	0-4	.000	0-0	.000	1-2	.500	0-0	0	1	0	3	0	2	1
NORTHWESTERN (01/02)		DNP														
at Michigan State (01/09)		2	0-1	.000	0-0	.000	0-0	.000	0-0	0	0	0	0	0	0	0
at Illinois (01/12)		1	0-0	.000	0-0	.000	0-0	.000	0-0	0	0	0	0	0	0	0
MINNESOTA (01/16)		DNP														
PURDUE (01/19)		DNP														
at Northwestern (01/26)		DNP														
MICHIGAN (01/29)		4	1-3	.333	0-1	.000	0-0	.000	0-0	0	0	1	0	0	0	2
at Iowa (02/01)		DNP														
at Wisconsin (02/05)		DNP														
#22 MICHIGAN ST. (02/08)		3	0-0	.000	0-0	.000	0-0	.000	0-0	0	0	0	0	0	0	0
at Michigan (02/13)		DNP														
INDIANĂ (02/16)		0	0-0	.000	0-0	.000	0-0	.000	0-0	0	0	0	0	0	0	0
at Ohio State (02/20)		DNP														
#8 PENN STATE (02/24)		3	1-1	1.00	1-1	1.00	0-0	.000	0-0	0	0	0	1	0	0	3
ILLINOIS (02/27)		DNP														
at Purdue (02/24)		DNP														
vs. Minnesota (03/07)		1	0-0	.000	0-0	.000	0-0	.000	0-0	0	0	0	0	0	0	0
vs. #19 Michigan St. (03/08)		3	1-1	1.00	0-0	.000	1-1	1.00	0-0	0	1	0	0	0	0	3
vs. Iowa (03/09)		DNP														
vs. Fresno State (03/22)		1	0-0	.000	0-0	.000	2-2	1.00	0-0	0	0	0	0	0	0	2
vs. BYU (03/24)		DNP														
Totals	0	169	8-42	.190	3-22	.136	13-22	.591	4-3	7	8	10	15	0	6	32
TVRDY'S CAREER STA	TIST	ics														

					TOTA	L			3-PT	S					REB	DUNDS							
Year	GP-GS	Min	Avg	FG	FGA	Pct	3FG	FGA	Pct	FT	FTA	Pct	Off	Def	Tot	Avg	PF-FO	Α	TO	Blk	Stl	Pts	Avg
2013-14 (1	NU)21-0	169	8.1	8	42	.190	3	22	.136	13	22	.591	4	3	7	0.3	8-0	10	15	0	6	32	1.5
TOTAL	21-0	169	8.1	8	42	.190	3	22	.136	13	22	.591	4	3	7	0.3	8-0	10	15	0	6	32	1.5





Fresno City

Led the Rams to a 59-8 record and two conference championships over two seasons... Set the school's all-time scoring and rebounding record with 1,221 points and 733 boards, respectively... Was named Female Player of the Year, NorCal Player of the Year, CVC Most Valuable Player, All-Central Valley Conference and she was named to the 2014 CCCWBCA All-Tournament Team... Averaged 24.4 points and 13.3 rebounds per game, compiling 25 double-doubles in 33 games in 2013-14.

New Mexico State

Played in just two games for the Aggies before acquiring a season-ending knee injury during the 2011-12 campaign.

High School (Edison)

Four-year letterwinner at Edison High School... Led the Tigers to four consecutive conference championships... Was first-team all-league and second-team all city in 2011... Awarded team MVP in 2010 and 2011... Named to honor roll list during her freshman year and merit list her sophomore year for academic achievement.

Personal

Born June 3, 1993, to Renee Wilson and Anthony Wharry in Fresno, Calif.... Has two older brothers, Anthony and Deshawn, and one younger sister, Zaria... Sociology major at Colorado State.

WHARRY	''S CAF	REER	STAT	ISTIC	CS																		
Year 2011-12 (NMS) TOTAL	GP-GS 2-0 2-0	23	11.5	3	TOTA FGA 4 4	Pct .750	0	3-PT FGA 0 0	-	0	FTA 2 2	Pct .000 .000	2		3		PF-F0 3-0 3-0	0		0	2	Pts 6 6	Avg 3.0 3.0
	(AL AN												di la			
	9		4								the states												
1	>		1			4	С С		Fres	4 hma	n G	0	R 11	Nori	man	, Okla	a. No	irma	n				

High School (Norman)

Was Norman High School's leading scorer for three consecutive years... Her senior season she averaged 20.3 points per game, while shooting 33 percent from three-point range and 81 percent from the line, and averaged 4.6 rebounds per contest... In her three-year career with the Tigers, she scored 1,231 points... Was named captain her senior season and was awarded the Mid-State Conference Offensive Player of the Year... Earned all-state honors from the Oklahoma Coaches Association and the Oklahoma Girls Basketball Coaches Association... Awarded academic all-state... A Vype magazine Miss Basketball Oklahoma semi-finalist... Mid-State Conference Newcomer of the Year award during her sophomore season... First-team all-conference accolades in 2011-12, 2012-13 and 2013-14... Also earned varsity letters in cross country and track for two seasons... Valedictorian graduate.

Personal

Full name is Taylor N. Ely... Native of Norman, Okla.... Born on May 12, 2014, to K.C. and Shiela Ely... Has one brother Matthew... Health and exercise major at Colorado State.





MYANNE HAMM Freshman | G/F | 5-11 | Fort Collins, Colo. | Poudre

High School (Poudre)

Named captain of her Poudre High School team both her junior and senior seasons... Named to the CHSAA/MaxPreps All-State First Team in 2013-14... In 70 career games she averaged 14.1 points, 5.6 rebounds and 2.9 steals per game... Was a four-time MaxPreps Player of the Game during her senior season... Holds the field-goal percentage record at Poudre High School, shooting 55 percent her sophomore campaign... Lead her team to the Final Four of the 5A state tournament, falling to eventual champion Regis in 2013-14... Led her team to a 13-3 record and earned Co- Champions of the Front Range League in 2012-13... Named second-team all-state during her junior year, first-team all-conference during both her sophomore and junior years, earned all-conference second-team honors in her freshman year... Was named to the Dean's List all four years and was honored academic all-state as a freshman... Played club basketball for the Colorado Chill.

Personal

Full name is Myanne Hamm... Born to Stephon and Bobbi Hamm on April 14, 1996, in Santa Rosa, Calif.... Step father, Mike Manzo, played soccer at Cortland State and Sonoma State... Biological father played basketball at Sonoma State... Has one brother, Michael, and two sisters, Melody and Madison... Nutrition and food science major at Colorado State.



 VERONIKA MIRKOVIC

 Freshman | F | 6-1 | Nassjo, Sweden | Sandagymnasiet

Sanda Wildcats

Led her team in both points and rebounds for the past two seasons... During the 2013-14 campaign, averaged 15.7 points, 8.8 boards and a team-high 2.9 assists per game... Converted an impressive .515 field-goal percentage, scoring 87 percent of her shots in the paint... Tallied 15 double-doubles, scoring double figures on 33 occasions... Also played one season with Sanda Basket in 2011-12, averaging 8.8 points and 4.6 rebounds per contest.

Swedish National Team

She also played on the Under-20 and Under-16 Swedish national teams... She posted 4.6 points and 6.0 rebounds in five games.

High School (Sandagymnasiet)

Named MVP of the 2014 Scania Cup All-Star team (SM-1)... Member of the 2011 conference-championship team... Played against current teammate Elin Gustavsson.

Personal

Full name is Veronika Mirkovic... Daughter of Sanja and Stipo Mirkovic... Has two sisters, Anna-Maria and Viktoria... Major is undeclared at Colorado State.

MOUNTAIN WEST MEN'S & WOMEN'S CHAMPIONSHIPS

CHAMPIONSHIPS

VEGA

AS

MARCH 9-14, 2015







TheMW.com/2015 You Tube

FOR TICKETS, PLEASE

Az 🛞 🚳 🐎 🤓 🖗 😓 🞘 🐯 🖧 🖏



2014-15 Outlook





REMAINING AT THE TOP

Predicted to finish first in the Mountain West preseason poll, the 2014-15 Colorado State women's basketball team will look to defend its 2014 regular-season championship with a schedule that features 16 regular-season home games highlighted by a key matchups against 2014 Mountain West tournament champion Fresno State, and runner-up in the conference preseason poll, Boise State.

NON-CONFERENCE SCHEDULE

CSU opens the regular-season at Moby Arena vs. **Hawai'i** on Nov. 14. The Rams were the only team to defeat UH last year on its home court in the Waikiki Beach Marriott Rainbow Wahine Showdown. Following the opener, Colorado State will complete its three-game homestand with Colorado Mines (Nov. 18) and Illinois State (Nov. 23).

The team won't travel far for its lone tournament of the non-conference slate. The Rams will take part in the Omni Hotels Classic at the Coors Events Center in Boulder after the Thanksgiving holiday. CSU's firstround challenger is a former Mountain West foe in **TCU** on Nov. 28. It will be the Rams' first encounter with the Horned Frogs since they left the conference for the Big 12 in 2012.

The squad will then play either **Missouri State** or host school **Colorado** on Nov. 29. CU defeated TCU in the first round of the WNIT last season. The Buffaloes then advanced to the round of 16 before falling to tournament runner-up UTEP. Last year the Rams nearly pulled an upset over the then No. 17 Buffaloes, losing by just four points, 63-59, early in the year.

The Rams will have only two flights before Mountain West action begins, and they will both be in the same week. The team travels to **Drake** on Dec. 3, followed by another former conference opponent, **BYU**, on Dec. 6. Due to both schools potentially hosting first round matches in the NCAA volleyball tournament that weekend, the Rams and Cougars will play in Salt Lake City, Utah, at Energy Solutions Arena, home to the NBA's Utah Jazz.

BYU is one of two schools the Rams will face that earned a spot in the NCAA tournament last season. The Cougars made it to the Sweet 16 before losing to eventual champion Connecticut, 70-51. The Rams will be looking to end a long winless streak against BYU. The last time CSU earned a win over the Cougars was in 2004.

Following its four-game road stretch, CSU will be home for the remainder of the non-conference schedule. The Rams challenge DII opponent **South Dakota Mines** for the third consecutive year on Dec. 9, in-state rival **Denver** on Dec. 11, **Florida Atlantic** on Dec. 14 and fellow WNIT participant **Cal Poly** on Dec. 21. The Mustangs were eliminated in the first round, falling at San Diego, 82-59.

MOUNTAIN WEST SLATE

In the 22 team, 18-game format schedule, Colorado State will have home-and home contests vs. nine of the 11 full-time MW members. The Rams will not play at Utah State or UNLV at home this season.

Colorado State will open Mountain West play following the holiday season on Dec. 31 at **Boise State**. From there the Rams will play home and away as they travel through the MW slate until February.

The Rams host **New Mexico** for its league home-opener on Jan. 3. CSU will then complete its first round vs. the Front Range schools, traveling to Laramie for the first installment of the Border War at **Wyoming** on Jan. 7, followed by **Air Force** at home on Jan. 10.

The squad will make its first trip to the Pacific Time Zone on Jan. 14 when CSU takes on **Nevada**. The Rams will then take on **San José State** (Jan. 17) at home, enjoy a mid-week bye on Jan. 21, followed by a trip to the West Coast to challenge **San Diego State** on Jan. 24.

CSU will see **Boise State** for the second time on Jan. 28 before a championship-game rematch at **Fresno State** on Jan. 31. The 22-11 Bulldogs lost in the first round of the NCAA tournament to Nebraska in March.

The Rams then welcome **Wyoming** to Moby Arena to begin the second month of the conference schedule on Feb. 4. The Border War matchup will be the Rams' annual Orange Out, celebrating CSU's Aggie heritage.

Beginning Feb. 7 at UNLV, the Rams will close out the remainder of the regular season with a two-home, two-away game format. CSU travels to New Mexico on Feb. 11, and is then back home for two games vs. San Diego State in CSU's Play4Kay Pink Out contest on Feb. 14, and Fresno State on Feb. 18.

From there the Rams will travel to **Air Force** (Feb. 21) and **San José State** (Feb. 25). Colorado State will close the regular season at home vs. **Nevada** on March 3 and **Utah State** on March 6.

2015 MOUNTAIN WEST BASKETBALL CHAMPIONSHIPS

During the summer the conference announced a format change to the 2015 Mountain West Basketball Championships, which will be played March 9-14 at the Thomas & Mack Center in Las Vegas.

The women's portion will include a shorter break in between rounds and close with the championship game on Friday. First round games will begin Monday with the No. 6 through 11 seeds, followed by the quarterfinal round on Tuesday and the semifinals on Wednesday.

2014-15 OPPONENT INFO

Metro State *

Oct. 30 | 7 p.m. MT | Moby Arena



School Information	
Location:	Denver, Colo.
Founded:	1965
Enrollment:	22,976
Nickname:	Roadrunners
Colors:	Navy Blue & Red
Conference:	RMAC
Arena (Capacity):	Auraria Event Center (2,300)
President:	Dr. Stephen Jordan
Athletics Director:	Joan McDermott
Media Relations	
WBB Contact:	Andy Schlichting
Office:	303-556-3431
Cell:	303-362-3219
E-mail:	aschlic1@msudenver.edu
Web site:	GoMetroState.com
Team Information	
Head Coach:	Tanya Haave (Tennessee, '85)
Record at School (ye	ars): 91-31 (4)
Career Record (years	s): 127-117 (8)
A solution to O south south	Devid Melle

Career Record (years):	127-117 (8)
Assistant Coaches:	David Wells
	Jasmine Cervantes
	Sherryl Klosterman
	Caley Dow
2013-14 Record:	13-14
2013-14 Conference:	12-10 (6th)
Letterwinners Returning/Lost:	4/6
Starters Returning/Lost:	1/4

*Exhibition Game



School Information	
Location:	Normal, III.
Founded:	1857
Enrollment:	20,271
Nickname:	Redbirds
Colors:	Red & White
Conference:	Missouri Valley
Arena (Capacity):	Redbird Arena (10,000)
President:	Dr. Larry Dietz
Athletic Director:	Larry Lyons
SWA:	Leanna Bordner
Media Relations	
WBB Contact:	Lauren Hutchcraft
Office:	309-438-3802
Cell:	217-781-2895
E-mail:	lehutch@ilstu.edu
Press Row:	309-438-5950/8217
Web site:	GoRedbirds.com
Team Information	
Head Coach: Ba	arb Smith (Ohio State, '86)
Record at School (years	
Career Record (years):	59-106 (7)
Assistant Coaches: Li	sa Hayden, Erin Dickerson
	Jessica Grayson
2013-14 Record:	10-20
2013-14 Conference:	8-10 (6th)
Last Postseason:	2013 WNIT 2nd Round
Final RPI:	216
Letterwinners Returning	/Lost: 8/3

Hawai`i Nov. 14 | 7 p.m. MT | Moby Arena



School Information	n
Location:	Honolulu, Hawai'i
Founded:	1907
Enrollment:	20,006
Nickname:	Rainbow Wahine
Colors:	Green, Black, Silver & White
Conference:	WAC (1st year)
Arena (Capacity):	Stan Sheriff Center (10,300)
Chancellor:	Robert Bley-Vroman
Athletic Director:	Ben Jay
SWA:	Marilyn Moniz Kaho'ohanohano
Media Relations	

VBB Contact:	Kara Nishimura
Office:	808-956-5087
-mail:	karakn@hawaii.edu
Veb site:	HawaiiAthletics.com

Team Information

Ν

Μ

0

E

W

Head Coach: Laura Beeman	(CSU San Bernardino, '92)
Record at School (years):	34-28 (2)
Career Record (years):	34-28 (2)
Associate Head Coach:	Mary Wooley
Assistant Coaches:	Wendy Anae
	Dekita Williams
2013-14 Record:	17-14
2013-14 BWC:	10-6 (3rd)
Last Postseason:	2014 WNIT 1st Round
Final RPI:	109
Letterwinner Returning/Lo	st: 7/6
Starters Returning/Lost:	3/2

School Information Location: Golden, Colo. Founded: 1874 Enrollment: 5,200 Nickname: Orediggers Silver & Blue Colors: Conference: RMAC Arena (Capacity): Lockridge Arena (3,000) President: Dr. M. W. "Bill" Scoggins David Hansburg Athletics Director: SWA-Dixie Cirillo Media Relations WBB Contact: Bryan Desch 303-273-3735 Office: E-mail: bdesch@mines.edu Web site: CSMOrediggers.com Team Information Head Coach: Brittany Simpson (CMU, '06) Record at School (years): 26-29 (2) Career Record (years): 26-29 (2) Assistant Coach: Leslie Seymour 2013-14 Record: 11-15

Colorado Mines

Nov. 18 | 7 p.m. MT | Moby Arena

*NCAA Division II

2013-14 Conference: Letterwinners Returning/Lost:

Starters Returning/Lost:

OMNI HOTELS CLASSIC

vs. Missouri State

Nov. 29 | 5/7:30 p.m. MT | Boulder, Colo.



vs. TCU

Nov. 28 | 5 p.m. MT | Boulder, Colo

ochoor mnormation	
Location:	Fort Worth, Texas
Founded:	1873
Enrollment:	9,725
Nickname:	Horned Frogs
Colors:	Purple & White
Conference:	Big 12
2014-15 Arena:	University Rec Center
Chancellor:	Dr. Victor J. Boschini, Jr.
Athletic Director:	Chris Del Conte
SWA:	Kim Johnson
Media Relations	
WBB Contact:	Kyle Seay
Cell:	817-757-2411
E-mail:	k.seay@tcu.edu
Web site:	GoFrogs.com
Team Information	
Head Coach: F	Raegan Pebley (Colorado, '97)
Record at School (years	s): 0-0 (0)
Career Record (years):	156-175 (11)
Associate Head Coach:	Hanna Howard
Assistant Coaches: Edw	ina Brown, Crystal Robinson
2013-14 Becord:	18-15

2013-14 Conference:

Letterwinner Returning/Lost:

Starters Returning/Lost:

Last Postseason:

Final RPI:



School Information

Location:
Founded:
Enrollment:
Nickname:
Colors:
Conference:
Arena (Capacity):
President:
Athletic Director:
SWA:

Springfield, Mo. 1905 24,489 Lady Bears Maroon & White Missouri Valley JQH Arena (11,000) Clif Smart Kyle Moats Casev Hunt

10-12 (9th)

5/6

1/4

Media Relations

Ben Adamson
405-742-7585
benadamson@missouristate.edu
MissouriStateBears.com

Toom Information

E

8-10 (7th)

90

9/3

4/1

2014 WNIT 1st Round

icum miu	mation		
Head Coac	h:	Kellie Harper (Tenne	ssee, '99)
Record at	School (year	rs): 1	4-17 (1)
Career Re	cord (years):	181-	146 (10)
Assistant	Coaches:	Jon Harper, Jack	tie Stiles,
		Jennifer	Sullivan
2013-14 F	Record:		14-17
2013-14 0	Conference:	8	-10 (6th)
Last Posts	season:	2012 WNIT 3r	d Round
Final RPI:			193
Letterwinn	ner Returning	/Lost:	7/6
Starters R	leturning/Los	t:	3/2

Starters Returning/Lost:

vs. BYU	
Dec. 6 12 p.m. MT Salt Lake City,	Utah



chool Information	
ocation:	Provo, Utah
ounded:	1875
nrollment:	30,243
lickname:	Cougars
olors:	Dark blue & white
onference:	West Coast
rena (Capacity):	Marriott Center (20,900)
resident:	Kevin J. Worthen
thletic Director:	Tom Holmoe
WA:	Janie Penfield Rasmussen

Media Relations WBB

S

L

F

E

Ν

С

С

A

P

A

S

Offic

Cell:

E-ma Web

7/3

4/1

Letterwinners Returning/Lost:

Starters Returning/Lost:

8 Contact:	Norma Collett
e:	801-422-4908
	801-372-0989
ail:	norma_collett@byu.edu
site:	BYUCougars.com

Team Information

Head Coach:	Jeff Judkins (Utah, '78)
Record at School (years):	282-133 (13)
Career Record (years):	282-133 (13)
Assistant Coaches:	Melinda Bendall,
R	ay Stewart, Dan Nielson
2013-14 Record:	28-7
2013-14 Conference:	14-4 (2nd)
Last Postseason:	2014 NCAA Sweet 16
Final RPI:	38
Letterwinners Returning/L	ost: 9/3
Starters Returning/Lost:	3/2





School Information	
Location:	Boca Raton, Fla.
Founded:	1961
Enrollment:	30,000
Nickname:	Owls
Colors:	Blue and Red
Conference:	Conference USA
Arena (Capacity):	FAU Arena (5,000)
President:	Dr. John W. Kelly
Athletic Director:	Pat Chun
Media Relations	
WBB Contact:	Brandon Goodwin
Office:	561-756-0653
E-mail:	goodwinb@fau.edu
Web site:	FAUSports.com

Toom Information

leam information	
Head Coach: Kellie Lev	vis-Jay (Boise State, '98)
Record at School:	28-31(2)
Career Record (years):	28-31 (2)
Assistant Coaches: Harr	y Elifson, Fitzroy Anthony,
Dan	ielle Maloney-Stoimenoff
2013-14 Record:	16-14
2013-14 Conference:	6-10 (T7th)
Last Postseason:	2012 WNIT First Round
Final RPI:	192
Letterwinners Returning/I	_ost: 4/7
Starters Returning/Lost:	2/3

1		2	D
	R.	School Information	
School Informatio	n	Location:	Des Moines, Iowa
Location:	Boulder, Colo.	Founded:	1881
Founded:	1876	Enrollment:	5,348
Enrollment:	29,325	Nickname:	Bulldogs
Nickname:	Buffaloes (Buffs)	Colors:	Blue & White
Colors:	Silver, Gold & Black	Conference:	Missouri Valley
Conference:	Pac-12	Arena (Capacity):	Knapp Center (7,152)
	Coors Events Center (11,064)	President:	Dr. David Maxwell
President:	Bruce Benson	Athletic Director:	Sandy Hatfield Clubb
Athletic Director:	Rick George	SWA:	Megan Franklin
SWA:	Ceal Barry		
		Media Relations	
Media Relations		WBB Contact:	John Meyer
WBB Contact:	Troy Andre	Cell:	515-770-4190
Cell:	303-903-3654	E-mail:	john.meyer@drake.edu
E-mail:	troy.andre@colorado.edu	Web site:	GoDrakeBulldogs.com
Press Row:	303-492-1552 or 4381		
Web site:	CUBuffs.com	Team Information	
Team Information		Head Coach:	Jennie Baranczyk (Iowa, '04)
Head Coach:	Linda Lanna (Calavada (00)	Record at School (ye	
Record at School (Linda Lappe (Colorado, '02) years): 83-52 (4)	Career Record (years	
Career Record (ye		Associate Head Coac	
Assistant Coaches			Dan Doerflein, Courtney Graham
Assistant obaciles	Kelly Rae Finley, Jamie Carey	2013-14 Record:	17-15
2013-14 Becord:	19-15	2013-14 Conference:	
2013-14 Conference		Last Postseason:	2012 WNIT 1st Round
Last Desteases	2014 W/NIT 2rd Pound	Final RPI:	167

OMNI HOTELS CLASSIC

at Colorado Nov. 29 | 5/7:30 p.m. MT | Boulder, Colo.

Head Coach:	Linda Lappe (Colorado, '02)
Record at School (yea	urs): 83-52 (4)
Career Record (years): 133-88 (7)
Assistant Coaches:	Jenni Benningfield,
1	Kelly Rae Finley, Jamie Carey
2013-14 Record:	19-15
2013-14 Conference:	6-12 (T-9th)
Last Postseason:	2014 WNIT 3rd Round
Final RPI:	106
Letterwinners Returning/Lost:	
Starters Returning/Lo	st: 5/2





School Information	
Location:	Rapid City, S.D.
Founded:	1885
Enrollment:	2,600
Nickname:	Hardrockers
Colors:	Vegas Gold & Navy Blue
Conference:	RMAC
Arena (Capacity):	Goodell Gymnasium (3,000)
President:	Heather Wilson
Athletic Director:	Joel N. Lueken
SWA:	Tiffany McCampbell
Media Relations	
WBB Contact:	Brad Blume
Office:	605-394-2355
E-mail:	bradley.blume@sdsmt.edu
Web site:	GoRockers.com
Team Information	
Head Coach: Ryan	Larsen (MSU-Moorhead, '02)

Head Coach:	Ryan Larsen	(MSU-Moorhead, '02)
Record at Scho	ool:	10-16 (1)
Career Record	(years):	10-16 (1)
Assistant Coac	h:	Ketty Paula
2013-14 Recor	'd:	10-16
2013-14 Confe	rence:	N/A (Independent)
Last Postseaso	on:	2005 NAIA
Letterwinners	Returning/Los	st: 6/4
Starters Return	ning/Lost:	3/2
*NCAA Divisio	n II	

Denver Dec. 11 7 p.m. MT Moby Arena		
DEN	IVER	
School Information		
Location:	Denver, Colo.	
Founded:	1864	
Enrollment:	11,656	
Nickname:	Pioneers	
Colors:	Crimson and Gold	
Conference:	Summit League	
Arena (Capacity):	Magness Arena (7,200)	
Chancellor:	Rebecca Chopp	
Athletic Director:	Peg Bradley-Doppes	
SWA:	Cindi Nagai	
Media Relations WBB Contact:	Dural Theorem	
Office:	Brad Thompson 303-871-4990	
Cell:	440-897-8400	
E-mail:	Brad.M.Thompson@du.edu	
Web site:	DenverPioneers.com	
WOD 3110.	Derivert forfeets.com	
Team Information		
Head Coach: K	erry Cremeans (Florida, '94)	
Record at School (yea	rs): 23-40 (2)	
Career Record (years	23-40 (2)	
Assistant Coaches: S	eth Kushkin, Ashley Langford,	
	Molly Marin	
2013-14 Record:	9-23	
2013-14 Conference:	5-9 (6th)	
Last Postseason:	2011 WNIT 1st Round	
Final RPI:	271	
Letterwinners Returni		
Starters Returning/Los	st: 3/2	

at Drake Dec. 3 | 6 p.m. MT | Des Moines, Iowa

ER	2	AND A
	School Inf	orr
Denver, Colo.	Location:	
1864	Founded:	
11,656	Enrollment	c

2014-15 OPPONENT INFO

2014-15 OPPONENT INFO



School Information	
Location:	San Luis Obispo, Calif.
Founded:	1901
Enrollment:	19,703
Nickname:	Mustangs
Colors: Fores	t Green, Copper & Vegas Gold
Conference:	Big West
Arena (Capacity):	Mott Athletics Center (3,032)
President:	Jeffrey D. Armstrong
Athletic Director:	Don Oberhelman
SWA:	Barbara Martinez

Media Relations

WBB Contact:	Donovan Aird
Office:	805-756-6531
E-mail:	daird@calpoly.edu
Web site:	GoPoly.com

Team Information

Head Coach: Faith Mimn	augh, (Loyola-Chicago '85)
Record at School (years)	: 234-260 (17)
Career Record (years):	234-260 (17)
Associate Head Coach:	Kari Duperron
Assistant Coaches: Kristin	n Iwanaga, Mackenzie Argens
2013-14 Record:	18-14
2013-14 Conference:	11-5 (2nd)
Last Postseason:	2014 WNIT First Round
Final RPI Rank:	122
Letterwinners Returning	/Lost: 9/3
Starters Returning/Lost:	2/3

Wyoming Jan. 7 | 7 p.m. MT | Laramie, Wyo. Feb. 4 | 6 p.m. | Moby Arena



School Information	
Location:	Laramie, Wyo.
Founded:	1886
Enrollment:	13,992
Nickname:	Cowgirls
Colors:	Brown & Gold
Conference:	Mountain West
Arena (Capacity): A	rena Auditorium (11,612)
President:	Dr. Richard McGinity
Athletic Director:	Tom Burman
SWA:	Julie Manning
Media Relations	
WBB Contact:	Amy Dambro
Cell:	307-760-1736
E-mail:	montross@uwyo.edu
Press Row:	307-766-2222
Web site:	GoWyo.com
0	
Coaching Staff	les Les services
Head Coach:	Joe Legerski
Record at School (years)	
Career Record (years): Associate Head Coach:	216-126 (11) Gerald Mattinson
Assistant Coaches:	Katie Kern, Mike Petrino
Team Information	
2013-14 Record:	20-11
2013-14 Conference:	10-8 (5th)
Last Postseason:	2013 WNIT First Bound
Final RPI Rank:	125

Boise State Dec. 31 | 2 p.m. MT | Boise, Idaho Jan. 28 | 7 p.m. | Moby Arena School Information Location: Boise Idaho Founded: 1932 Enrollment: Nickname: Colors: Conference: Taco Bell Arena (12,400) Arena (Capacity): President:

22.003 Broncos Blue (royal) & Orange Mountain West Dr. Robert W. Kustra Mark Coyle Christina VanTol

WBB Contact:	Doug Link
Cell:	208-861-2796
E-mail:	DLink@BoiseState.edu
Press Row:	208-426-1503
Web site:	BroncoSports.com

Web site: **Coaching Staff**

Athletic Director:

Media Relations

SWA:

Head Coach: Gordy Presnell (NW Nazarene, '83) Record at School (years): 154-127 (9) Career Record (years): 550-254 (27) Associate Head Coach: Sunny Smallwood Assistant Coaches: Heather Sower, Cody Butler

Team Information

2013-14 Record:	18-14
2013-14 Conference:	12-6 (T3rd)
Last Postseason:	2014 WBI Quarterfinals
Final RPI Rank:	190
Letterwinners Returning/L	.ost: 11/0
Starters Returning/Lost:	5/0

	ir Force
Jan. 10 3	p.m. MT Moby Arena
Feb. 21 2 p.m	. Colorado Springs, Colo.
	Ŧ
School Information	
Location:	USAF Academy, Colo.
Founded:	1954
Enrollment:	4.000
Nickname:	Falcons
Colors:	Blue & Silver
Conference:	Mountain West
Arena (Capacity):	Clune Arena (5,843)
Superintendent:	Lt. Gen. Michelle D. Johnson
Athletic Director:	Dr. Hans J. Mueh
SWA:	Marti Gasser
SWA.	Walti Gassei
Media Relations	
WBB Contact:	Nick Arseniak
Cell:	719-510-2684
E-mail:	nicholas.arseniak@usafa.edu
Press Row: Web site:	719-333-6006 www.GoAirForceFalcons.com
Web Site.	www.GOAIIFOICeFaicolis.com
Coaching Staff	
	ndree Williame (Ediphere (04)
	ndrea Williams (Edinboro, '94)
Record at School (y	
Career Record (yea	
Associate Head Coa	
Assistant Coaches:	Stephanie Schueler
	Lori Morris
Team Information	1.00
2013-14 Record:	1-28
2013-14 Conference	
Last Postseason:	1990 NCAA DII
Final RPI Rank:	343
Letterwinners Retur	
Starters Returning/L	.ost: 3/2

New Mexico Jan. 3 | 2 p.m. MT | Moby Arena

Feb. 11 | 7 p.m. MT | Albuquerque, N.M.



School Information Location: Founded: Enrollment: Nickname: Colors: Conference: Arena (Capacity): President: Athletic Director: SWA

Albuquerque, N.M. 1889 28.500 Lobos Cherry & Silver Mountain West The Pit (15.411) Dr. Robert Frank Paul Krebs Janice Ruggiero

Media Relations WBB Contact:

Cell E-mail: Press Row: Web site:

Greg Archuleta 505-440-3366 garchsr@unm.edu 505-925-5988 www.Gol.obos.com

Coaching Staff

Head Coach: Yvonne Sanchez (U.S. International, '89) Record at School (years): 39-52 (3) Career Record (years): 39-52 (3) Assistant Coaches: Anthony Turner, Joseph Anders, Amy Beggin

Team Information

2013-14 Record:	11-18
2013-14 Conference:	6-12 (9th)
Last Postseason:	2010 WNIT 2nd Round
Final RPI Rank:	275
Letterwinners Returning/L	ost: 11/2
Starters Returning/Lost:	3/2



7/5

4/1

Letterwinners Returning/Lost:

Starters Returning/Lost:

2014-15 COLORADO STATE WOMEN'S BASKETBALL



	-1-) *	
School Information Location: San Jose, Calif. Founded: 1857 Enrollment: 29,164 Nickname: Spartans Colors: Gold, White & Blue Conference: Mountain West Arnen (Capacity): Event Center (5,000) President: Mohammad Qayoum) Athletic Director: Gene Bleymaier SWA: Marie Tuite	School Information Location: Founded: Enrollment: Nickname: Colors: Conference: Arena (Capacity): Viejas Are President: Athletic Director: SWA:	San Diego, Calif. 1897 30,146 Aztecs Scarlet & Black Mountain West ena at Aztes Bow(12,414) Dr. Elliot Hirshman Jim Sterk Jenny Bramer	School Information Location: Fresno, Calif. Founded: 1911 Enrollment: 21.389 Nickname: Buildogs Colors: Red and Blue Conference: Mountain West Arena (Capacity): Save Mart Center (15.596) President: Dr. Joseph I. Castro Athletic Director: Steve Robertello (Interim) SWA: Michael Boele
Media Relations WBB Contact: Richard Stern Cell: 408-318-6111 E-mail: rchard stern@sjsu.edu Press Row: 408-924-6470 Web site: SJSUSpartans.com	Media Relations WBB Contact: Office: E-mail: Press Row: Web site:	Jim Solien 619-594-5547 jsolien@mail.sdsu.edu 619-265-5853 www.GoAztecs.com	Media Relations WBB Contact: Kim Fisher Cell: 559-575-1398 E-mail: kfisher@couffeeno.edu Press Row: 559-347-3699 Web site: GoBulldogs.com
Coaching Staff Head Coach: Jamie Craighead (Oregon, '02) Record at School (years): 11-19 (1) Career Record (years): 62-89 (5) Assistant Coaches: Dan Muscatell, Jourdan Willard, Mia Fisher	Coaching Staff Head Coach: Stacie Ter Record at School (years): Career Record (years): Assistant Coaches:	ry (Texas-Arlington, '98) 13-17 (1) 13-17 (1) Jesse Clark, Ciara Carl Nick Grant	Coaching Staff Head Coach: Jaime White (Southern Utah, '94) Record at School (years): 0-0 (0) Career Record (years): 121-128 (8) Assistant Coaches: Mandi Carver, Laura Dinkins Keith Ferguson Keith Ferguson
Team Information 11-19 2013-14 Record: 5-13 (10th) 2013-14 Conference: 5-13 (10th) Last Postseason: 1981 AIAW Final RPI Rank: 265 Letterwinners Returning/Lost: 9/2 Starters Returning/Lost: 4/1	Team Information 2013-14 Record: 2013-14 Conference: Last Postseason: Final RPI Rank: Letterwinners Returning/L Starters Returning/Lost:	13-17 9-9 (T-6th) 2013 WNIT 2nd Round 217 .ost: 8/4 3/2	Team Information 2013-14 Record: 24-9 2013-14 Conference: 13-3 (2nd) Last Postseason: 2014 NCAA First Round Final RPI Rank: 97 Letterwinners Returning/Lost: 8/3 Starters Returning/Lost: 3/2
at UNLV Feb. 7 5 p.m. MT Las Veg	as, Nev.	Mai	Utah State rch 6 7 p.m. MT Moby Arena
			STATE
School Information Location: Founded: Enrollment: Nickname: Colors: Conference: Arena (Capacity): President: Athletic Director: SWA:	Las Vegas, Nev. 1957 27,500 Lady Rebels Scarlet and Gray Mountain West Cox Pavilion (2,500) Donald Snyder Tina Kunzer-Murphy Lisa A. Kelleher	School Information Location: Founded: Enrollment: Nickname: Colors: Conference: Arena (Gapacity): President: Athletic Director: SWA:	Logan, Utah 1888 27,812 Aggies Navy Blue, Pewter & White Mountain West Dee Gien Smith Spectrum (10,270) Stan Albrecht Scott Barnes Jana Doggett
Media Relations WBB Contact: Office: Cell: E-mail: Press Row: Web site:	Mark Wasik 702-895-3207 702-528-0289 mark.wasik@unlv.edu 702-895-3005 UNLVRebels.com	Media Relations WBB Contact: Office: Cell: E-mail: Web site:	Megan Allen 435-797-5547 435-232-9112 megan.allen@usu.edu UtahStateAggies.com
Coaching Staff Head Coach: Record at School (years): Career Record (years): Associate Head Coach: Assistant Coaches:	Kathy Olivier (UNLV, '82) 85-104 (6) 317-312 (21) Catitin Collier Kalee Whipple, Mia Bell	Coaching Staff Head Coach: Record at School (years) Career Record (years): Assistant Coaches: Team Information	Jerry Finkbeiner (Southwest Nazarene, '80) : 33-30 (2) 505-274 (24) Crystal Robinson, Stu Sells, Micah Thompson
Team Information 2013-14 Record: 2013-14 Conference: Last Postseason: Final RPI Rank: Letterwinners Returning/Lost:	13-19 9-9 (6th) 2012 WNIT 1st Round 234 8/6	2013-14 Record: 2013-14 Record: 2013-14 Conference: Last Postseason: Final RPI Rank: Letterwinners Returning, Starters Returning/Lost:	15-16 8-10 (8th) 2012 WNIT 1st Round 161 Lost: 10/3 7/1

3/2

San Diego State Jan. 24 | 3 p.m. MT | San Diego, Calif. Feb. 14 | 2 p.m. MT | Moby Arena

-

San José State Jan. 17 | 12 p.m. MT | Moby Arena Feb. 25 | 8 p.m. MT | San Jose, Calif. ATTE -

<i>F</i>	
School Information Location: Founded: Enrollment: Nickname: Colors: Conference: Arena (Capacity): President: Athletic Director: SWA:	San Jose, Calif. 1857 29,164 Spartans Gold, White & Blue Mountain West Event Center (5,000) Mohammad Qayoumi Gene Bleymaier Marie Tuite
Media Relations WBB Contact: Cell: E-mail: Press Row: Web site:	Richard Stern 408-318-8111 rchard.stern@sjsu.edu 408-924-6470 SJSUSpartans.com
Record at School (years): Career Record (years): Assistant Coaches:	Craighead (Oregon, '02) 11-19 (1) 62-89 (5) Dan Muscatell, rdan Willard, Mia Fisher
Team Information 2013-14 Record: 2013-14 Conference: Last Postseason: Final RPI Rank: Letterwinners Returning/Loc	11-19 5-13 (10th) 1981 AIAW 265 pst: 9/2

Starters Returning/Lost:

2014-15 OPPONENT INFO



Fresno State

Jan. 31 | 3 p.m. MT | Fresno, Calif. Feb. 18 | 6 p.m. MT | Moby Arena A PAR

SERIES VS. 2014-15 OPPONENTS

Ø

••••••••••••••••••••••••••••••••••••	Air Force				3/12/92	L	65-85	Salt Lake City	Denver			
117579 L 634 Concision 1075 W 83-21 For Colling 127579 L 634 Concision 27048 V 77.5 W 83-20 Description 12838 W 82-69 Concision 27048 W 83-70 Section W 83-70 Description W 83-70 De	 41-11 Over 	all	10.0 - 0-	Onviews d. O. Navdval	1/22/93	L	61-74	Fort Collins	 16-9 Overa 		0.5 in Dam	an 0.0 Nexteri
11168 W B2-71 Cols Set Late Chy 11073 W B2-72 Percent of the set of the	11/13/79		83-94	Fort Collins			77-86	Provo	1/9/75	W	93-21	
12888 W 82.99 Ferd Califie 93.93 Ferd Califie 113.078 L 64.53 Description 22838 W 95.74 Ferd Califie 93.93 Ferd Califie 77.91 Description 97.92 Ferd Califie 97.92			79-84	Colo. Springs			78-79 (ot)				81-58	
20238 W 75-90 Color 20198 L 95-82 months 1114/78 L 97-25 months 20238 W 71-97 W 97-25 months 71-98 W 77-78 W 97-25 months 71-98 W 71-97 W 97-25 months 71-98 W 71-98 W 71-98 W 97-42 Ford Callies 71-98 W 97-42 Ford Callies 71-98 W 97-42 Ford Callies 71-98 W 97-43 Ford Callies 71-98 W 97-42 Ford Callies 71-98 W 97-78 Ford Callies 91-98												
22338 W 95.74 Ford Calms 2736 W 96.95 Proceedings 2738 W 96.96 Proceedings Proc	2/23/82		75-60	Colo. Springs	2/18/95		63-92	Provo	11/14/78	L	70-72	
17.168 W 71-47 Field bills 91-52 Field bills Fiel					1/27/96 2/15/96							
12280 W 76-93 Ferd Calities 12000 W 65-52 Prove 121763 W 65-44 Ferd Calities 121763 W 65-45 Ferd Calities 121763 W 65-46 Ferd Calities 121763 W 65-46 Ferd Calities 121763 W 65-46 Ferd Calities 121763 W 65-47 Ferd Calities 122600 W 75-76 Ferd Calities 122600 U 75-86 Ferd Calities 122600 U 122600 U 75-86 </td <td>1/19/85</td> <td>W</td> <td>71-47</td> <td>Fort Collins</td> <td>1/15/98</td> <td>W</td> <td>81-75</td> <td>Fort Collins</td> <td>2/19/82</td> <td>W</td> <td>79-52</td> <td>Fort Collins</td>	1/19/85	W	71-47	Fort Collins	1/15/98	W	81-75	Fort Collins	2/19/82	W	79-52	Fort Collins
10.167 W 77-73 Colo, Spring 77.00 W 84-74 Colo, Link 56-64 Colo, Spring 77.00 W 84-74 Colo, Spring 77.00 W 84-80 Colo, Spring 77.00 W 84-80 Colo, Spring 77.00 W 84-80 Colo, Spring 77.00 W 77.00 <				Colo. Springs Fort Collins								
1482 W 71-65 Ford Calins 120-57 W 82-54 Description 217-75 W 82-54 Description 217-75 W 82-54 Description Protocol 177-75 W 82-54 Description W 72-64 Ford Calins 17-75 Ford Ca	1/31/87	W	76-73	Colo. Springs	2/17/00	W	84-74	Fort Collins	1/17/89	W	64-48	Fort Collins
12927 W 64-55 Cob. Spring 91-59 W 77-22 Ford Calling 11/21/18 W 84-84 Ford Calling 12928 W 97-45 Cob. Spring 91-59 W 77-50 W 82-43 Ford Calling 12/113 W 82-43 Ford Calling 12928 W 97-45 Cob. Spring 12/140 W 72-44 Ford Calling 12/113 K 82-53 Ford Calling 12928 W 97-45 Cob. Spring 12/140 W 72-44 Ford Calling 12/140 K 82-53 Ford Calling 12/140		L W										
11.058 W 97-58 Fort Coline 11.012 W 81-44 Prive 14.055 W 67-77 Fort Coline 17.050 W 97-78 Fort Coline 17.050 W 77-78 77-78 77-78 77-78 77-78 77-78 78-78	1/2/97	W	64-55	Colo. Springs	2/15/01	W	77-72	Fort Collins	11/24/91	W	84-83	Fort Collins
10.1168 W 97-46 Colis Symps 20082 W 75-56 Ford Calms 12/2008 L 55-56 Ford Calms 10.198 W 97-35 Color Calms 17/300 W 57-77 Ford Calms 10.209 W 97-35 Color Calms 17/300 W 57-56 Ford Calms 17/300 W 57-56 Ford Calms 17/300 W 7/2000 K 65-55 Color Calms 17/300 W 7/2000 17/300 W 7/200 L 65-60 Ford Calms 2/2002 W 65-55 Color Calms 2/2002 L 65-50 Ford Calms 2/2002 Ford Calms 2/2002 Ford Calms 2/2002 Ford Ca				Fort Collins Fort Collins	3/10/01			Las Vegas Provo	12/11/03			
22736 W 97-70 Cob. Derman 2/15/3 W 17-20 Pert Coline 11/20/1 L 55-55 Derman 226/00 W 67-46 Cob. Sempa 2/15/3 W 82-55 For Coline 12/201 W 72-56 For Coline 12/201 W 82-78 For Coline 12/201 W 82-78 For Coline 10/201 12/201 W 82-78 For Coline 10/201 12/201 W 10/201 10/201 12/201 10/201 <	1/31/98	W	97-46	Colo. Springs	2/09/02	W	75-65		12/7/05	L	58-77	
12600 W 67-43 Cob Sorme 2/10 W 67-50 Deme 2/2010 W 67-53 Cob Sorme 1/10 Sores 1/10 W 67-73 Deme 1/20/11 L 67-50 Deme 1/20/12 L 3/20 W 67-73 Demo 3/10 N N N 3/10 N <t< td=""><td>1/28/99</td><td></td><td>97-32</td><td>Fort Collins</td><td>1/16/03</td><td></td><td>56-71 71-70</td><td></td><td>12/3/06</td><td></td><td>53-65 52-68</td><td></td></t<>	1/28/99		97-32	Fort Collins	1/16/03		56-71 71-70		12/3/06		53-65 52-68	
112501 W 84.3 Grof Califier 117501 W 24.36 Fort Califier 22702 W 84.44 Grof Califier 125.10 W 125.11 U 14.54 Denser 22702 W 84.44 Grof Califier 125.10 W 85.45 Denser 22702 W 84.44 Fort Califier 38.06 L 65.49 Fort Califier 11.05.11 W 85.75 Denser 22704 W 84.46 Fort Califier 38.06 Fort Califier 11.05.13 W 82.75 W Letter 34.04 W 75.48 Color Saring 11.70.11 57.53 Fort Califier 11.05.13 W 82.75 N Letter 24.06 L 65.44 Fort Califier 11.05.13 W 82.45 Fort Califier 11.05.13 W 72.56 W 12.57.57 W 12.57.51 N 11.05.13 N 72.56 N 74.50 N 11.05.14 11.05.16 11.05.16 11.05.16 11.05.16 11.05.1	1/26/00	W	91-73	Fort Collins	1/15/04	W	54-52	Fort Collins	12/03/08	L	53-69	Fort Collins
22401 W 73-44 Color Spring 2/1055 L 67-99 Fort Collins 12/211 L 16.44 Demonstration 22002 W P9-98 France 12/2013 W 8-93 Fort Collins Demonstration 12/2013 W 8-93 Fort Collins Demonstration Demonstra												
22702 W 84-40 Fort Damage 12806 L 54-70 Protoco 28/13 W 85-73 Denser 22003 W 62-44 Fort Damage 17.077 L 55-69 Fort Damage 17.071 L 55-67 Fort Damagee 17.071 L 55-67 Fort Damagee 17.071 <	2/24/01	Ŵ	73-44	Colo. Springs	2/10/05	L	47-59	Fort Collins	11/23/11	L	61-64	Denver
Server Server 2006 W 78-88 Lak yeap For Colins 2006 Lis yeap For Colins 2007 For Colins For Colins 2008 For Colins Fo												
22013 W 82-41 Colo. Spring. 17.807 L 56-69 Proto 2.00 Nertil. 2.00 Ner		W			3/2/06		67-69			vv	00-70	Deriver
27/74 W 83-6 For Colins 91-01 For Colins					3/8/06		45-65		Drake			
3404 W 75-58 Colo, Spring 17/208 L 39-49 97-75 W 87-75 W Latzymin 22056 W 65-79 Fort Collins 27/109 L 44-31 Proto Collins 27/107 W 87-75 W				Fort Collins)-0 in Des N	loines • 1-0 Neutral
33:05 W 75-40 Fort Collins 1/1009 L 43:45 Processor 20:06 L 60-76 Fort Collins 70:07 L 64:47 Lss 64:47 Lss 64:47 Lss 64:47 Lss 64:47 Lss 77:17 L 57:37 Processor 74:07 L 64:47 Lss 74:47 Lss 74:47 Lss 74:47 Lss 74:47 Lss 74:47 Lss 74:47 Table Fort Collins 74:47 Table Fort Collins 74:48 74:48 74:48 74:48 74:48 74:48 74:48 74:48 74:48 74:48 74:48 74:48 74:48 74:48 74:48 74:48 77:49 74:10 77:48 77:49 74:10 77:48									3/14/98	W	81-75	W. Lafayette
2/206 L 66-76 Fort Collins Fort Collins Fort Collins Fort Collins 1/407 W 65-76 Coll Springs 1/101 L 67-38 Fort Collins 1/101 1/407 W 65-64 Fort Collins 1/101 L 55-64 Fort Collins 1/101 L 55-64 Fort Collins 1/101 1/101 L 55-64 Fort Collins 1/101	3/5/05							Provo	11/10/13	vv	92-11	FULL GUIIILIS
1/10/7 W 65-66 Colu: Springe 2/17.10 L 57-73 Provo 9-00 Fort Collins -50 Instance -50 Instance <t< td=""><td>2/2/06</td><td></td><td>60-76</td><td>Fort Collins</td><td>2/11/09</td><td></td><td>51-53</td><td>Fort Collins</td><td></td><td></td><td></td><td></td></t<>	2/2/06		60-76	Fort Collins	2/11/09		51-53	Fort Collins				
24/07 W 61-49 Fort Colins 1/2/13 L 57-3 Provo 1/2/36 L 45-60 Fort Colins 55-64 Fort Colins 55-64 Fort Colins 55-64 Fort Colins 55-64 Fort Colins 75-76 France 57-76 France 57-76 Fort Colins 22/10 22/37 W 75-86 Fort Colins 22/37 W 75-86 Fort Colins 72/38 W 56-86 Fort Colins 72/38 W 45-86 Fort Colins 22/37 W 74-86 W 45-86 Fort Colins 72/37 W 56-86 Fort Colins 72/37 W 74-83 Boulder 72/37 W 76-86 Fort Colins 72/37 W 74-83 Boulder 72/37 1/2/37 1/2/37 1/2/37 1/2/37 1/2/37 1/2/37 1/2/37 1/2/37 1/2/37 1/2/37 1/2/37 1/2/37 1/2/37 1/2/37 1/2/37 1/2/37 1/2/37 1/2/37 1/2/37							67-58 54-72		 0-0 Overall 0-0 in Fort 	I Collins • ()-0 in Boca I	Raton • 0-0 Neutral
12308 L 43-6 Fort Colins 54-82 Colo Spring +3.0 Fort Colins 52.0 Fort Colins 130.000 100.000 130.000 130.000 130.000 130.000 130.000 130.000 130.000 130.000 130.000 130.000 130.000 130.000 130.000 1	2/4/07	W	61-49	Fort Collins	1/22/11	L	57-73	Provo				
224408 L 53-62 Colo, Springs F1-0 Merall Cal Pay +4.3 in Find Coline + 1-0 Martall +4.3 in Find Coline + 1-0 Martall 22170 W 65-54 Fort Coline F1-0 Merall +1.0 Merall Colo Springs F1-0 Merall Colo Sprind F1-0 Merall					2/23/11	L	55-64	Fort Collins				
221.09 W 65-54 Fort Colins *1-01 in Entra Colins<*0-01 Stan Luis Dispo *-0.0 Neutral	2/24/08	L	53-62	Colo. Springs					 4-3 in Fort 	Collins • 5		
1/1/10 W 74-68 Colo. Springs 2/495 W 83-62 Fort Collins 2/494 L 51-59 Fort Collins 1/25/11 W 64-58 Colo. Springs Colorado 11-34 Decision 12/35 L 54-57 Fort Collins 2/211 W 77-38 Fort Collins 2/27 Boaldare 0.0 11/34 Decision 2/465 W 64-64 Fort Collins 2/412 W 77-38 Colo. Springs 11/2075 L 38-43 Fort Collins 12/376 K 74-53 Fort Collins 12/376 L 41-70 Boaldare 12/377 L 32-62 Fort Collins 12/377 L 32-62 Fort Collins 12/377 L 32-62 Fort Collins 2/378 W 63-66 Fort Collins 2/377 W 73-62 Fort Collins 2/3774 L 42-49 Fort Collins 3/3774 L)-0 in San Luis (Dhisno • 0-0 Neutral				
12b711 W 64-58 Colorado 11-34 Overall 2/495 L 54-57 Fort Collins 38/11 L 63-66 Las Vegas 11-34 Overall 2/105 W 83-88 Fort Collins 2/11712 W 77-44 Colos Springs 2/1075 W 83-35 Fort Collins 2/2105 W 67-46 Fort Collins 2/11413 W 67-44 Colos Springs 2/2075 W 83-35 Fort Collins 2/21713 L 58-42 Fort Collins 2/11414 W 67-44 Colos Springs 1/22/76 L 48-43 Fort Collins 2/21/713 L 42-49 Fort Collins 2/21/41 W 67-46 Colos Springs 1/22/76 L 48-49 Fort Collins 2/21/713 L 42-49 Fort Collins 2/21/415 Boldes - 0-1 Neutral 1/11/77 L 62-66 Bolder 1/11/71 L 62-67 Fort Collins 2/21/713 L 42-74 Fort Collins 2/21/71 L 42-74 Fort Collins 2/21/714	1/9/10	W	74-68	Colo. Springs		W			1/29/94	Ĺ	51-59	Fort Collins
226111 W 70-49 Fort Collins +11.34 Normal 22.98 W 49-48 Fresso 21.1112 W 73.38 Fort Collins 17.17.5 W 74.53 Boulder 20.96 W 83-48 Fort Collins 21.1112 W 77.43 Colls. String W 83-48 Fort Collins 22.070 W 63-48 Fort Collins 22.071 W 63-49 Fort Collins 22.071 W 63-48 Fort Collins 22.071 W 63-48 Fort Collins 22.071 W 63-48 Fort Collins 22.011 Fort Collins 22.011 Fort Collins 22.011 Fort Collins 2				Fort Collins	Colorado							
11/11/2 W 77-39 Fort Collins 17/17 W 74-33 Boulder 17/23/7 W 66-6 Fresso 11/16/13 W 64-44 Colo. Springs 11/20/75 L 38-33 Fort Collins 12/23/7 W 75-42 Fort Collins 11/16/14 W 67-46 Fort Collins 12/27/7 L 38-33 Fort Collins 12/27/7 W 75-42 Fort Collins 2014 W 67-46 Fort Collins 12/27/7 L 48-49 Fort Collins 12/27/7 L 48-40 Fort Collins 12/27/7 F	2/26/11	W	70-49	Fort Collins	 11-34 Ovi 				2/4/95	Ŵ	49-48	Fresno
2/4/12 W 77-39 Colo. Springs 2/6/75 W 81-42 Fort Collins 2/23/7 U 66-61 Fresso 2/16 13 W 67-60 Fort Collins 1/23/76 L 48-85 Boulder 2/27/13 L 88-69 Fort Collins 2/8/14 W 87-40 Fort Collins 1/23/76 L 47-74 Boulder 2/27/13 L 82-69 Fort Collins 2/8/14 W 87-40 Bounder 1/14/77 L 42-62 Fort Collins 2/15/14 L 57-76 Fort Collins 1/15/17 L 69-69 Fort Collins 1/16/17 L 59-67 Bouder 1/16/17 L 69-69 Fort Collins 1/16/17 L 69-69 Fort Collins 2/16/17 L 69-60 Fort Collins 1/16/17 L 69-60 Fort Collins 2/16/17 L 69-60 Fort Collins 2/16/17 L 69-60 Fort Collins 2/16/17 L 69-60								r • 0-0 Neutral Boulder				
21613 W 67-60 Fort Collins 122/73 L 58-69 Fort Collins 2/8/14 W 82-28 Fort Collins 122/76 L 47-70 Bouider 22/11/3 L 52-69 Presso 2/8/14 W 82-49 Fort Collins 12/17/3 L 52-60 Presso 2/8/14 W 82-40 Fort Collins 21/17/7 L 62-62 Bouider 21/17/7 L 62-63 Fort Collins 21/17/7 L 62-67 Fort Collins 21/17/7 L 62-67 Bouider 42-00 Port Collins 21/17/7 L 62-67 Bouider 42-00 Port Collins 21/17/7 L 62-67 Bouider 42-00 Port Collins 21/17/17 L 62-67 Bouider 42-00 Port Collins 21/17/17 12/17 12/17 12/17 12/17 12/17 12/17 12/17 12/17 12/17	2/4/12			Colo. Springs	2/6/75		81-42		1/23/97	W	66-61	
11/81/4 W 87-49 Colo. Springs 12/87/6 L 41-70 Boulder 12/17.3 L 42-49 Fresno 28/14 W 82-28 Fort Collins 12/17.6 L 79-40 Boulder 11/11/14 L 50-60 Fresno *5:30 Werall *5:30 Werall 37/17/1 L 62-66 Boulder 11/11/17 L 62-66 Boulder 11/11/14 L 50-60 Fort Collins 37/15/14 L 53-76 Boulder 42-00 Marit L 53-76 Fort Collins 11/17/17 L 62-60 Boulder 42-00 Marit L 67-67 Boulder 42-00 Marit 42-00 Marit L 67-67 Boulder 11/12/01 42-60 Boulder 21/1607 W 74-76 Fort Collins 71/160 L 67-70 Boulder 21/1607 W 74-76 Fort Collins 11/12/01 11/12/01 11/12/01 11/12/01 11/12/01 11/12/01 11/12/01 11/12/01 11/12/01 11/12/01 11/12/01 11/12/01 11/12/0												
Boise State 1/14/77 L 40-62 Fort Collins 2/15/14 W 53-7 Fort Collins -53 Overall -53 Overall 3/178 L 57-88 Boulder 3/174 L 77-68 Las Vegas -23 In fort Collins - 3-1 in Boise -0-1 Neutral 11/17/78 L 60-83 Fort Collins +-0 Overall +-0 Overall 0 Overall <							40-00					
Boies State 11/17/7 L 62-80 Bould 3/15/4 L 7-68 Las Vegas -2.31 in Fort Collins< 3-1 in Boise -0-1 Neutral	2/8/14	W	88-28	Fort Collins								
• 2-1 in Fort Collins • 0-1 Neural 1/17/78 L 60-83 Fort Collins Hawai'i 12718.09 L 65-847 Boulder • -0 Overall • 2-0 in Fort Collins • 0-0 in Fort Collins	Boise State					L						
12/18/9 L 51-54 Fort Collins 1/13/79 L 55-97 Bouldet 4-0 Overall -4-0 Overall 1/12/19 L 68-67 Boise 11/16/79 L 48-112 Bouldet 7-24 Fort Collins 2/0 In Fort Collins 2/16/7 1/12/0 In Fort Collins 1/12/0 In Fort Collins 1/12/0 In Fort Collins 1/12/0 In Fort Collins 1/10 In Fort Collins	 5-3 Overall 	0-11 0	d in Daire	0 d Neutral				Fort Collins				÷
11/2/91 L 68-87 Boise 11/16/79 L 48-112 Boiles 2-0 in Fort Collins< 2-0 in Honolulu -0-0 Neutral										1		
2/14/12 W 67-58 Fort Collins 12/19/81 L 7-79 Boulder 1/16/97 W 84-73 Fort Collins 3/7/12 L 68-63 Las Vegas 31/36 L 61-70 Boulder 2/15/97 W 71-64 Honolulu 1/30/13 W 72-60 Fort Collins 12/2/82 L 60-72 Fort Collins 11/29/13 W 65-60 Honolulu 2/19/74 W 71-51 Boilee 12/2/82 L 60-72 Fort Collins 1-10 Normal +0-0 Neutral 2/17/78 L 53-66 Noutler 12/2/82 E 64-75 Fort Collins 1-10 Normal +0-0 Neutral 2/10/78 L 53-66 Fort Collins 19/98 L 63-77 Fort Collins 1-10 Normal +0-0 Neutral 2/17/78 L 62-73 Provo 12/20/88 L 67-77 Boulder 1-10 Normal +0-0 Neutral 1/20/77 L 62-73 <td>11/29/91</td> <td></td> <td>68-87</td> <td>Boise</td> <td>11/16/79</td> <td></td> <td>48-112</td> <td>Boulder</td> <td> 2-0 in Fort </td> <td>Collins • 2</td> <td></td> <td></td>	11/29/91		68-87	Boise	11/16/79		48-112	Boulder	 2-0 in Fort 	Collins • 2		
1/30/13 W 57-56 Boilde 11/20/82 L 49-78 Boulder 11/20/13 W 65-60 Honolulu 2/19/14 W 72-60 Fort Collins 11/20/82 L 60-72 Fort Collins Hinois State +1-0 Overall 11/2/37 W 65-60 Honolulu 2/19/74 W 71-51 Boilder 11/20/82 L 60-72 Fort Collins +1-0 Overall +1-0 Overall +1-0 Overall +1-0 Overall +1-0 Overall 11/2/37 W 76-61 Fort Collins -57-65 Boulder +1-0 Overall 11/2/37 W 76-61 Fort Collins +1-0 Overall 11/2/37 W 76-61 Fort Collins +1-0 Overall +1-0 Overall 11/2/37 W 76-61 Fort Collins +1-0 Overall +1-0 Overall <td></td> <td></td> <td></td> <td>Fort Collins</td> <td></td> <td></td> <td></td> <td></td> <td></td> <td></td> <td></td> <td></td>				Fort Collins								
3/2/13 W 72-60 Fort Collins 12/2/82 L 56-90 Boulder 2/19/14 W 71-51 Bois 12/2/82 L 60-92 Fort Collins 1-0 Overall *22-51 Overall 1/7/83 L 60-92 Boulder +1-0 Overall +1-0 Overall *22-51 Overall 1/7/83 L 60-92 Boulder +1-0 Overall +1-0 Overall +1-0 Overall 2/16/76 L 53-60 Provo 12/10/85 L 61-98 Boulder +1-0 Overall +1-0 Overall +1-0 Overall 2/10/76 L 53-60 Provo 12/30/88 L 47-74 Fort Collins +1-0 In Fort Collins -0-0 in Springfield -0-0 Neutral 2/10/78 L 62-43 Provo 12/30/88 L 47-74 Fort Collins +1-0 In Fort Collins -0-0 in Springfield -0-0 Neutral 2/10/78 L 62-43 Provo 12/30/88 L 47-74 Fort Collins +1-0 In Fort Collins -0-0 in Springfield -0-0 Neutral 2/17/78 L 62-79 Provo 12/30/88 L	3/7/12			Las Vegas	3/13/82		61-70				71-64	
2/19/14 W 71-51 Boise 12/8/82 L 60-72 Fort Collins Illinois State BYU									11/29/13	vv	00-00	Honolulu
BYU 11/08/4 W 63-48 Fort Collins 1-0-0 in Fort Collins		Ŵ			12/8/82	L	60-72	Fort Collins	Illinois State			
+22-51 Overall 12/5/84 W 61-56 Fort Collins 11/23/13 W 76-61 Fort Collins 21/14/5 L 53-60 Provo 12/11/85 L 61-58 Boulder +1-0 InFort Collins Hissouri State 21/077 L 54-58 Fort Collins 1/3/88 L 47-74 Fort Collins +1-0 In Fort	BYU								 1-0 Overall 0-0 in Fort 	I Collins • 1	I-0 in Norm	al • 0-0 Neutral
2/14/75 L 53-60 Provo 12/10/86 L 64-75 Fort Collins Missouri State 1/20/77 L 54-58 Fort Collins 1/3/88 L 47-74 Fort Collins 1-10 in Fort Collins 1-0 in Fort Collins <td< td=""><td> 22-51 Over </td><td>all</td><td></td><td></td><td>12/5/84</td><td>W</td><td>61-56</td><td>Fort Collins</td><td></td><td></td><td></td><td>Fort Collins</td></td<>	 22-51 Over 	all			12/5/84	W	61-56	Fort Collins				Fort Collins
26/76 L 54-58 Fort Collins 19/88 L 59-82 Boulder +1-00 menall 2/10/78 L 62-93 Provo 12/30/88 L 67-138 i-10 in Fort Collins 1-00 in Springfield +0-0 Neutral 2/10/78 L 62-93 Provo 12/30/88 L 67-13 Boulder i-10 in Fort Collins 3/14/99 W 86-70 Fort Collins 2/17/90 L 67-138 Provo 11/26/91 L 50-77 Boulder Newada 1/23/081 L 71-85 Provo 11/20/92 C 69-90 Fort Collins -2-0 Neutral 1/2/8/81 L 71-85 Provo 11/28/01 W 88-80 Fort Collins 1/2/199 6-10 verall -2-0 Neutral 1/2/6/82 L 67-88 Provo 12/2/03 L 74-85 Boulder 1/1/1/100 W 70-48 Reno 1/2/0/83 L 61-89 Portot Collins 1/2/2/03 L			• 6-28 in P 53-60	rovo • 2-6 Neutral Provo					Missouri Sta	ate		
2/10/78 L 62-93 Provo 12/30/8 L 61-91 Boulder 1-0, 1-0 Ft Collins 2/17/79 L 72-101 Fort Collins 17/36 S77.1 Fort Collins 3/14/99 W 86-70 Fort Collins 1/19/80 L 67-138 Provo 11/26/91 L 50-77 Boulder Navata 1/23/81 L 71-85 Provo 11/30/93 L 55-75 Boulder *3-01 fort Collins -3-1 in Reno •0-0 Neutral 1/28/81 L 71-87 Fort Collins 12/10/92 L 51-66 Boulder 1-1/96 L 41-69 Reno 2/6/82 L 67-88 Provo 12/2/00 W 72-70 Boulder 1/1/8/06 W 70-48 Reno 1/20/83 L 61-98 Prot Collins 12/12/02 L 51-65 Boulder 1/18/10 W 70-48 Reno 1/20/84 L 75-77 Proto Collins 12/2	2/6/76	L	54-58	Fort Collins	1/9/88	L	59-82	Boulder	 1-0 Overal 	1		
2/17/79 L 72-101 Fort Collins 15/91 W 57-51 Fort Collins 37/499 W 86-70 Fort Collins 2/15/90 W 86-83 Fort Collins 12/10/92 L 69-90 Fort Collins Nevada 2/15/90 W 86-83 Fort Collins 12/10/92 L 69-90 Fort Collins Nevada 1/23/81 L 71-85 Provo 11/30/03 55-75 Boulder 19/86 L 41-69 Reno 2/6/82 L 67-88 Provo 11/20/01 W 81-69 Fort Collins 12/10/85 W 60-49 Reno 2/6/82 L 67-88 Provo 11/20/01 W 81-69 Fort Collins 12/10/01 W 84-57 Fort Collins 2/17/83 L 61-76 Provo 12/2/00 L 51-56 Boulder 1/2/01 W 45-57 Fort Collins 3/3/44 L 55-71 Boulder	1/20/77 2/10/78		54-79 62-93		12/30/88				• 1-0 in Fort	Collins • ()-0 in Spring	gfield • 0-0 Neutral
2/15/80 W 86-83 Fort Collins 12/10/20 L 69-90 Fort Collins Newada 1/23/81 L 71-85 Provo 11/30/03 55-75 Boulder *5-10/evall *5-10/evall 1/7/82 W 88-80 Fort Collins 12/19/9 W 72-87 Fort Collins *3-1 in Reno •0-0 Neutral 1/7/82 W 88-80 Fort Collins 12/19/09 W 72-87 Boulder 1/9/86 L 41-69 Reno 2/6/82 L 67-88 Provo 11/28/01 W 81-69 Fort Collins 12/10/07 W 84-87 Reno 2/17/83 L 61-79 Provo 12/28/04 L 77-83 Boulder 2/7/31 W 55-50 Fort Collins 2/2/84 L 60-77 Provo 12/28/04 S1-56 Boulder 1/29/14 W 71-64 Fort Collins 1/27/84 L 55-77 Boulder 1/29/14 W </td <td>2/17/79</td> <td>L</td> <td>72-101</td> <td>Fort Collins</td> <td>1/5/91</td> <td>W</td> <td>57-51</td> <td>Fort Collins</td> <td></td> <td></td> <td>86-70</td> <td>Fort Collins</td>	2/17/79	L	72-101	Fort Collins	1/5/91	W	57-51	Fort Collins			86-70	Fort Collins
1/23/81 L 71-85 Provo 11/30/93 L 55-75 Boulder +5-10 wenall 1/27/82 W 88-80 Fort Collins 12/190 W 73-67 Fort Collins +3-01 in Reno • 0-0 Neutral 1/7/82 W 88-80 Fort Collins 12/6/00 W 72-70 Boulder 11/8/6 L 41-69 Reno 0.049 1/20/83 L 61-89 Fort Collins 12/12/02 L 51-65 Boulder 11/8/00 W 70-48 Reno 0.049 Reno 2/17/83 L 60-77 Provo 12/2/03 T-4-81 Fort Collins 12/3/11W 84-57 Fort Collins 2/2/84 L 60-77 Provo 12/2/03 T-4-81 Fort Collins 3/3/1W 53-51 Reno 1/3/084 L 55-77 (ct) Collins 11/2/006 L 51-56 Boulder 1/2/9/14 W 71-64 Fort Collins 1/2/7/84 L 65-76 Tempe 11/19/06 L 51-56 Boulder 1/29/14 <t< td=""><td></td><td></td><td></td><td></td><td></td><td></td><td></td><td></td><td>Nevada</td><td></td><td></td><td></td></t<>									Nevada			
17/82 W 88-80 Fort Collins 12/6/00 W 72-70 Boulder 11/9/66 L 41-69 Reno 2/6/82 L 67-88 Provo 11/12/80/1 W 81-69 Fort Collins 12/12/02 L 51-65 Boulder 11/18/00 W 70-48 Reno 2/17/83 L 61-89 Fort Collins 12/12/02 L 51-65 Boulder 11/18/00 W 70-48 Reno 2/17/83 L 62-79 Provo 12/2/03 T-7+83 Boulder 12/6/13 W 59-50 Fort Collins 2/2/84 L 60-77 Provo 12/2/06 L 51-56 Boulder 1/29/14 W 71-64 Fort Collins 12/2/04 L 75-76 Corvalis 11/29/06 L 51-36 Boulder 1/29/14 W 71-64 Fort Collins 12/2/05 L 63-93 Pouvo 11/19/08 L 63-93 B	1/23/81	L	71-85	Provo	11/30/93	L	55-75	Boulder	 5-1 Overall 	I.		
2/6/82 L 67-88 Provo 11/28/01 W 81-69 Fort Collins 12/1/155 W 60-49 Reno 1/20/83 L 61-89 Fort Collins 12/1/20/2 51-65 Boulder 11/18/00 W 70-48 Reno 2/17/83 L 62-79 Provo 12/20/2 L 51-65 Boulder 12/8/14 W 54-50 Fort Collins 2/17/84 L 62-77 Provo 12/20/2 K 86-83 Fort Collins 39/13 W 53-51 Reno 11/30/04 L 55-76 Corvalis 11/29/06 L 51-36 Boulder 1/29/14 W 71-64 Fort Collins 12/7/84 L 63-93 Provo 11/19/14 47-83 Boulder New Mexico 2/2/85 L 63-84 Fort Collins 12/2/10 L 49-73 Boulder *02-11 in Fort Collins *1-22 in Albuquerque *1-6 Neutral 2/2/2/86 L 75-98												
1/20/83 L 61+89 Fort Collins 12/12/02 L 51+65 Boulder 11/18/00 W 70-48 Reno 2/17/83 L 62-79 Provo 12/2/03 T/4-81 Fort Collins 12/3/11 W 84-57 Fort Collins 2/2/84 L 60-77 Provo 12/2/03 L 74-81 Fort Collins 12/3/14 W 55-50 Fort Collins 2/2/84 L 60-77 Provo 12/2/04 L 77-83 Boulder 12/9/14 W 55-51 Reno 1/20/04 L 55-76 Corvalis 11/20/06 L 51-36 Boulder New Mexico 1/26/05 L 63-99 Provo 11/19/08 L 63-93 Boulder *20-90 Port Collins *2/2/07 L 49-73 Boulder *20-11 nFort Collins *20-90 12/0/11 L 53-72 Fort Collins *20-11 nFort Collins *2/2/17 L 64-84									12/1/95			
2/2/84 L 60-77 Provo 12/8/04 L 77-83 Boulder 2/8/13 W 59-50 Fort Collins 3/3/84 L 75-77 (ct) Fort Collins 11/3/005 W 86-83 Fort Collins 3/9/14 W 53-51 Reno 11/3/045 L 61-76 Tampa 21/107 L 47-82 Fort Collins 3/9/14 W 71-64 Fort Collins 12/8/65 L 63-99 Provo 11/19/08 L 63-93 Boulder New Mexico 22/18/5 L 66-84 Fort Collins 12/2/10 L 49-73 Boulder New Mexico 2/18/66 L 55-93 Fort Collins 12/2/11 L 53-72 Fort Collins 1/2/175 W 47-69 Aport Collins 2/12/87 L 67-84 Provo 12/2/12 L 46-72 Boulder 1/2/175 K 47-69 Aport Collins 2/12/87 L <td< td=""><td>1/20/83</td><td>L</td><td>61-89</td><td>Fort Collins</td><td>12/12/02</td><td>L</td><td>51-65</td><td>Boulder</td><td>11/18/00</td><td>W</td><td>70-48</td><td>Reno</td></td<>	1/20/83	L	61-89	Fort Collins	12/12/02	L	51-65	Boulder	11/18/00	W	70-48	Reno
3/3/84 L 75-77 (ot) Fort Collins 11/30/06 W 86-83 Fort Collins 3/9/13 W 55-51 Reno 11/30/84 L 55-76 Corvalits 11/29/06 51-56 Boulder 1/29/14 W 71-64 Fort Collins 12/7/84 L 61-76 Tempa 12/1/07 L 47-82 Fort Collins 1/29/14 W 71-64 Fort Collins 1/26/85 L 66-84 Fort Collins 12/1/19/108 L 63-93 Boulder -20-11 In Fort Collins • 11-22 In Albuquerque • 1-6 Neutral 2/15/86 L 55-93 Provo 12/5/12 L 46-72 Boulder -20-11 In Fort Collins • 12-21 Albuquerque • 1-6 Neutral 2/15/87 L 67-84 Provo 12/5/12 L 46-72 Boulder 1/15/76 L 47-69 Fort Collins • 2/2/77 L 60-86 Albuquerque • 1-6 Neutral 2/16/88 L 73-75 Provo 12/2/712												
12/7/84 L 61-76 Tempe 12/1/07 L 47-82 Fort Collins 12/26/85 L 63-99 Provo 11/19/08 L 63-98 Boulder New Mexico 2/15/86 L 55-93 Fort Collins 12/11/09 W 69-61 Fort Collins *22-39 Overall *22-39 Overall 2/15/86 L 55-93 Fort Collins 12/11/09 W 69-61 Fort Collins *22-39 Overall *20-11 in Fort Collins *12-22 in Albuquerque *1-6 Neutral 2/12/87 L 67-84 Provo 11/20/11 L 53-72 Fort Collins 1/24/75 W 55-52 Albuquerque *1-6 Neutral 2/12/87 L 67-84 Provo 11/20/11 L 53-63 Fort Collins 1/24/75 W 55-52 Albuquerque *1-6 Neutral 2/18/88 L 73-75 Provo 2/17/81 L 60-86 Albuquerque *1/27/89 2/17/81 L 60-87 Fort Collins 1/1/280 L 6	3/3/84	L	75-77 (0	ot) Fort Collins	11/30/05	W	86-83	Fort Collins	3/9/13	W	53-51	Reno
1/26/85 L 63-99 Provo 1/1/19/08 L 63-93 Boulder New Mexico 22/18/5 L 66-84 Fort Collins 12/1/109 W 69-61 Fort Collins *32-99 Overall <							01-06 47-82		1/29/14	W	/1-64	Fort Collins
2/15/86 L 55-93 Fort Collins 12/8/10 L 49-73 Boulder -20-11 in Fort Collins - 11-22 in Albuquerque - 1-6 Neutral 2/28/6 L 75-98 Provo 11/20/11 L 53-72 Fort Collins 12/8/10 L 49-73 Boulder -20-11 in Fort Collins - 11-22 in Albuquerque - 1-6 Neutral 2/28/6 L 67-94 Provo 12/6/12 L 46-72 Boulder 1/15/76 L 47-69 Fort Collins 3/5/87 L 62-72 Fort Collins 1/2/11 L 59-63 Fort Collins 2/2/77 L 69-66 Albuquerque 2/18/88 L 73-75 Provo Colorado School of Mines 2/2/78 L 50-85 Fort Collins 1/27/9 L 68-88 Fort Collins -4-0 Verall 1/12/80 L 61-79 Anbuquerque 2/10/90 W 87-72 Provo 12/9/78 W 72-29 Golden -0.0 Neutral 2/8/80 L 65-61	1/26/85	L	63-99	Provo	11/19/08	L	63-93	Boulder	New Mexico)		
2/22/86 L 75-98 Provo 11/20/11 L 53-72 Fort Collins 17/4/75 W 55-52 Albuquerque 2/12/87 L 67-84 Provo 12/5/12 L 46-72 Boulder 1/15/76 L 47-69 Fort Collins 35/87 L 62-72 Fort Collins 11/12/13 L 59-63 Fort Collins 12/5/76 L 47-69 Fort Collins 2/6/88 L 73-75 Provo Colorado School of Mines 2/2/178 L 50-85 Fort Collins 1/1/2/13 L 50-87 Fort Collins 1/1/2/13 L 60-81 Albuquerque 1/1/2/13 L 60-79 Port Collins 1/1/2/13 L 60-61 1/1/2/180 L 61-79 Fort Collins 1/2/2/80 L	2/21/85 2/15/86		66-84 55-93		12/11/09 12/8/10		69-61 49-73	Fort Collins Boulder	 32-39 Ove 20-11 in Fr 	rall ort Collins	• 11-22 in 4	Abuquerque • 1-6 Neutral
3/5/87 L 62-72 Fort Collins 1/1/2/13 L 59-63 Fort Collins 2/2/178 L 69-86 Albuquerque 2/0/88 2/6/88 L 73-75 Provo 2/7/78 L 50-85 Fort Collins 2/16/88 W 74-53 Fort Collins Colorado School of Mines 2/9/78 L 49-78 Albuquerque 1/27/89 L 68-88 Provo -4-0 Overall 1/12/13 2/8/79 L 49-78 Albuquerque 1/27/89 L 68-88 Provo -4-0 Overall 1/12/13 1/12/13 L 50-85 Fort Collins 3/7/89 W 97-76 Fort Collins -2-0 Order olins •2-0 Golden • 0-0 Neutral 2/8/70 L 61-79 Fort Collins 2/10/90 W 87-72 Provo 12/9/78 W 72-29 Golden 2/1/4/81 W 66-61 Albuquerque 2/23/90 W 80-75 (ot) Fort Collins 12/9/78 W 72-29	2/22/86	L	75-98	Provo	11/20/11	L	53-72	Fort Collins	1/24/75	W	55-52	Albuquerque
2/6/88 L 73-75 Provo 2/7/78 L 50-85 Fort Collins 2/18/88 W 74-53 Fort Collins Colorado School of Mines 2/9/78 L 50-85 Fort Collins 1/27/89 L 68-88 Provo +4-0 Verall 1/12/80 L 61-79 Fort Collins 3/7/89 W 97-76 Fort Collins *2-0 Golden •0-0 Neutral 2/8/08 L 65-91 Albuquerque 2/10/90 W 87-72 Provo 1/29/78 W 72-29 Golden 2/14/81 W 66-61 Albuquerque 2/23/90 W 86-75 (ot) Fort Collins 1/2/77 W 65-49 Fort Collins 1/2/2/81 W 66-61 Albuquerque 2/23/91 U 60-75 (ot) Fort Collins 1/2/779 W 1/3 Fort Collins 1/2/2/82 W 85-86 Albuquerque 2/23/91 L 60-74 Provo 1/15/80 W 99-64 <t< td=""><td></td><td></td><td></td><td></td><td></td><td></td><td></td><td></td><td></td><td></td><td></td><td></td></t<>												
2/18/88 W 74-53 Fort Collins Colorado School of Mines 29/97 L 49-78 Albuquerque 1/27/89 L 68-88 Provo -4-0 Overall 1/12/80 L 61-79 Fort Collins 3/7/89 W 97-76 Fort Collins -2-0 Fort Collins 2/2/30 L 66-81 Albuquerque 2/10/90 W 87-72 Provo 12/2/78 W 72-29 Golden 2/14/81 W 66-61 Albuquerque 2/23/90 W 86-64 Fort Collins 1/2/77 W 62-49 Fort Collins 1/2/481 W 66-58 Fort Collins 1/2/301 W 80-75 (ot) Fort Collins 1/2/77 W 121-39 Fort Collins 1/2/8/2 W 83-58 Albuquerque 2/23/91 L 60-74 Provo 1/15/80 W 99-64 Golden 2/12/83 W 70-57 Fort Collins 1/18/92 L 77-83 Fort Co	2/6/88	L	73-75	Provo				i dit oblills	2/7/78	L	50-85	Fort Collins
37/89 W 97-76 Fort Collins *2-0 Fort Collins *2-0 Eort Collins *2-							ines				49-78	
2/23/90 W 86-64 Fort Collin 1/9/79 W 65-49 Fort Collins 2/24/81 W 66-58 Fort Collins 1/25/91 W 80-75 (ot) Fort Collins 12/7/79 W 121-39 Fort Collins 1/28/82 W 83-58 Albuquerque 2/23/91 L 60-74 Provo 1/15/80 W 99-64 Golden 2/13/82 L 54-57 Fort Collins 1/18/92 L 77-83 Fort Collins 2/12/83 W 70-57 Fort Collins	3/7/89	W	97-76	Fort Collins	 2-0 Fort C 	ollins • 2-0			2/8/80	L	65-81	Albuquerque
1/25/91 W 80-75 (ot) Fort Collins 1/27/79 W 121-39 Fort Collins 1/28/82 W 83-58 Albuquerque 2/23/91 L 60-74 Provo 1/15/80 W 99-64 Golden 2/13/82 L 54-57 Fort Collins 1/18/92 L 77-83 Fort Collins 2/12/83 W 70-57 Fort Collins	2/10/90			Provo								
2/23/91 L 60-74 Provo 1/15/80 W 99-64 Golden 2/13/82 L 54-57 Fort Collins 1/18/92 L 77-83 Fort Collins 2/12/83 W 70-57 Fort Collins	1/25/91	W	80-75 (0	ot) Fort Collins	12/7/79	W	121-39	Fort Collins	1/28/82	W	83-58	Albuquerque
	2/23/91	L	60-74 `	Provo	1/15/80		99-64			L	54-57	Fort Collins
······································												

							S	ERIES VS	5. 2014 [.]	-15 OPPONE	ENTS 🚳
12/4/83	L	64-95	Berkeley	2/25/12	W	68-65	Fort Collins	2/21/83	L	81-84	Logan
2/9/84	W	64-54	Fort Collins	1/13/13	L	44-48	Fort Collins	1/21/84	W	65-45	Fort Collins
3/10/84 2/9/85	L W	54-68 70-56	Albuquerque Fort Collins	2/13/13 1/2/14	L W	44-60 64-61	San Diego San Diego	1/23/85 2/23/85	L W	71-79 76-69	Logan Fort Collins
3/7/85	L	65-71	Albuquerque	2/1/14	Ŵ	95-48	Fort Collins	1/23/86	Ŵ	74-73	Fort Collins
2/8/86	W	75-60	Albuquerque					2/20/86	W	71-62	Logan
3/6/86 2/7/87	L	42-53 57-49	Fort Collins Fort Collins	San José St • 7-2 Overal	ate			2/14/87 3/7/87	W	67-51 73-45	Logan
2/26/87	L	49-60	Albuquerque	 4-0 in Fort 	Collins • 2	2-2 in San Jo	ose • 1-0 Neutral	3/7/07 1/15/14	W	88-78	Fort Collins Fort Collins
1/23/92	W	83-57	Albuquerque	1/5/85	W	68-55	Missoula	2/12/14	W	100-75	Logan
2/22/92	W	93-52	Fort Collins	1/25/97	W	88-62	San Jose	3/11/14	W	72-67	Las Vegas
2/4/93 3/6/93	W	73-48 73-74	Fort Collins Albuquerque	2/20/97 1/22/98	W	80-55 70-56	Fort Collins San Jose	Wyoming			
1/13/94	Ŵ	59-54	Fort Collins	2/21/98	Ŵ	108-56	Fort Collins	Wyoming • 44-45 Ove	erall		
2/25/94	W	74-47	Albuquerque	12/10/05	L	66-78	San Jose	 23-18 in F 	Fort Collins	• 16-24 in Laram	
1/12/95 2/25/95	W	71-63 65-58	Albuquerque Fort Collins	12/9/06 1/8/14	W	76-57 101-60	Fort Collins Fort Collins	1/29/74 3/1/75	W	69-46 40-39	Laramie Fort Collins
1/11/96	Ŵ	74-45	Fort Collins	3/4/14	Ľ	65-64	San Jose	12/12/76	Ľ	40-50	Fort Collins
2/22/96	W	71-59	Albuquerque					2/21/76	W	48-38	Laramie
3/9/96 1/8/98	W	72-63 66-63	Albuquerque Albuquerque	 South Dakot 2-0 Overal 				12/18/76 2/12/77	W	70-58 52-55	Laramie Fort Collins
2/8/98	Ŵ	83-72	Fort Collins)-0 in Rapid	City • 0-0 Neutral	12/5/77	Ŵ	87-75	Laramie
3/6/98	L	60-76	Las Vegas	1/4/13	W	97-53	Fort Collins	2/25/78	L	74-89	Fort Collins
1/29/00 2/26/00	W	79-51 59-67	Fort Collins	12/14/13	W	67-47	Fort Collins	2/28/79 1/25/80	L	62-74 83-93	Fort Collins
1/27/01	Ŵ	65-58	Albuquerque Fort Collins	TCU				2/23/80	L	74-88	Laramie Fort Collins
2/22/01	Ë	68-72	Albuquerque	 4-13 Overa 	dl			1/6/81	W	78-73	Laramie
3/9/01	W	70-65	Las Vegas				forth • 0-0 Neutral	1/17/81	W	86-59	Fort Collins
1/31/02 3/2/02	L W	50-56 58-54	Albuquerque Fort Collins	12/11/93 1/14/99	W	92-69 89-76	Fort Collins Fort Worth	2/21/81 1/2/82	W	69-54 68-81	Laramie Laramie
1/25/12	Ŵ	61-54	Fort Collins	2/11/99	Ŵ	89-66	Fort Collins	2/27/82	Ŵ	63-62	Fort Collins
2/22/12	L	53-45	Albuquerque	1/21/06	L	63-73	Fort Collins	2/5/83	W	65-54	Fort Collins
1/23/03 2/22/03	W	66-53 54-74	Fort Collins Albuquerque	2/22/06 1/6/07	L	57-83 36-86	Fort Worth Fort Worth	3/5/83 1/28/84	W	85-65 59-57	Laramie Laramie
3/14/03	L.	54-74 51-65	Las Vegas	2/7/07	L	67-85	Fort Collins	2/25/84	W	66-55	Fort Collins
2/5/04	W	72-57	Fort Collins	1/19/08	L	52-70	Fort Worth	2/2/85	W	59-57	Fort Collins
3/6/04	L	52-59	Albuquerque	2/20/08	L	41-76	Fort Collins	3/2/85	W	51-47	Laramie
2/5/05 3/3/05	L	49-75 63-71	Albuquerque Fort Collins	1/7/09 2/7/09	L	53-74 59-71	Fort Collins Fort Worth	2/2/86 3/1/86	W	68-64 64-73	Fort Collins Laramie
1/7/06	Ľ	57-73	Fort Collins	1/27/10	Ĺ	51-78	Fort Worth	1/27/87	Ĺ	49-57	Laramie
2/8/06	L	51-85	Albuquerque	2/27/10	L	61-73	Fort Collins	2/21/87	L	59-77	Fort Collins
1/13/07 2/14/07	L	42-73 66-77	Fort Collins Albuquerque	1/15/11 2/16/11	L	40-66 53-61	Fort Worth Fort Collins	1/30/88 3/5/88	W	60-51 45-61	Fort Collins Laramie
2/6/08	Ľ	47-74	Fort Collins	1/14/12	Ĺ	71-79	Fort Worth	2/11/89	Ŵ	63-53	Fort Collins
3/8/08	L	45-76	Albuquerque	2/11/12	W	61-59	Fort Collins	2/25/89	L	56-73	Laramie
3/14/08	L	41-65	Las Vegas	LINUA				2/3/90	L	54-63	Fort Collins
1/28/09 2/28/09	L	68-76 56-78	Fort Collins Albuguergue	UNLV • 24-16 Ove	rall			2/17/90 3/8/90	L	76-81 (ot) 65-78	Laramie Salt Lake City
3/11/09	L	48-62	Las Vegas	 14-5 in For 	t Collins •	10-11 in La	s Vegas • 0-0 Neutral	1/19/91	L	52-70	Laramié
1/23/10	W	67-60	Fort Collins	12/30/84	L	50-60	Fort Collins	2/16/91	L	64-71	Fort Collins
2/24/10 3/9/10	L	50-65 54-67	Albuquerque Las Vegas	1/4/97 1/30/97	Ŵ	68-52 89-55	Las Vegas Fort Collins	2/1/92 2/29/92	L	60-78 57-117	Fort Collins Laramie
1/12/11	Ŵ	71-60	Fort Collins	1/3/98	W	90-50	Fort Collins	1/16/93	L	69-83	Laramie
2/12/11	L.	53-86	Albuquerque	1/29/98	W	91-75	Las Vegas	2/13/93	W	70-58	Fort Collins
1/23/13 2/23/13	L	54-68 56-71	Fort Collins Albuguergue	1/30/99 2/25/99	W	91-55 75-68	Fort Collins Las Vegas	2/19/94 3/5/94	L	48-82 67-70 (ot)	Laramie Fort Collins
1/5/14	Ŵ	62-50	Fort Collins	3/3/99	Ŵ	71-67	Las Vegas	1/20/95	Ŵ	59-52	Fort Collins
1/25/14	W	62-57	Albuquerque	2/3/00	W	81-79	Las Vegas	3/2/95	L	61-71	Laramie
San Diego S	State			3/2/00 2/1/01	L W	68-84 69-62	Fort Collins Las Vegas	1/20/96 3/3/96	W	83-66 76-59	Laramie Fort Collins
• 20-27 Ove	erall			3/3/01	Ŵ	72-61	Fort Collins	1/11/97	Ŵ	75-61	Laramie
			Diego • 2-1 Neutral	1/19/02	W	62-57	Fort Collins	2/6/97	L	65-66	Fort Collins
1/31/91 2/28/91	L W	50-73 73-69 (ot)	San Diego Fort Collins	2/14/02 3/8/02	L	59-71 58-72	Las Vegas Las Vegas	1/24/98 2/19/98	W	99-67 62-43	Fort Collins Laramie
1/25/92	Ë	62-101	San Diego	2/8/03	Ľ	71-90	Las Vegas	1/23/99	Ŵ	93-67	Laramie
2/20/92	L	74-82	Fort Collins	3/5/03	W	74-36	Fort Collins	2/20/99	W	101-68	Fort Collins
1/28/93	L	59-82 60-64	San Diego	1/22/04 2/21/04	L W	87-92 79-65	Las Vegas Fort Collins	1/15/00 2/11/00	W	86-69 89-48	Fort Collins
2/27/93 1/27/94	Ĺ	47-53	Fort Collins Fort Collins	2/21/04 1/22/05	W	79-65 69-66	Fort Collins	3/8/00	W	89-48 79-57	Laramie Las Vegas
2/6/94	L	50-84	San Diego	2/17/05	L	58-71	Las Vegas	1/13/01	W	76-51	Laramie
3/12/94	L	47-51	Salt Lake City	1/18/06	L	62-67	Fort Collins	2/10/01	W	69-49	Fort Collins
1/28/95 2/2/95	L	46-56 51-73	Fort Collins San Diego	2/18/06 2/1/07	L	57-74 57-46	Las Vegas Las Vegas	3/7/01 1/25/02	W	70-59 57-49	Las Vegas Fort Collins
2/1/96	Ŵ	66-58	Fort Collins	3/3/07	Ē	63-58	Fort Collins	2/23/02	W	64-62 (ot)	Laramie
2/8/96	L	64-66	San Diego	1/9/08	L	55-57	Las Vegas	2/1/03	L	64-69 (ot)	Laramie
3/8/96 1/18/97	W	64-58 53-70	Albuquerque Fort Collins	2/9/08 3/11/08	L	68-76 68-49	Fort Collins Las Vegas	2/28/03 3/12/03	W	73-51 59-56	Fort Collins Las Vegas
2/13/97	Ĺ	53-61	San Diego	1/14/09	W	70-69	Las Vegas	3/23/03	W	73-64	Fort Collins
2/5/00	L	58-68	San Diego	2/14/09	W	85-55	Fort Collins	1/30/04	L	53-58	Laramie
3/4/00	L	51-58	Fort Collins	1/20/10	W	66-65(ot) Las Vegas	2/27/04	W	60-49	Fort Collins
2/3/01 3/1/01	W	55-54 81-67	San Diego Fort Collins	2/20/10 1/18/11	W	65-49 68-63	Fort Collins Fort Collins	3/10/04 1/28/05	L	61-67 61-51	Denver Fort Collins
1/17/02	W	58-49	Fort Collins	2/19/11	L	60-72	Las Vegas	2/24/05	L	45-68	Laramie
2/16/02	W	69-60	San Diego	2/1/12	W	74-62	Fort Collins	1/25/05	L	80-87 (ot)	Laramie
2/6/03 3/7/03	L W	47-60 81-49	San Diego Fort Collins	2/29/12 1/20/13	L	53-48 50-63	Las Vegas Las Vegas	2/25/06 1/25/07	L	81-87 66-78 (ot)	Fort Collins Fort Collins
1/24/04	L	55-58	San Diego	2/20/13	Ŵ	62-44	Fort Collins	2/25/07	Ĺ	37-72	Laramie
2/19/04	W	65-56	Fort Collins	2/5/14	W	66-48	Las Vegas	1/26/08	L	55-68	Fort Collins
1/20/05	W	63-50	Fort Collins	2/26/14	W	84-64	Fort Collins	2/27/08	L	46-68	Laramie
2/19/05 1/5/06	W	56-49 68-65	San Diego Fort Collins	Utah State				1/24/09 2/25/09	L	61-64 62-71	Fort Collins Laramie
2/4/06	W	68-55	San Diego		ll			3/10/09	Ŵ	64-56	Las Vegas
4/7/06	W	69-58	Denver	 7-4 in Fort 	Collins • 4	1-4 in Logan	• 2-1 Neutral	1/5/10	L	61-64	Fort Collins
1/20/07 2/22/07	L	66-78(ot) 67-56	San Diego Fort Collins	1/17/75 3/x/75	L	49-56 45-61	Fort Collins Flagstaff	2/6/10 1/5/11	L	52-69 43-83	Laramie Laramie
1/30/08	L	52-86	San Diego	2/27/76	L	43-61	Logan	2/5/11	L	43-03 55-74	Fort Collins
3/1/08	Ē	56-76	Fort Collins	2/18/77	L	64-65	Fort Collins	1/21/12	W	62-58	Fort Collins
1/31/09	L	61-62	San Diego	2/18/78	L	51-91	Fort Collins	2/18/12	L	66-62 (ot)	Laramie
3/4/09 1/30/10	L	66-68 38-59	Fort Collins San Diego	2/23/79 2/29/80	L	59-99 75-84	Logan Fort Collins	2/2/13 3/6/13	L	67-82 65-51	Laramie Fort Collins
3/3/10	L	54-73	Fort Collins	11/20/81	W	92-77	Logan	3/14/13	L	58-60	Las Vegas
2/2/11	W	56-51	San Diego	2/9/82	W	78-55	Fort Collins	2/22/14	L	75-49	Laramie
3/5/11 1/28/12	W	66-51 57-66	Fort Collins San Diego	3/14/82 1/12/83	W	89-75 78-57	Boulder Fort Collins	3/7/14 3/14/14	W	58-46 95-92 (3ot)	Fort Collins Las Vegas
	-	2. 00	San Diogu				000013			(500)	200 10900



ALL-TIME SERIES RECORDS

Team	All	Н	Α	Ν	Team
Air Force	41-11	21-3	19-6	1-2	James N
Akron	1-0	1-0	0-0	0-0	Kansas
Alabama	0-1	0-0	0-0	0-1	LaSalle
Arizona	2-6	2-3	0-3	0-0	Long Be
Arizona State	2-8	2-3	0-4	0-1	Louisvill
Austin Peay State	1-0	0-0	0-0	1-0	Loyola N
Baylor	2-2	2-1	0-1	0-0	Marquet
Biola	1-0	0-0	0-0	1-0	Marylan
Boise State	5-3	3-1	2-1	0-1	Maryville
Boston College	0-2	0-1	0-1	0-0	Mesa Co
Bowling Green	0-2	0-1	0-1	0-0	Metro S
BYU	22-51	14-18	6-27	2-6	Michiga
Brown	1-0	1-0	0-0	0-0	Michiga
Butler	1-0	0-0	0-0	1-0	Minneso
California	2-4	1-0	0-3	1-1	Missour
CSU-Bakersfield	2-0	2-0	0-0	0-0	Missour
Cal Poly	1-0	1-0	0-0	0-0	UMKC
Cal State Fullerton	1-2	1-1	0-0	0-1	Missour
Cal State LA	2-1	0-1	1-0	1-0	Montana
Cal State Northridge	2-0	1-0	1-0	0-0	Montana
Chattanooga	0-1	0-0	0-0	0-1	Moorhea
Chico State	1-0	0-0	1-0	0-0	Murray
Colorado	11-34	9-12	2-22	0-0	National
Colorado College	6-0	3-0	3-0	0-0	Navy
ColoColo. Springs	2-0	2-0	0-0	0-0	Nebrask
Colo. Mines	4-0	2-0	2-0	0-0	Nebrask
Colo. State-Pueblo	9-1	6-0	3-1	0-0	Nevada
Colo. Women's Col.	2-1	2-0	0-1	0-0	New Me
Concordia-St. Paul	1-0	1-0	0-0	0-0	New Me
Connecticut	0-3	0-1	0-2	0-0	North Da
Creighton	3-13	3-5	0-7	0-1	North Te
Davidson	2-0	2-0	0-0	0-0	Northerr
Delaware	1-0	1-0	0-0	0-0	Northerr
Denver	16-9	10-4	6-5	0-0	Northerr
Detroit	0-1	0-0	0-1	0-0	Northwe
Drake	2-0	1-0	0-0	1-0	Notre Da
Duke	0-1	0-0	0-1	0-0	Oakland
Eastern Illinois	1-1	0-0	0-0	1-1	Ohio
Eastern Michigan	2-0	1-0	1-0	0-0	Ohio Sta
Eastern Washington	1-2	1-1	0-1	0-0	Oklahon
Evansville	1-0	1-0	0-0	0-0	Oklahon
Florida	2-0	1-0	0-0	1-0	Okla. Pa
Florida Atlantic	0-0	0-0	0-0	0-0	Oklahon
Florida Internat'l	0-1	0-0	0-0	0-1	Oregon
Florida State	0-2	0-0	0-1	0-1	Oregon
Fordham Fresno Pacific	0-1	0-0	0-1	0-0	Pacific Pennsylv
	1-0	0-0	0-0 5-2		
Fresno State Furman	9-6 1-0	4-3		0-1	Pepperd Phillips
George Washington	0-2	1-0 0-1	0-0 0-1	0-0 0-0	Printips
Georgia Southern					Portland
	1-0 1-0	0-0 1-0	0-0	1-0	Prairie V
Georgia State			0-0	0-0	
Graceland	1-0	0-0	0-0	1-0 0-0	Provider Purdue
Hawai'i Holy Cross	4-0 1-0	2-0	2-0 1-0	0-0	Radford
Idaho	4-3	0-0	1-0		Regis
Idaho State	7-3	2-1	2-1	1-0 2-0	Rhode Is
Illinois State	1-0	3-2 0-0	2-1 1-0	2-0 0-0	Rice
Indiana	1-1	0-0	1-0	0-1	Rocky N
Indiana State	1-1	1-0	0-0	0-0	Rutgers
Iona	1-0	1-0	0-0	0-0	Sacrame
lowa	0-1	0-1	0-0	0-0	St. Bona
IPFW	1-0	1-0	0-0	0-0	St. John
	1-0	1.0	0.0	0-0	01.00111

Team	All	Н	Α	Ν
James Madison	1-0	0-0	0-0	1-0
Kansas State	0-1	0-0	0-1	0-0
LaSalle	1-0	1-0	0-0	0-0
Long Beach State	3-0	3-0	0-0	0-0
Louisville	2-1	0-0	0-1	2-0
Loyola Marymount	5-3	4-0	0-3	1-0
Marquette	1-1	0-1	1-0	0-0
Maryland	1-0	0-0	0-0	1-0
Maryville-St. Louis	1-0	1-0	0-0	0-0
Mesa College	1-0	1-0	0-0	0-0
Metro State	3-1	2-1	1-0	0-0
Michigan	0-2	0-1	0-1	0-0
Michigan State	0-1	0-0	0-0	0-1
Minnesota	2-1	1-0	1-0	0-1
Missouri	1-0	1-0	0-0	0-0
Missouri State	0-0	0-0	0-0	0-0
UMKC	2-2	2-0	0-2	0-0
Missouri State	1-0	1-0	0-0	0-0
Montana	4-4	2-1	1-3	1-0
Montana State	5-6	4-2	1-3	0-1
Moorhead State	1-0	0-0	0-0	1-0
Murray State	0-1	0-1	0-0	0-0
National College	0-1	0-0	0-0	0-1
Navy	1-0	1-0	0-0	0-0
Nebraska	2-0	1-0	0-0	1-0
Nebraska-Omaha	1-2	1-0	0-1	0-1
Nevada	6-1	3-0	3-1	0-0
New Mexico	32-39	20-11	11-22	1-6
New Mexico State	2-22	2-9	0-13	0-0
North Dakota	2-0	1-0	1-0	0-0
North Texas State	1-0	0-0	0-0	1-0
Northern Arizona	6-5	2-3	4-2	0-0
Northern Colorado	20-11	13-3	6-8	1-0
Northern Iowa	2-5	1-2	0-3	1-0
Northwestern State	2-0	1-0	0-0	1-0
Notre Dame	1-3	1-1	0-2	0-0
Oakland	1-1	1-0	0-1	0-0
Ohio	1-1	0-0	0-0	1-1
Ohio State	0-1	0-0	0-0	0-1
Oklahoma	1-1	0-1	0-0	1-0
Oklahoma City	1-1	0-1	0-0	1-0
Okla. Panhandle St.	1-0	1-0	0-0	0-0
Oklahoma State	0-2	0-1	0-1	0-0
Oregon	1-2	0-1	1-0	0-1
Oregon State	3-2	2-0	1-1	0-1
Pacific	1-1	1-0	0-1	0-0
Pennsylvania	2-0	2-0	0-0	0-0
Pepperdine	3-3	2-2	1-1	0-0
Phillips	0-2	0-0	0-0	0-2
Portland	4-1	3-0	1-1	0-0
Portland State	4-3	2-0	1-1	1-2
Prairie View A&M	1-0	0-0	1-0	0-0
Providence	0-1	0-0	0-0	0-1
Purdue	0-1	0-0	0-1	0-0
Radford	1-0	1-0	0-0	0-0
Regis	2-0	1-0	1-0	0-0
Rhode Island	1-0	0-0	0-0	1-0
Rice	4-0	2-0	1-0	1-0
Rocky Mtn. College	1-0	1-0	0-0	0-0
Rutgers	1-0	1-0	0-0	0-0
Sacramento State	3-0	2-0	1-0	0-0
St. Bonaventure	1-0	1-0	0-0	0-0
St. John's	1-0	0-0	1-0	0-0

Team	All	Н	Α	Ν
St. Mary's	2-0	1-0	1-0	0-0
Sam Houston State	1-0	0-0	0-0	1-0
San Diego	0-2	0-1	0-1	0-0
San Diego State	20-27	12-10	6-16	2-1
San Francisco	3-3	2-1	1-2	0-0
San José State	7-2	4-0	2-2	1-0
Santa Clara	3-2	1-1	2-1	0-0
Seattle	1-1	1-0	0-1	0-0
South Dakota	4-1	4-1	0-0	0-0
South Dakota State	0-1	0-1	0-0	0-0
South Dakota Mines	2-0	2-0	0-0	0-0
Southern California	2-1	1-1	1-0	0-0
Southern Illinois	1-0	0-0	0-0	1-0
SMU Courthours Littath	4-2	1-0	1-0	2-2
Southern Utah	3-1	2-0	0-1	1-0
Stanford Stanban E Austin	0-1 2-1	0-0 1-0	0-1 1-0	0-0 0-1
Stephen F. Austin				
Stony Brook	1-0 1-0	1-0	0-0	0-0
Tennessee Tech	1-0	0-0	0-0	1-0
Tennessee-Martin Texas A&M	0-1	1-0 0-1	0-0 0-0	0-0 0-0
Texas A&M C.C.	1-1	1-0	0-0	0-0
TCU	4-13	3-6	1-7	0-0
UTEP	17-12	3-0 10-4	6-7	1-1
Texas-Pan American	2-0	2-0	0-0	0-0
Texas-San Antonio	2-0	1-0	1-2	0-0
Texas Southern	2-0	2-0	0-0	0-0
Texas State	3-1	3-0	0-1	0-0
Texas Tech	0-1	0-1	0-0	0-0
Toledo	1-2	1-1	0-1	0-0
Tulane	1-2	1-0	0-1	0-1
Tulsa	4-2	2-1	2-1	0-1
UAB	1-0	1-0	0-0	0-0
UC Irvine	3-1	1-0	1-1	1-0
UCLA	0-1	0-0	0-0	0-1
UC Santa Barbara	1-2	1-1	0-1	0-0
UNLV	24-16	14-5	10-11	0-0
Utah	15-59	9-25	4-33	2-1
Utah State	13-9	7-4	4-4	2-1
Valparaiso	1-2	1-1	0-1	0-0
Vermont	1-0	1-0	0-0	0-0
Villanova	0-1	0-0	0-0	0-1
Virginia Tech	0-1	0-0	0-0	0-1
Wake Forest	1-0	0-0	0-0	1-0
Washington	2-0	1-0	1-0	0-0
Washington State	4-0	2-0	1-0	1-0
Weber State	10-12	8-4	2-7	0-1
West Texas State	1-2	1-1	0-1	0-0
West Virginia	1-0	1-0	0-0	0-0
Western Carolina	1-1	0-1	1-0	0-0
Western Illinois	1-0	1-0	0-0	0-0
Western Michigan	0-2	0-1	1-0	0-0
Western Oregon	1-0	0-0	0-0	1-0
Western State	1-0	1-0	0-0	0-0
Western Wyoming	1-0	1-0	0-0	0-0
Wichita State	3-3	2-1	1-2	0-0
Winnipeg	1-0	1-0	0-0	0-0
Winthrop	0-1	0-0	0-1	0-0
Wisconsin	0-1	0-0	0-1	0-0
Wisconsin-Green Bay		1-1	0-1	0-0
Wyoming Vavior	44-45	23-18	16-24	5-3 1.0
Xavier	2-0	1-0	0-0	1-0



2013-14 Review





RETURNING TO EXCELLENCE

Last season the Rams surprised everyone but themselves, finishing 15-3 in Mountain West play and capturing the regular-season crown following a seventh place preseason projection. It was CSU's first championship in 12 years. Colorado State's 25-8 record overall accounted for the third-biggest turnaround in the country following 2012-13's 11-19 tally.

At 25-8 the team secured its first 20-win campaign in 11 years under MW and Regional Coach of the Year Ryun Williams, in just his second season at the helm. The Rams compiled their best record in 15 years, while accumulating the fourth-longest homecourt win streak in the 39-year history of CSU women's basketball at 13 contests.

The 2013-14 campaign marked the most wins ever for CSU in conference action and the most overall wins in 12 years. Despite falling in the championship game of the Mountain West tournament after a grueling triple-overtime win over Wyoming in the semifinals, Colorado State earned its first trip to the postseason since 2004 with an automatic berth to the WNIT.

The recipient of four all-conference awards, freshman Ellen Nystrom posted the school's first triple-double (men's or women's) with 11 points, 14 rebounds and 10 assists in a Rams' 101-60 rout over San José State. The Rams also completed five regular-season sweeps over Mountain West foes, setting records along the way. CSU set a school record with 19 three-pointers vs. San Diego State and the team earned its first victory over New Mexico at The Pit in 16 years.

Colorado State's 60-point victory over Air Force ranked as the seventh largest scoring margin of alltime. A large part of the Rams success was due to taking care of the basketball. CSU finished the year ranked in the top 10 nationally in both turnovers (11.8) and assist-to -turnover ratio (1.37).



Second-Team All-MW *Four time all-conference recipient



Second-Team All-MW

MW All-Tournament Team MW All-Tournament Team

Sxith Player of the Year All-Freshman Team Academic All-District UH All-Tournament Team

MW Coach of the Year Regional Coach of the Year



2013-14 SEASON STATISTICS

RECORD:	OVERALL	HOME	AWAY	NEUTRAL
ALL GAMES	25-8	14-2	9-3	2-3
CONFERENCE	15-3	9-0	6-3	0-0
NON-CONFERENCE	10-5	5-2	3-0	2-3

						TOTA	L		3-PTS	8				REB	DUNDS	3									
##	Player	GP-GS	Min	Avg	FG	FGA	Pct	3FG	FGA	Pct	FT	FTA	Pct	Off	Def	Tot	Avg	PF	FO	Α	TO	Blk	Stl	Pts	Avg
12	MARTIN, Sam	33-33	934	28.3	153	314	.487	21	86	.244	54	60	.900	51	130	181	5.5	80	3	31	34	50	23	381	11.5
	MW-Only	18-18	521	28.9	91	176	.517	16	45	.356	25	28	.893	29	74	103	5.7	43	1	16	20	29	17	223	12.4
00	NEWTON, AJ	33-33	968	29.3	117	321	.364	74	193	.383	69	90	.767	9	46	55	1.7	69	1	107	57	2	41	377	11.4
	MW-Only	18-18	492	27.3	64	165	.388	45	101	.446	40	49	.816	3	23	26	1.4	35	0	59	31	2	23	213	11.8
11	RYDER, Gritt	33-33	1112	33.7	116	277	.419	42	122	.344	94	117	.803	22	126	148	4.5	61	1	148	86	4	43	368	11.2
	MW-Only	18-18	580	32.2	59	147	.401	20	64	.313	35	45	.778	13	59	72	4.0	26	0	89	45	4	25	173	9.6
22	GUSTAVSSON, E.	33-33	793	24.0	132	294	.449	17	81	.210	43	70	.614	63	118	181	5.5	69	1	23	49	11	31	324	9.8
	MW-Only	18-18	408	22.7	76	163	.466	8	37	.216	13	26	.500	38	72	110	6.1	29	0	8	20	6	18	173	9.6
13	NYSTROM, Ellen	33-33	959	29.1	122	272	.449	7	33	.212	68	103	.660	46	173	219	6.6	79	2	112	72	13	43	319	9.7
	MW-Only	18-18	531	29.5	75	148	.507	4	16	.250	44	64	.688	25	102	127	7.1	37	0	81	42	10	26	198	11.0
33	DUFFY, Caitlin	32-0	759	23.7	84	229	.367	56	145	.386	76	90	.844	38	92	130	4.1	57	1	39	35	7	19	300	9.4
	MW-Only	17-0	367	21.6	45	109	.413	34	76	.447	28	34	.824	11	40	51	3.0	24	0	19	19	4	15	152	8.9
24	NICHOLS, Alicia	33-0	549	16.6	64	144	.444	11	35	.314	21	31	.677	39	68	107	3.2	64	2	27	21	24	19	160	4.8
	MW-Only	18-0	272	15.1	27	66	.409	6	18	.333	8	15	.533	21	37	58	3.2	27	0	17	11	12	14	68	3.8
05	MESTDAGH, H.	15-0	76	5.1	10	35	.286	7	30	.233	2	2	1.000	3	15	18	1.2	5	0	6	1	1	5	29	1.9
	MW-Only	11-0	56	5.1	8	26	.308	5	21	.238	0	0	.000	3	10	13	1.2	3	0	6	1	1	4	21	1.9
04	HESSELDAL, E.	22-0	182	8.3	16	39	.410	0	2	.000	10	13	.769	19	26	45	2.0	25	0	11	12	2	12	42	1.9
	MW-Only	17-0	144	8.5	12	32	.375	0	0	.000	10	13	.769	17	22	39	2.3	18	0	11	10	1	11	34	2.0
14	FRYKBO, Gabby	20-0	110	5.5	13	36	.361	4	20	.200	4	4	1.000	6	7	13	0.7	3	0	9	7	0	0	34	1.7
	MW-Only	13-0	76	5.8	11	29	.379	3	15	.200	2	2	1.000	5	6	11	0.8	2	0	6	4	0	0	27	2.1
02	AUSTGULEN, S.	2-0	7	3.5	1	3	.333	1	3	.333	0	0	.000	1	0	1	0.5	0	0	1	0	0	1	3	1.5
	MW-Only	0-0	0	0.0	0	0	.000	0	0	.000	0	0	.000	0	0	0	0.0	0	0	0	0	0	0	0	0.0
03	THOMPSON, H.	25-0	171	6.8	10	27	.370	5	14	.357	4	9	.444	4	37	41	1.6	10	0	9	2	6	7	29	1.2
	MW-Only	16-0	111	6.9	9	23	.391	4	10	.400	4	6	.667	4	24	28	1.8	6	0	8	2	3	4	26	1.6
10	JOHNSON, E.	18-0	105	5.8	2	21	.095	0	6	.000	7	10	.700	4	10	14	0.8	9	0	12	11	0	3	11	0.6
	MW-Only	10-0	42	4.2	1	10	.100	0	2	.000	3	4	.750	3	6	9	0.9	6	0	7	9	0	2	5	0.5
ΤМ	TEAM													39	80	119	3.6	2			4			0	
	MW-Only													25	41	66	3.7	1			2			0	
	Total	33			840	2012	.417	245	770	.318	452	599	.755	344	928	1272	38.5	533	11	535	391	120	247	2377	72.0
	MW-Only	18			478	1094	.437	145	405	.358	212	286	.741	197	516	713	39.6	257	1	327	216	72	159	1313	72.9
	Opponents	33			746	1990	.375	196	649	.302	373	539	.692	403	893	1296	39.3	572	-	432	515	71	171	2061	62.5
	MW-Only	18			382	1079	.354	95	347	.274	167	238	.702	227	460	687	38.2	289	4	224	293	44	100	1026	57.0
sco	RE BY PERIODS:	1st		2nd	OT	01	2	OT3	To	tal															

Colorado State	1108	1210	37	11	11	2377
Opponents	956	1059	27	11	8	2061

TEAM	STATISTICS	- ALL	GAMES

TEAM STATISTICS - ALL	GAMES		TEAM STATISTICS - CON	FERENCE GAM	ES
TEAM STATISTICS	CS	OPP	TEAM STATISTICS	CS	OPP
SCORING	2377	2061	SCORING	1313	1026
Points per game	72.0	62.5	Points per game	72.9	57.0
Scoring margin	+9.6	-	Scoring margin	+15.9	-
FIELD GOALS-ATT	840-2012	746-1990	FIELD GOALS-ATT	478-1094	382-1079
Field goal pct	.417	.375	Field goal pct	.437	.354
3 POINT FG-ATT	245-770	196-649	3 POINT FG-ATT	145-405	95-347
3-point FG pct	.318	.302	3-point FG pct	.358	.274
3-pt FG made per game	7.4	5.9	3-pt FG made per game	8.1	5.3
FREE THROWS-ATT	452-599	373-539	FREE THROWS-ATT	212-286	167-238
Free throw pct	.755	.692	Free throw pct	.741	.702
F-Throws made per game	13.7	11.3	F-Throws made per game	11.8	9.3
REBOUNDS	1272	1296	REBOUNDS	713	687
Rebounds per game	38.5	39.3	Rebounds per game	39.6	38.2
Rebounding margin	-0.7	-	Rebounding margin	+1.4	-
ASSISTS	535	432	ASSISTS	327	224
Assists per game	16.2	13.1	Assists per game	18.2	12.4
TURNOVERS	391	515	TURNOVERS	216	293
Turnovers per game	11.8	15.6	Turnovers per game	12.0	16.3
Turnover margin	+3.8	-	Turnover margin	+4.3	-
Assist/turnover ratio	1.4	0.8	Assist/turnover ratio	1.5	0.8
STEALS	247	171	STEALS	159	100
Steals per game	7.5	5.2	Steals per game	8.8	5.6
BLOCKS	120	71	BLOCKS	72	44
Blocks per game	3.6	2.2	Blocks per game	4.0	2.4
WINNING STREAK	0	-	WINNING STREAK	1	-
Home win streak	0	-	Home win streak	9	-
ATTENDANCE	23411	43749	ATTENDANCE	15031	17827
Home games-Avg/Game	16-1463	12-1822	Home games-Avg/Game	9-1670	9-1981
Neutral site-Avg/Game	-	5-4377	Neutral site-Avg/Game	-	0-0

11/8 - UC-Colorado Springs | W, 87-82 (OT)

UC	CS 82 • 0-1, 0-0														
			Total	3-Ptr		Rel	oun	ıds							
++	Player		FG-FGA	FG-FGA	FT-FTA	Off	Def	Tot	PF	TP	А	TO	Blk	Stl	Min
33	Shanah Leaf	f	0-0	0-0	0-0	0	0	0	2	0	2	2	0	0	7
44	Kellie Krueger	f	3-8	1-1	2-7	1	4	5	3	9	2	2	0	1	33
20	Abby Kirchoff	g	6-12	1-1	11-12	1	6	7	3	24	8	2	0	0	36
21	Gabby Ramirez	g	3-7	2-4	0-0	0	3	3	3	8	3	3	0	1	29
24	Jeri Pikul	g	4-8	2-4	2-4	2	0	2	4	12	1	4	0	1	23
05	Shannon Kelly		0-1	0-0	0-0	0	0	0	0	0	0	1	0	1	5
10	Jessica Kienitz		3-6	2-4	3-3	0	1	1	3	11	0	1	0	1	35
11	Tori Fisher		3-4	0-0	0-0	1	4	5	2	6	0	3	0	0	16
12	McKenna Haist		3-6	2-4	0-0	0	1	1	0	8	1	1	0	0	12
15	Carrie Christopher		0-1	0-1	0-0	0	0	0	0	0	0	0	0	0	3
22	Anna Hubbell		0-0	0-0	0-0	0	0	0	1	0	0	0	0	0	2
30	Sammi Gentile		0-2	0-0	0-0	0	0	0	3	0	0	0	0	0	8
32	Sam Patterson		0-3	0-1	2-3	2	5	7	3	2	1	1	0	0	15
34	Taylor Garcia		1-1	0-0	0-0	0	1	1	0	2	0	0	0	0	1
	Team					2	5	7							
	Totals		26-59	10-20	20-29	9	30	39	27	82	18	20	0	5	225

 FG % 1st Half:
 12-24
 50.0%
 2nd half:
 11-27
 40.7%
 0T:
 3-8
 37.5%
 Game:
 26-59
 44.1%
 Deadball

 3FG % 1st Half:
 5-7
 71.4%
 2nd half:
 4-10
 40.0%
 0T:
 1-3
 33.3%
 Game:
 10-50
 50.0%
 Rebounds

 3FG % 1st Half:
 5-7
 71.4%
 2nd half:
 4-10
 40.0%
 0T:
 1-3
 33.3%
 Game:
 10-50
 50.0%
 Rebounds

 7F % 1st Half:
 10-11
 90.9%
 70.14%
 2nd half:
 10-85.0%
 0T:
 0.0%
 5

Colorado State 87 • 1-0, 0-0

			Total	3-Ptr		Re	bour	ıds							
##	Player		FG-FGA	FG-FGA	FT-FTA	Off	Def	Tot	PF	TP	Α	TO	Blk	Stl	Min
12	MARTIN, Sam	f	6-10	0-2	0-0	4	3	7	3	12	0	1	2	1	37
22	GUSTAVSSON, Elin	f	4-7	0-2	2-2	5	0	5	3	10	1	4	0	3	21
00	NEWTON, AJ	g	4-15	2-8	3-8	2	1	3	3	13	6	3	0	2	41
11	RYDER, Gritt	g	3-12	2-7	4-6	1	7	8	4	12	4	3	0	2	43
13	NYSTROM, Ellen	g	8-16	1-5	3-6	3	7	10	4	20	3	1	0	2	36
10	JOHNSON, Emily		0-0	0-0	2-2	0	1	1	0	2	0	0	0	0	2
14	FRYKBO, Gabby		0-0	0-0	0-0	0	0	0	0	0	0	0	0	0	2
24	NICHOLS, Alicia		2-3	0-0	1-2	1	2	3	1	5	0	1	2	0	9
33	DUFFY, Caitlin		3-14	0-4	7-8	6	4	10	1	13	2	1	0	0	34
	Team					0	3	3							
_	Totals		30-77	5-28	22-34	22	28	50	19	87	16	14	4	10	225
FC	6 % 1st Half: 16-38 42.1%	2nd	d half: 10	-31 32.3	% OT:	4-	B 5	i0.09	6 G	ame:	30-	77 :	39.05	% 1	Deadbal

 How Sist Hair:
 Id=34
 Z/H
 <thZ/H</th>
 Z/H
 <thZ/H</th>

Officials: Marianne Karp, Alecia Murray, Cheryll Blue Technical fouls: UCCS-None. Colorado State-TEAM. Attendance: 1733

Score by periods	1st	2nd	OT	Total		In	Off	2nd	Fast	
UCCS	39	36	7	82	Points	Paint	T/O	Chance	Break	
Colorado State	40	35	12	87	UCCS	18 44	14	26	6	29 20

11/16 - Drake | W, 92-77

Drake 77 • 1-2, 0-0

Dr	ake 77 • 1-2, 0-0														
			Total	3-Ptr		Reb	oun	ds							
##	Player		FG-FGA	FG-FGA	FT-FTA	Off	Def	Tot	PF	TP	Α	TO	Blk	Stl	Min
03	Wendell, Lizzy	f	0-0	0-0	3-4	1	4	5	3	3	0	3	1	0	22
11	Heap, Liza	f	6-8	4-6	2-2	1	1	2	2	18	1	1	0	1	37
21	Reid, Morgan	f	0-6	0-1	5-6	0	8	8	1	5	2	3	1	3	31
34	Clark, Kyndal	g	6-14	2-5	4-6	0	0	0	1	18	0	1	0	2	33
14	Marschner, Alyssa	g	2-7	0-1	1-2	3	3	6	2	5	6	4	0	1	21
01	Grenfell, Carly		2-8	1-6	2-2	0	0	0	2	7	1	1	0	0	20
05	Donahue, Emma		0-0	0-0	0-0	0	0	0	0	0	0	0	0	0	1
22	Ingle, Caitlin		3-8	1-3	0-0	0	1	1	1	7	3	1	1	0	19
24	Bartow, Ashley		5-8	4-6	0-0	1	4	5	4	14	1	3	0	0	16
	Team					2	2	4							
	Totals		24-59	12-28	17-22	8	23	31	16	77	14	17	3	7	200
3FC	6 % 1st Half: 13-32 40.6% 6 % 1st Half: 8-16 50.0% 7 % 1st Half: 5-6 83.3%	2nd		-27 40.7 12 33.3	% Gan	ne: 2 ne: 1 ne: 1	2-28	42	.7% .9% .3%)eadbal ebound 2

Colorado State 92 • 2-1, 0-0

			Total	3-Ptr		Rel	oun	ds							
##	Player		FG-FGA	FG-FGA	FT-FTA	Off	Def	Tot	PF	TP	Α	TO	Blk	Stl	Min
12	MARTIN, Sam	f	4-4	0-0	0-0	0	0	0	5	8	0	1	1	0	7
22	GUSTAVSSON, Elin	f	5-8	0-2	0-0	2	4	6	4	10	3	6	0	0	29
00	NEWTON, AJ	g	6-12	3-7	1-1	0	8	8		16	7	2	0	1	34
11	RYDER, Gritt	g	5-11	2-4	0-0	0	3	3	3	12	10	1	0	0	33
13	NYSTROM, Ellen	g	3-8	0-0	2-2	2	5	7	2	8	3	4	0	2	28
03	THOMPSON, Hayley		0-0	0-0	0-0	0	0	0	0	0	0	0	0	0	0+
10	JOHNSON, Emily		0-2	0-1	0-0	0	0	0	1	0	1	0	0	0	9
14	FRYKBO, Gabby		0-0	0-0	0-0	0	0	0	0	0	0	0	0	0	2
24	NICHOLS, Alicia		10-13	0-0	2-3	0	3	3	2	22	1	0	1	0	31
33	DUFFY, Caitlin		5-8	3-5	3-5	1	5	6	4	16	3	1	0	0	27
	Team					3	2	5							
	Totals		38-66	8-19	8-11	8	30	38	23	92	28	15	2	3	200
3F0 F Offic Tecl	5 % 1st Half: 18-37 48.6% 5 % 1st Half: 4-13 30.8% f % 1st Half: 2-3 66.7% cials: Gator Parrish, Roy Gulb nnical fouls: Drake-None. Colo ndance: 836	2nc 2nc eyan	half: 6 Julie Kro	-6 66.7 -8 75.0 mmenhoe	% Gan % Gan	ne:	18-66 8-19 8-11	42	7.6% 2.1% 2.7%						Deadball ebounds 0
Sco	re by periods	1st	2nd To	otal					In	0	ff	2nd	Fa	ist	

ore by periods	1st	2nd	Total		In	Off	2nd	Fast
Irake	39	38	77	Points	Paint	T/0	Chance	Break
Colorado State	42	50	92	DU CS	25 50	14 21	8 12	3
.ast FG - DU 2nd-00:07, CS : .argest lead - DU by 5 1st-14							I - 5 times ged - 7 ti	

11/12 - Colorado | L, 63-59

Colorado 63 e 1-0 0-0

~															
			Total	3-Ptr		Reb	oun	ıds							
##	Player		FG-FGA	FG-FGA	FT-FTA	Off	Def	Tot	PF	TP	A	TO	Blk	Stl	Min
32	Roberson, Arielle	f	5-11	1-3	2-3	1	4	5	2	13	2	3	1	1	34
34	Reese, Jen	f	4-14	0-1	0-0	2	4	6	1	8	3	0	0	0	28
40	Hargis, Rachel	С	1-2	0-0	0-2	3	5	8	2	2	0	5	0	1	25
01	Kresl, Lexy	g	1-6	1-3	1-3	1	8	9	3	4	4	1	0	0	26
21	Sborov, Jasmine	g	4-8	1-1	4-4	1	3	4	4	13	2	2	0	3	21
11	Wilson, Brittany		2-8	1-6	2-3	0	1	1	4	7	3	1	0	0	23
12	Wilson, Ashley		3-7	0-0	0-0	1	4	5	2	6	2	2	0	0	19
24	Huggins, Lauren		1-3	1-3	0-0	0	1	1	0	3	0	0	0	0	16
31	Beard-Fails, Zoe		2-3	0-0	1-2	2	0	2	2	5	0	1	0	0	2
50	Swan, Jamee		1-1	0-0	0-0	2	2	4	2	2	0	4	0	0	6
	Team					3	2	5							
	Totals		24-63	5-17	10-17	16	34	50	22	63	16	19	1	5	200
	5 % 1st Half: 13-34 38.2%	201	i half: 11	-29 37 9	9/ Cor	ne: 2	1.43		10/						Deadball
	3 % 1st Half: 3-11 27.3%			-27 37.1			4-02 5-17		2.170						Seaucai Sebounds
				-11 54.5			0-17		3.8%						3
Co	lorado State 59 • 1-1.	0-	n												

Colorado State 59 • 1-1, 0-0

			Total	3-Ptr		Rel	bour	ıds							
##	Player		FG-FGA	FG-FGA	FT-FTA	Off	Def	Tot	PF	TP	А	TO	Blk	Stl	Min
12	MARTIN, Sam	f	4-12	2-7	0-0	0	0	0	2	10	1	0	1	0	29
22	GUSTAVSSON, Elin	f	7-15	1-5	6-9	3	2	5	2	21	1	1	1	1	36
00	NEWTON, AJ	g	1-8	0-5	0-2	1	1	2	2	2	2	2	0	0	18
11	RYDER, Gritt	g	0-3	0-2	2-2	0	6	6	4	2	1	4	0	0	21
13	NYSTROM, Ellen	g	2-7	0-0	0-0	1	8	9	2	4	3	3	0	1	34
10	JOHNSON, Emily		0-2	0-0	1-2	0	2	2	0	1	2	0	0	0	16
24	NICHOLS, Alicia		3-3	0-0	0-0	0	1	1	2	6	1	0	0	0	20
33	DUFFY, Caitlin		4-10	1-4	4-4	3	4	7	2	13	0	2	1	0	26
_	Team					0	3	3							
	Totals		21-60	4-23	13-19	8	27	35	16	59	11	12	3	2	200
3FC	6 % 1st Half: 2-11 18.2%	2nd	i half: 2-	-32 37.5 12 16.1 -8 75.0	% Gar	ne: 1 ne: ne: 1	4-23	17	.0% .4% .4%						Deadball ebounds 3

Officials: Michael Price, Brenda Pantoja, Chuck Gonzalez Technical fouls: Colorado-TEAM. Colorado State-None. Attendance: 1437

Score by periods 1st 2nd Total 33 30 63 27 32 59 Colorado

In Off 2nd Fast Points Paint T/O Chance Break Bench COLO 24 11 17 4 23 CS 28 15 6 0 20 Last FG - COLO 2nd-06:46, CS 2nd-02:21. Largest lead - COLO by 13 2nd-10:07, CS by 4 1st-05:28. Score tied - 4 times. Lead changed - 2 times.

11/23 - at Illinois State | W, 76-61

Colorado State 76 • 3-1

Colorado State

			Total	3-Ptr		Rel	our	ıds							
##	Player		FG-FGA	FG-FGA	FT-FTA	Off	Def	Tot	PF	TP	А	TO	Blk	Stl	Min
12	MARTIN, Sam	f	3-6	1-2	4-4	0	7	7	3	11	2	1	1	1	24
22	GUSTAVSSON, Elin	f	2-6	1-3	4-5	0	2	2	3	9	0	1	0	0	32
00	NEWTON, AJ	g	3-6	3-3	0-0	0	1	1	2	9	2	2	0	1	31
11	RYDER, Gritt	g	8-10	2-2	3-3	0	4	4	1	21	3	3	0	2	34
13	NYSTROM, Ellen	g	2-8	0-3	0-0	0	1	1	2	4	1	3	0	1	28
10	JOHNSON, Emily		0-1	0-1	0-0	0	1	1	0	0	0	0	0	0	7
24	NICHOLS, Alicia		4-6	0-1	0-0	0	2	2	3	8	0	0	0	0	16
33	DUFFY, Caitlin		4-7	4-6	2-2	1	2	3	2	14	1	2	1	0	28
_	Team					2	4	6	1						
	Totals		26-50	11-21	13-14	3	24	27	17	76	9	12	2	5	200
3FC	6 % 1st Half: 7-16 43.8%	2nc		-21 66.1 -5 80.0 -12 91.1	1% Gar	ne: 1 ne: 1 ne: 1	1-2	1 52	.0% .4% .9%						Deadball Vebounds 1

Illinois State 61 • 0-3

			Total	3-Ptr			our	ıds _							
##	Player		FG-FGA	FG-FGA	FT-FTA	Off	Def	Tot	PF	TP	Α	TO	Blk	Stl	Min
03	CRUMP, Octavia	f	3-4	0-0	0-0	2	3	5	2	6	0	2	0	0	25
22	SEBERGER, Alison	f	2-5	1-3	0-0	0	0	0	2	5	0	0	0	0	20
04	NELSON, Chloe	g	8-19	4-9	0-0	1	3	4	1	20	4	2	0	1	38
11	HALL, Stekara	g	7-11	2-4	1-2	0	4	4	2	17	3	2	0	0	34
14	FOLEY, Alexis	g	3-9	0-3	0-0	2	0	2	4	6	1	5	0	0	28
21	BESS, Zenobia		1-1	0-0	0-0	1	0	1	1	2	0	0	0	0	5
31	OLIVER, Maddie		0-2	0-0	2-2	0	2	2	1	2	0	0	0	0	13
32	STEWART, Taylor		1-3	0-2	1-3	0	4	4	3	3	2	1	0	1	12
34	GEBHARDT, Kalyn		0-1	0-0	0-0	0	0	0	0	0	0	0	0	0	2
35	PUNI, Brianna		0-2	0-0	0-0	2	2	4	3	0	0	3	0	0	23
_	Team					1	3	4				2			
	Totals		25-57	7-21	4-7	9	21	30	19	61	10	17	0	2	200
3FC F Offic Tecl	6 % 1st Half: 4-7 57.1%	2nc 2nc Davi	l half: 4 d Stewart	-14 21.4 -7 57.1	1% Gar 1% Gar		15-5 7-21 4-7	33	.9% .3% .1%						Deadball ebounds 1
Col	orado State 3	33	43	otal 76			Poin	ts	In Paint 20	01 T/ 1	Ö C	2nd hanc 3	Fa e Br	eak	Bench 22
Illir	iois State 3	34	27 6	51			ILS		14	1		3	i		7
	FG - CS 2nd-00:09, ILS 2nd-02:3 est lead - CS by 12 2nd-00:09, IL		r 13 2nd-1	1:16.						core ti ead ch					



29 - at Hawai`i| W, 65-60 (OT)

			Total	3-Ptr		Re	bour	ids						
##	Player		FG-FGA	FG-FGA	FT-FTA	Off	Def	Tot	PF TF	A	TO	Blk 3	StI	Min
00	NEWTON, AJ	*	4-10	2-5	4-6	0	2	2	2 14	2	2	0	1	30
11	RYDER, Gritt	*	0-7	0-3	3-4	0	7	7	3 3	5	3	0	1	44
2	MARTIN, Sam	*	6-8	0-2	0-0	0	2	2	5 12		1	1	0	23
3	NYSTROM, Ellen	*	0-5	0-1	0-2	1	5	6	2 0	1	5	0	0	29
12	GUSTAVSSON, Elin	*	7-14	2-6	1-2	2	3	5	4 17	1	2	0	1	25
03	THOMPSON, Hayley		0-1	0-1	0-1	0	2	2	0 0	0	0	1	1	11
0	JOHNSON, Emily		0-0	0-0	0-0	1	0	1	0 0		1	0	0	5
4	NICHOLS, Alicia		2-7	0-1	1-1	1	3	4	5 5	1	2	0	0	26
33	DUFFY, Caitlin		2-6	2-5	8-8	1	9	10	4 14	0	1	0	1	32
	Team					3	3	6						
	Totals		21-58	6-24	17-24	9	36	45	25 65	11	17	2	5	225
FG	% 1st Half: 7-30 23.3%	2nd	half: 11	-24 45.8		3-		5.09		: 21-		36.2%)eadball
				11 27.3		1-		100.0				25.0%	R	ebounds
FT	% 1st Half: 8-11 72.7%	2nd	half: 3	-7 42.9	% OT:	6-1	5	100.0	D Game	: 17-	24	70.8%		3

Hawai`i 60 • 3-3

			Total	3-Ptr		Rel	DOUR	ıds							
\$\$	Player		FG-FGA	FG-FGA	FT-FTA	Off	Def	Tot	PF	TP	Α	TO	Blk	Stl	Min
02	Haydel, Sydney	*	1-11	0-2	2-6	4	4	8	2	4	2	2	0	1	36
04	Harris, Briana	*	3-10	0-4	1-2	0	2	2	3	7	2	2	0	1	22
05	Jackson, Kamilah	*	5-12	0-2	7-8	6	10	16	3	17	1	3	0	0	33
21	Kuehu, Shawna-Lei	*	5-11	0-1	3-4	1	1	2	2	13	0	1	2	3	26
23	Kailiawa, Pua	*	2-6	0-2	0-0	2	0	2	0	4	1	0	1	0	22
03	Wimbley, Marissa		0-0	0-0	0-0	0	1	1	1	0	1	0	0	0	8
20	Moore, Diane		0-2	0-2	0-0	2	0	2	1	0	0	0	0	0	4
22	Karaitiana, Ashleigh		3-12	2-5	2-4	1	3	4	5	10	2	3	0	1	35
25	Mason, Morgan		0-0	0-0	0-0	0	1	1	0	0	0	1	0	0	4
34	King, Destiny		1-7	0-2	3-6	2	6	8	1	5	2	0	0	1	33
42	Smith, Angelina		0-0	0-0	0-1	0	0	0	0	0	0	1	0	0	2
	Team					2	2	4							
	Totals		20-71	2-20	18-31	20	30	50	18	60	11	13	3	7	225

 FG % 1st Half:
 6-28
 21.4%
 2nd half:
 11-30
 36.7%
 0T:
 3-13
 23.1%
 Game:
 20-71
 28.2%
 Deadball

 3FG % 1st Half:
 0-8
 0.0%
 Znd half:
 2.4
 2.5 0%
 0T:
 0.4
 0.0%
 Game:
 2-20
 10.0%
 Returns

 7F % ist Half:
 0-8
 0.0%
 00%
 07:
 2-2
 10.0%
 Returns
 8.2

 7F % ist Half:
 0-8
 0.0%
 07:
 2-2
 10.0%
 Returns
 8.2

Officials: Rick Thorne, Darla Foutz, Tim Tamashiro Technical fouls: Colorado State-None. Hawai`i-None. Attendance: 1615

1st	2nd	OT	Total		In	Off	2nd	Fast	
24	28	13	65	Points	Paint	T/0	Chance	Break	
19	33	8	60	CS		9	6	0	19 15
	24	24 28		24 28 13 65	24 28 13 65 Points CS CS	24 28 13 65 Points Paint CS 28	24 28 13 65 Points Paint T/O CS 28 9	24 28 13 65 Points Paint T/O Chance CS 28 9 6	24 28 13 65 Points Paint T/O Chance Break CS 28 9 6 0

12/1 - vs. Chattanooga | L, 59-57

Colorado State 57 • 4-3

			Total	3-Ptr		Rel	oour	ıds							
##	Player		FG-FGA	FG-FGA	FT-FTA	Off	Def	Tot	PF	ΤР	A	TO	Blk	Stl	Min
12	MARTIN, Sam	f	4-12	1-4	0-0	2	8	10	0	9	3	0	2	1	29
22	GUSTAVSSON, Elin	f	5-8	1-1	1-1	1	8	9	3	12	0	2	0	1	30
00	NEWTON, AJ	g	4-9	2-4	2-3	1	1	2	2	12	2	5	0	1	36
11	RYDER, Gritt	g	1-4	1-2	2-4	0	6	6	1	5	6	1	0	0	33
13	NYSTROM, Ellen	g	4-11	1-2	2-2	3	3	6	3	11	1	4	0	0	26
03	THOMPSON, Hayley		0-0	0-0	0-0	0	0	0	1	0	0	0	0	0	4
24	NICHOLS, Alicia		0-3	0-0	0-0	0	0	0	1	0	0	0	0	0	12
33	DUFFY, Caitlin		3-9	2-5	0-0	0	3	3	0	8	1	0	1	0	30
	Team					2	1	3							
	Totals		21-56	8-18	7-10	9	30	39	11	57	13	12	3	3	200
3FC	6 % 1st Half: 7-14 50.0%	2nd	half: 1	-26 30.8 -4 25.0 -6 66.7	1% Gan		21-56 8-18 7-10	44	.5% 1.4% 0.0%						Deadball ebounds 3,1

Chattanooga 59 • 5-3

			Total	3-Ptr		Re	DOUL	ıds _							
##	Player		FG-FGA	FG-FGA	FT-FTA	Off	Def	Tot	PF	TP	Α	TO	Blk	Stl	Min
31	HALL, Taylor	f	3-7	0-3	4-4	2	10	12	0	10	3	2	2	2	40
44	DEWART, Ashlen	f	2-7	0-2	0-0	0	1	1	0	4	0	2	0	0	13
11	TOWNS, Ka'Vonne	g	0-0	0-0	0-0	1	0	1	0	0	0	0	0	0	12
21		g	2-6	0-2	0-0	0	1	1	5	4	2	0	0	1	19
25	SHUMPERT, Chelsey	g	2-7	2-6	2-2	0	2	2	2	8	3	0	0	1	24
01	PAYNE, Alicia		2-4	2-4	0-1	1	2	3	0	6	1	0	0	0	18
03	JOYNER, Jasmine		4-7	0-0	2-2	1	2	3	0	10	1	0	2	0	14
05	HARTLAGE, Whitney		1-5	1-4	0-0	0	0	0	1	3	0	0	0	0	6
12	DOWNES, Meghan		1-4	0-2	0-0	0	0	0	0	2	0	0	0	0	8
23	JOHNSON, Moses		4-8	2-3	0-2	3	3	6	2	10	0	2	1	0	15
33	JACKSON, Tatianna		0-2	0-1	0-0	1	1	2	0	0	0	0	0	0	8
34	DUPREE, Faith		1-4	0-0	0-0	0	0	0	0	2	0	0	0	0	7
35	GILBERT, Aryanna		0-1	0-0	0-0	1	2	3	0	0	1	0	1	0	16
	Team					0	1	1							
	Totals		22-62	7-27	8-11	10	25	35	10	59	11	6	6	4	200
3FG F1	% 1st Half: 2-13 15.4% 2	nd	half: 5- half: 5	-32 40.6 14 35.7 -8 62.5	1% Gan 1% Gan		22-62 7-27 8-11	25	.5% .9% .7%						Deadball tebounds 2,1
Tech Atte	nical fouls: Colorado State-Non nical fouls: Colorado State-Non ndance: re by periods 1st	е.	Chattano						In	0	Ŧ	2nd	Fi	ast	
	prado State 36			57			Poin	ts	Paint	T/	D (hanc	e Bri	eak	Bench
	ttanooga 23			59			CS UTC		20 16	8		5 11		D D	8 33
		-					010		10	10				0	د د

11/30 - vs. Minnesota | L, 79-55

Minnesota 79 • 7-1

			Total	3-Ptr		Rel	oour	ıds							
44	Player		FG-FGA	FG-FGA	FT-FTA	Off	Def	Tot	PF	TP	Α	TO	Blk	Stl	Min
01	Banham, Rachel	*	10-12	5-6	0-0	0	3	3	1	25	2	0	0	0	23
03	Mullaney, Shayne	*	4-9	0-2	3-3	0	5	5	1	11	4	1	0	0	29
15	Riche, Micaella	*	3-4	0-0	1-1	2	4	6	3	7	0	2	0	0	16
21	Noga, Sari	*	1-6	1-4	0-0	0	2	2	1	3	0	0	0	0	34
32	Zahui, Amanda	*	4-9	0-0	1-2	2	10	12	1	9	2	1	1	0	26
02	McDaniel, Stabresa		3-4	0-0	0-0	0	2	2	1	6	0	1	0	0	9
04	Johnson, Jackie		1-2	0-0	0-0	0	0	0	1	2	1	0	0	0	15
20	Hirt, Kayla		7-11	0-0	2-2	1	1	2	2	16	0	0	1	0	23
22	Hedstrom, Joanna		0-3	0-2	0-0	0	4	4	1	0	4	2	0	0	25
	Team					1	3	4							
	Totals		33-60	6-14	7-8	6	34	40	12	79	13	7	2	0	200
3FG	% 1st Half: 2-8 25.0%	2nd	half: 4	-28 67.9 -6 66.7 -3 100	% Gan	ne:	83-60 6-14 7-8	42	.0% .9% .5%						Deadball tebounds 1

Colorado State 55 • 4-2

		Total	3-Ptr		Reb	our	ıds							
##	Player	FG-FGA	FG-FGA	FT-FTA	Off	Def	Tot	PF	TP	Α	TO	Blk	Stl	Min
00	NEWTON, AJ	3-14	2-10	1-1	0	0	0	1	9	1	0	0	2	29
11	RYDER, Gritt	1-5	1-4	1-2	0	1	1	1	4	4	2	0	0	29
12	MARTIN, Sam	2-8	0-3	0-0	0	6	6	2	4	0	1	0	0	19
13	NYSTROM, Ellen	1-2	0-0	0-0	0	1	1	2	2	1	0	0	0	13
22	GUSTAVSSON, Elin	2-8	1-4	0-0	1	3	4	1	5	1	2	1	0	25
02	AUSTGULEN, Stine	1-1	1-1	0-0	1	0	1	0	3	0	0	0	1	3
03	THOMPSON, Hayley	1-1	1-1	0-0	0	2	2	0	3	1	0	1	0	14
05	MESTDAGH, Hanne	1-3	1-3	0-0	0	1	1	2	3	0	0	0	1	8
10	JOHNSON, Emily	0-1	0-1	1-2	0	0	0	0	1	1	0	0	0	12
14	FRYKBO, Gabby	0-3	0-2	2-2	0	0	0	1	2	1	1	0	0	11
24	NICHOLS, Alicia	1-3	0-1	0-0	1	1	2	3	2	1	1	0	0	10
33	DUFFY, Caitlin	6-11	5-9	0-0	2	4	6	1	17	1	0	0	0	27
	Team				1	2	3							
	Totals	19-60	12-39	5-7	6	21	27	14	55	12	7	2	4	200
3FC	% 1st Half: 6-22 27.3% 2	id half: 6	-29 37.9 -17 35.3 I-5 80.0	3% Gar	ne: 1	9-60 2-39 5-7	9 30	.7% 0.8% .4%						Deadball ebounds 3

Officials: Kent Johnson, Rick Thorne, Daniel Coda Technical fouls: Minnesota-None. Colorado State-None.

Attendance: Score by periods 1st 2nd Total

Last FG - MINN 2nd-00:47, CS 2nd-00:01. Largest lead - MINN by 30 2nd-03:09, CS by 1 1st-19:02.

 In
 Off
 2nd
 Fast

 Points
 Paint
 T/O
 Chance
 Break
 Bench

 MINN
 32
 4
 8
 0
 24

 CS
 12
 6
 4
 0
 31
 Score tied - 1 time. Lead changed - 2 times

12/5 - Loyola Marymount | W, 70-68

34 45 **79** 23 32 **55**

Loyola Marymount 68 • 1-7

Minnesota

Colorado State

			Total	3-Ptr		Rei	our	ıds							
##	Player		FG-FGA	FG-FGA	FT-FTA	Off	Def	Tot	PF	TP	Α	TO	Blk	Stl	Min
15	BEN-JUMBO, Emily	f	2-3	0-0	3-4	3	4	7	2	7	4	1	0	0	27
35	KERINS, Mackenzie	f	5-9	0-0	0-0	2	9	11	2	10	1	3	0	0	31
04	RAMIREZ, Hazel	9	4-11	1-4	4-5	3	1	4	1	13	4	5	0	1	34
20	TAYLOR, Sophie	9	4-6	2-4	2-2	0	5	5	3	12	0	1	0	0	20
22	LUCERO, Olivia	9	0-4	0-3	0-0	0	1	1	0	0	2	2	0	1	16
05	BARNES, Chelsea		0-0	0-0	0-0	0	0	0	1	0	0	0	0	0	3
13	JOHNSON, Deanna		5-11	0-2	0-1	2	1	3	2	10	4	3	0	2	26
21	ANDERSON, Taylor		1-1	0-0	0-0	0	2	2	1	2	1	1	0	0	8
23	LOPEZ-WOOD, Leslie		4-7	4-7	0-0	1	1	2	2	12	2	2	0	1	21
33	KENNEDY, Brianna		1-1	0-0	0-0	0	1	1	1	2	0	0	0	0	14
_	Team					0	1	1							
	Totals		26-53	7-20	9-12	11	26	37	15	68	18	18	0	5	200
3FC	6 % 1st Half: 6-17 35.3% 2	nd	half: 1	-25 52.0 -3 33.3 -10 80.0	1% Gan		%-53 7-20 9-12	35	.1% .0% .0%						Deadball ebounds 0

Colorado State 70 • 5-3

Last FG - LMU 2nd-00:04, CS 2nd-00:13. Largest lead - LMU by 13 1st-07:25, CS by 7 2nd-13:04.

			Total	3-Ptr		Rel	oour	ıds							
##	Player		FG-FGA	FG-FGA	FT-FTA	Off	Def	Tot	PF	TP	А	TO	Blk	Stl	Min
12	MARTIN, Sam	f	8-14	0-2	4-4	2	3	5	2	20	4	0	1	1	37
22	GUSTAVSSON, Elin	f	4-9	0-1	0-1	1	3	4	4	8	3	3	0	0	24
00	NEWTON, AJ	g	5-14	3-9	0-0	0	3	3	1	13	4	1	0	2	38
11	RYDER, Gritt	g	2-4	1-3	0-0	1	2	3	1	5	5	2	0	1	34
13	NYSTROM, Ellen	g	6-12	1-2	1-2	1	3	4	2	14	4	1	0	2	35
24	NICHOLS, Alicia		1-3	1-3	0-0	0	1	1	0	3	0	1	0	0	7
33	DUFFY, Caitlin		1-4	0-3	5-6	3	2	5	3	7	1	1	0	1	25
_	Team					0	2	2							
	Totals		27-60	6-23	10-13	8	19	27	13	70	21	9	1	7	200
3FC FT Offic Tech	5 % 1st Half: 11-31 35.5% 5 % 1st Half: 2-12 16.7% 7 % 1st Half: 1-2 50.0% cials: Lisa Jones, Randy Cam nical fouls: Loyola Marymou ndance: 840	2nd 2nd pbell,	i half: 4- i half: 9- Jack Jone		1% Gan 1% Gan	ne: 1 ne: ne: 1	6-23	26	i.0% i.1% i.9%						Deadball lebounds 2
Sco	re by periods	1st		otal					In	0		2nd	Fa		
Loy	ola Marymount	33		58			Poin		Paint 24	T/ 1		hanc 11	e Bri		Bench 26
Col	orado State	25	45 7	70			CS		32	2		6	- 3		10

Score tied - 3 times. Lead changed - 6 times

Last FG - CS 2nd-02:49, UTC 2nd-01:20. Largest lead - CS by 14 2nd-13:32, UTC by 3 1st-18:26. Score tied - 3 times. Lead changed - 2 times 2014-15 COLORADO STATE WOMEN'S BASKETBALL

12/8 - at Denver | W, 86-78

Total 2 Dtr

Colorado State 86 • 6-3

			Total	3-Ptr		Rep	oun	as							
##	Player		FG-FGA	FG-FGA	FT-FTA	Off	Def	Tot	PF	TP	Α	TO	Blk	Stl	Min
12	MARTIN, Sam	f	5-9	0-0	4-4	4	0	4	4	14	0	1	0	0	24
22	GUSTAVSSON, Elin	f	4-10	0-4	1-2	1	4	5	4	9	0	2	0	0	15
00	NEWTON, AJ	g	3-7	1-4	4-4	0	0	0	4	11	4	1	0	3	37
11	RYDER, Gritt	g	2-7	2-4	12-14	1	5	6	2	18	2	1	0	0	37
13	NYSTROM, Ellen	g	2-6	0-0	6-10	0	7	7	4	10	4	1	0	0	26
03	THOMPSON, Hayley		0-0	0-0	0-0	0	4	4	0	0	0	0	0	1	8
10	JOHNSON, Emily		1-2	0-0	0-0	0	0	0	0	2	0	1	0	1	3
14	FRYKBO, Gabby		0-0	0-0	0-0	1	0	1	0	0	0	0	0	0	3
24	NICHOLS, Alicia		3-5	0-1	2-2	1	5	6	4	8	0	1	3	0	15
33	DUFFY, Caitlin		4-10	1-6	5-5	0	5	5	2	14	1	0	0	0	32
_	Team					0	5	5							
_	Totals		24-56	4-19	34-41	8	35	43	24	86	11	8	3	5	200
3FC	6 % 1st Half: 13-31 41.9% 6 % 1st Half: 1-9 11.1% F % 1st Half: 14-17 82.4%	2nc	i half: 11 I half: 3- I half: 20	10 30.0	9% Gar	ne: 2 ne: 4 ne: 3	1-19	21	2.9% 1.1% 2.9%						Deadball ebounds 2

Dohound

3FG % 1st Half: 1-9 11.1% 2nd half: 3-10 30.0% Game: 4-19 21.1% FT % 1st Half: 14-17 82.4% 2nd half: 20-24 83.3% Game: 34-41 82.9%

Denver 78 • 1-7

			Total	3-Ptr		Ret	our	nds							
##	Player		FG-FGA	FG-FGA	FT-FTA	Off	Def	Tot	PF	TP	Α	TO	Blk	Stl	Min
20	Michel, Maiya	f	2-2	0-0	0-0	1	2	3	1	4	1	0	0	0	8
34	Wirth, Theresa	f	2-4	0-0	3-4	2	8	10	5	7	1	2	0	0	26
14	Edwards, Kailey	g	5-12	2-7	3-6	2	3	5	2	15	5	0	1	4	39
21	Neuhaus, Michaela	g	3-9	1-5	0-0	0	1	1	2	7	0	2	0	0	20
22	Bradley, Paige	ġ	2-8	0-2	3-4	1	1	2	4	7	3	1	0	0	24
11	Johnston, Jordan		3-8	3-5	1-2	0	5	5	3	10	3	1	0	0	26
12	Poss, Jacqlyn		1-2	1-1	0-0	0	0	0	1	3	0	1	0	0	11
15	Espinoza, Alecia		0-2	0-2	0-1	1	0	1	3	0	0	1	0	0	12
31	Spittel, Jesse		2-3	0-0	1-2	0	3	3	2	5	0	0	0	0	7
35	Hunter, Desiree		0-2	0-0	0-0	1	0	1	1	0	0	0	0	0	4
42	Janecek, Alison		7-14	0-0	6-8	5	5	10	5	20	3	2	3	0	23
	Team					0	1	1							
	Totals		27-66	7-22	17-27	13	29	42	29	78	16	10	4	4	200
	% 1st Half: 14-29 48.3%	200	Ehalf: 13	-37 35 1	1% Gar		7-6		9%						Deadhall
				-37 35.1			7-22		.8%						ebounds
			i half: 9			ne: 1			.0%						1
Offic	ials: Eric Larson. Randy Came		. Theresa	Walloch											

Technical fouls: Colorado State-None. Denver-None. Attendance: 1557

1st	2nd	Total		In	Off	2nd	Fast	
41	45	86	Points	Paint	T/0	Chance	Break	Ben
42	36	78	DEN	38 26	10	11	4	24 38
	41	41 45	41 45 86	41 45 86 Points CS CS	41 45 86 Points Paint CS 38	41 45 86 Points Paint T/O CS 38 10	41 45 86 Points Paint T/O Chance CS 38 10 11	41 45 86 Points Paint T/O Chance Break CS 38 10 11 2

12/22 - Weber State | W<u>, 59-54</u>

Weber State 54 • 4-5

			Total	3-Ptr		Re	boun	nds .							
##	Player		FG-FGA	FG-FGA	FT-FTA	Off	Def	Tot	PF	TP	Α	TO	Blk	Stl	Min
03	CARPENTER, Jalen	f	2-6	0-0	4-5	2	4	6	1	8	1	3	0	1	31
32	HUGHES, Amanda	f	4-9	3-3	6-6	2	1	3	3	17	1	1	0	1	23
12	SHAHID-MARTIN, Zakiy	С	3-11	0-0	0-0	1	8	9	2	6	1	3	0	0	32
21	RAMOS, Desiree	g	3-10	0-2	2-2	0	1	1	3	8	2	2	0	0	30
34	OKOYE, Regina	g	3-10	0-2	2-2	1	1	2	4	8	0	2	0	2	26
02	THOMAS, Deeshyra		3-5	0-0	1-2	3	2	5	1	7	2	1	0	1	22
04	MOUNIER, Elizabeth		0-2	0-0	0-0	0	1	1	0	0	0	0	0	0	6
05	AVERETTE, Brianna		0-0	0-0	0-0	0	1	1	0	0	1	2	0	0	11
15	LOUGH, Carlee		0-1	0-0	0-0	0	0	0	1	0	0	0	0	0	9
22	MATTHEWS, Kalie		0-1	0-0	0-0	0	2	2	1	0	0	1	0	1	8
23	TOUSSAINT, Tinisha		0-0	0-0	0-0	0	1	1	0	0	1	0	0	0	2
	Team					2	2	4				1			
	Totals		18-55	3-7	15-17	11	24	35	16	54	9	16	0	6	200
3FC	6 % 1st Half: 0-2 0.0%	2nd	i half: 3	-24 37.5 -5 60.0	9% Gar	ne:	18-55 3-7 15-17	42	2.7% 2.9% 3.2%						Deadball ebounds 1

Colorado State 59 • 8-3

			Total	3-Ptr		Re	boun	nds							
##	Player		FG-FGA	FG-FGA	FT-FTA	Off	Def	Tot	PF	TP	Α	TO	Blk	Stl	Min
12	MARTIN, Sam	f	4-11	0-2	2-2	5	4	9	3	10	1	3	4	0	35
00	NEWTON, AJ	g	1-10	0-4	2-2	0	2	2	1	4	3	1	0	0	32
11	RYDER, Gritt	g	9-13	5-6	2-3	1	5	6	0	25	2	5	0	3	37
13	NYSTROM, Ellen	g	2-6	0-1	2-2	1	2	3	4	6	1	0	0	2	18
22	GUSTAVSSON, Elin	g	1-4	1-3	0-0	0	1	1	2	3	0	4	0	0	11
03	THOMPSON, Hayley		0-0	0-0	0-0	0	0	0	0	0	0	0	0	0	3
04	HESSELDAL, Emilie		0-0	0-0	0-0	1	0	1	1	0	0	1	0	0	1
14	FRYKBO, Gabby		0-0	0-0	0-0	0	1	1	0	0	2	1	0	0	5
24	NICHOLS, Alicia		1-2	0-0	2-2	3	3	6	2	4	1	3	1	1	26
33	DUFFY, Caitlin		1-11	1-5	4-4	3	5	8	2	7	2	1	0	0	32
_	Team					0	4	4							
	Totals		19-57	7-21	14-15	14	27	41	15	59	12	19	5	6	200
3FC	% 1st Half: 4-8 50.0%	2nd	i half: 11 I half: 3 I half: 12	13 23.1	% Gar	ne:	19-57 7-21 14-15	33	8.3% 8.3% 8.3%						Deadball ebounds 1
Tech	ials: Jack Jones, Scotty Herm nical fouls: Weber State-None ndance: 985														

Lead changed - 8 times.

12/14 - South Dakota Mines | W, 67-47

So	uth Dakota Mines 47 •	3-	7												
			Total	3-Ptr		Reb	oun	ds							
##	Player		FG-FGA	FG-FGA	FT-FTA	Off	Def	Tot	PF	TP	Α	TO	Blk	Stl	Min
14	Needens, Jordan	f	0-1	0-0	0-0	0	5	5	2	0	4	1	0	1	29
25	Asche, Devyn	f	4-11	2-4	0-0	0	7	7	2	10	4	2	1	0	27
12	Shull, Jessica	g	3-7	2-3	0-2	3	1	4	2	8	5	4	0	1	29
22	Long, Alexis	g	0-1	0-0	1-2	0	0	0	2	1	2	6	0	1	19
42	Waters, Renae	g	1-3	0-0	0-0	2	3	5	2	2	0	1	0	0	20
10	Huggins, Brianna		0-5	0-1	0-0	0	3	3	0	0	1	0	0	0	17
20	Showalter, Krista		1-8	1-4	0-2	1	4	5	0	3	0	1	0	0	26
33	Rohrer, Megan		8-12	0-2	0-1	0	3	3	2	16	2	1	2	0	22
40	Kenney, Mackenzie		2-5	1-2	2-3	1	2	3	0	7	0	2	0	0	11
	Team					2	2	4				1			
	Totals		19-53	6-16	3-10	9	30	39	12	47	18	19	3	3	200
3FG	% 1st Half: 4-9 44.4%			24 29.2			9-53 5-16		.8% .5%						Deadball Sebounds
FT	% 1st Half: 1-2 50.0%	2nc	i half: 2	-8 25.0	0% Gan	ne:	3-10	30	.0%						3

Colorado State 67 • 7-3

		Total	3-Ptr		Rel	oun	ds							
Player		FG-FGA	FG-FGA	FT-FTA	Off	Def	Tot	PF	TP	Α	TO	Blk	Stl	Min
MARTIN, Sam	f	6-12	1-4	0-0	0	5	5	0	13	3	0	2	0	29
GUSTAVSSON, Elin	f	3-9	0-4	2-2	2	3	5	2	8	0	0	0	3	26
NEWTON, AJ	g	2-7	2-6	0-0	1	1	2	2	6	5	2	0	2	26
RYDER, Gritt	g	4-5	2-3	2-2	1	6	7	0	12	5	1	0	0	33
NYSTROM, Ellen	g	2-5	0-0	0-0	0	1	1	1	4	2	0	0	2	15
AUSTGULEN, Stine		0-2	0-2	0-0	0	0	0	0	0	1	0	0	0	4
THOMPSON, Hayley		0-1	0-1	0-0	0	2	2	2	0	0	0	0	1	8
MESTDAGH, Hanne		1-4	1-4	0-0	0	3	3	0	3	0	0	0	0	7
JOHNSON, Emily		0-3	0-1	0-0	0	0	0	2	0	1	0	0	0	9
FRYKBO, Gabby		2-4	1-3	0-0	0	0	0	0	5	0	1	0	0	11
NICHOLS, Alicia		3-7	2-4	2-2	1	2	3	2	10	3	0	3	1	11
DUFFY, Caitlin		1-7	0-3	4-5	4	4	8	1	6	1	2	0	1	21
Team					2	2	4				1			
Totals		24-66	9-35	10-11	11	29	40	12	67	21	7	5	10	200
G % 1st Half: 5-17 29.4% 2	nc	i half: 4	18 22.2	% Gan	ne:	9-35	25	.7%						Deadball ebounds 2
	NAŘTIN, Sam GUSTAVSSON, Elin NEWTON, AJ RYDER, Gritt NYSTROM, Elin AUSTGULEN, Stine THOMPSON, Hayley MESTDAGH, Hanne JOHNSON, Emily FRYRBO, Gabby NICHOLS, Alicla DUFFY, Caitlin Team Totals 3% 114 Hait 14-35 40.0% 2 % 114 Hait 5-17 29.4% 2	NAŘTIN, Sam f GUSTAVSSON, Elin f GUSTAVSSON, Elin g RYDER, Gritt g NYSTROM, Elin g AUSTGULEN, Stine g TOMPSON, Hayley MESTDAGH, Hanne JOHNSON, Emily FRYKBO, Gabby NICHOLS, Alcia DUFFY, Caltin Totals 3% 1st Halt: 14-35 40.0% 2nr. 3% 1st Halt: 14-35 40.0% 2nr.	Player FG-FGA MARTIN, Sam 6-12 GUSTAVSSON, Elin 6-23 GUSTAVSSON, Al 9 NEWTON, AJ 9 NEWTOR, Gritt 9 AUSTGUEN, Sine 0-27 THOMPSON, Hayley 0-1 MESTDAGH, Hame 1-4 JOHKSON, Enniny 0-2 TOMSDON, Hayley 0-1 NCHOLS, Alicia 3-7 DUFKY, Catilin 1-7 Team 1-7 Totals 24-66 % Ist Hall: 1-135 24-90 % Ist Hall: 1-137 24-94 % Ist Hall: 1-14-38 24-90	Player FG-FGA FG-FGA MARTIN, Sam f 6-12 1-4 GUSTAVSSON, Elin f 9-0-4 0-4 NEWTON, AJ g 2-7 2-6 NEWTON, AI g 2-7 2-6 NEWTOR, Grit g 4-5 2-3 NYSTROM, Ellen g 2-5 0-0 AUSTGULEN, Stine 0-2 0-2 0-2 THOMPSON, Hayley 0-1 0-1 1-4 MSSTGULEN, Calibia 3-7 2-4 0-3 JOHNSON, Emily 0-3 0-1 1-1 MCHOLS, Alicia 3-7 2-4 1-3 JOHNSON, Emily 0-3 0-1 1-1 RYER, Graibia 1-7 2-3 0-1 DUFFY, Catilin 1-7 0-3 0-1 Team 1 1-4 1-4 VICHOLS, MICHOLS, Alloy 09/2 2-4 1-3 1-3 Sy 13 Huff. 5-17 2-3 1-3 1-1 1-7	Player FG-FGA FG-FGA FF-FTA MARTIN, Sam f 6-12 1-4 0-0 GUSTAVSSON, Elin f 3-9 0-4 2-2 RWTOR, MI g 2-7 2-6 0-0 RVDER, Gritt g 4-5 2-3 2-2 NYSTROM, Ellen g 2-5 0-2 0-0 AUSTGULEN, Stine 0-4 2-2 0-0 0-1 AUSTGULEN, Stine 0-4 2-2 0-2 0-0 AUSTGULEN, Stine 0-1 0-1 0-0 0-1 JOHNSON, Emmity 0-3 0-1 0-0 0-1 JOHNSON, Gabby 2-4 1-3 0-0 NICHOLS, Alicia 3-7 2-4 2-2 DUFY, Cattlin 1-7 0-3 4-5 2-4 2-2 DUFY, Cattlin 1-7 0-3 4-5 Team 7 244 2-4 1-3 0-0 NICHOLS, Althet 14-35 40.0% Mathattt-14-38 224.66 9	Player FG-FGA FG-FGA FG-FGA FT-FTA OT MARTIN, Sam f 6-12 1-4 0-0 0 GUSTAVSSON, Elin f 3-2 1-2 0-4 2-2 2 NEWTON, AJ g 2-7 2-6 0-0 1 2-2 2 NEWTON, AJ g 2-7 2-6 0-0 1 0-1 0-0 0 MARTIN, Sime g 2-5 0-0 0-0 0 0 1 0-1 0-0 0 MUSTGUEN, Sine 0-4 1-4 0-0 0 0 MESTDAGH, Hanne 1-4 0-0 0 0 10/HNSON, Emily 0-3 0-1 0-0 0 FKYKBO, Gabby 2-4 1-3 0-0 0 10/HNSON, Emily 0-3 2-4 2-2 1 1 1<	Player FG-FGA [FG-FGA] FT-FTA [Off Def MARTIN, Sam f 6-12 1-4 0.0 0.5 GUSTAVSSON, Elin f 3-9 0-4 2-2 2 NEWTON, AJ g 2-7 2-6 0.0 1 RVDER, Gritt g 4-5 2-3 2-2 1 MYSTROM, Ellen g 2-5 0-0 0.0 0 TMSTGUEN, Shine 0-2 0-2 0-0 0 0 THOMPSON, Hayley 0-1 0-1 0-0 0 0 THOMSO, Gabby 2-4 1-3 0-0 0 0 Team 1-7 0-3 4-5 4 2 1 DUFFY, Catilin 1-7 0-3 4-5 4 2 1 DUFFY, Catilin 1-7 0-3 4-5 4 1 1 Team 2 2 1-1 1 1 2 Totals 24-66	Player FG-FGA FG-FGA<	Player FG-FGA /FG-FGA FT-FTA Off Del Tot FF MARTIN, Sam f 6-12 1-4 0-0 0 5 5 GUSTAVSSON, F 3-9 2 2 3 2 1 0-0 0 0 1 1 2 2 3 2 1 0 0 0 1 1 2 2 3 2 1 0 0 0 1 1 2 2 1 0 0 0 1 1 2 2 2 0 0 0 1 1 1 0 0 0 0 0 0 0 1 1 1 0 0 0 0 0 0 1 1 1 0 0 0 0 1 1 1 0 0 0 0 0 1 1 1 1 1 1 0 0 <td< td=""><td>Player FG-FGA [FG-FGA] FT-FTA Off Def Tol PF TD MARTIN, Sam f 6-12 1-4 0-0 0 5 5 0 13 GUSTAVSSON, Elin f 9-0 0-4 2-2 2 6 0 1 1 2 2 6 0 1 1 2 2 8 2 8 2 8 2 8 2 8 2 8 2 8 2 8 2 8 2 8 2 8 2 8 2 8 2 8 2 8 7 7 1 1 2 2 2 8 7 7 1 1 7 1 1 7 0 1 1 1 4 3 0 0 0 0 0 0 0 0 0 1 1 1 1 1 1 1 1</td><td>Player FG-FGA FG-FGA<</td><td>Player FG-GA FG-FAA FF-FAA Off Def Tot F TP A TO MARTIN, Sam f 6-12 1-4 0-0 0 5 5 0 13 30 GUSTANSSON, I g 2-7 2-6 0-0 1 1 2 2 6 5 0 0 0 12 12 6 5 2 2 16 7 0 12 5 2 8 0 0 0 0 0 1 1 2 2 6 5 0 0 0 0 1 1 2 2 6 5 0</td><td>Player FG-FGA [FG-FGA] FT-FTA Off Def Tol FF TA D BA MARTIN, Sam f 6-12 1-4 0-0 0 5 5 0 13 3 0 0 GUSTAVSSON, Elin f 3-9 0-4 2-2 2 5 2 8 0</td><td>Player FG-FGA FG-FGA<</td></td<>	Player FG-FGA [FG-FGA] FT-FTA Off Def Tol PF TD MARTIN, Sam f 6-12 1-4 0-0 0 5 5 0 13 GUSTAVSSON, Elin f 9-0 0-4 2-2 2 6 0 1 1 2 2 6 0 1 1 2 2 8 2 8 2 8 2 8 2 8 2 8 2 8 2 8 2 8 2 8 2 8 2 8 2 8 2 8 2 8 7 7 1 1 2 2 2 8 7 7 1 1 7 1 1 7 0 1 1 1 4 3 0 0 0 0 0 0 0 0 0 1 1 1 1 1 1 1 1	Player FG-FGA FG-FGA<	Player FG-GA FG-FAA FF-FAA Off Def Tot F TP A TO MARTIN, Sam f 6-12 1-4 0-0 0 5 5 0 13 30 GUSTANSSON, I g 2-7 2-6 0-0 1 1 2 2 6 5 0 0 0 12 12 6 5 2 2 16 7 0 12 5 2 8 0 0 0 0 0 1 1 2 2 6 5 0 0 0 0 1 1 2 2 6 5 0	Player FG-FGA [FG-FGA] FT-FTA Off Def Tol FF TA D BA MARTIN, Sam f 6-12 1-4 0-0 0 5 5 0 13 3 0 0 GUSTAVSSON, Elin f 3-9 0-4 2-2 2 5 2 8 0	Player FG-FGA FG-FGA<

Officials: Clarke Stevens, Kent Johnson, Penny Davis Technical fouls: South Dakota Mines-None. Colorado State-None. Attendance: 999

core by periods	1st	2nd	Total		In	Off	2nd	Fast	
South Dakota Mines	29	18	47	Points SDMT	Paint	T/0	Chance	Break	
Colorado State	38	29	67	CS	20	4	12	10	2

1/2 - at San Diego State | <u>W, 64-61</u>

Col	orado State 64 • 9-3 (1	-0 MW) Total	3-Ptr		Do	boun	de							
##	Player				FT-FTA		Def		PF	TP	A	TO	Blk	Stl	Min
12	MARTIN, Sam	f	3-6	0-2	2-2	1	3	4	3	8	0	0	0	1	33
22	GUSTAVSSON, Elin	f	2-6	1-2	0-2	1	5	6	1	5	2	2	0	3	20
00	NEWTON, AJ	g	2-9	2-6	0-0	1	2	3	2	6	3	3	0	1	31
11	RYDER, Gritt	g	2-12	1-8	3-6	1	1	2	2	8	6	3	0	1	38
13	NYSTROM, Ellen	g	2-6	0-1	1-1	2	2	4	3	5	4	1	0	1	28
03	THOMPSON, Hayley		1-1	0-0	2-2	0	1	1	1	4	0	0	0	0	4
04	HESSELDAL, Emilie		0-0	0-0	0-0	1	0	1	1	0	0	2	0	0	3
24	NICHOLS, Alicia		2-4	1-3	3-6	3	2	5	2	8	0	1	0	0	15
33	DUFFY, Caitlin		5-11	5-7	5-6	0	4	4	2	20	2	0	1	1	28
	Team					1	1	2							
	Totals		19-55	10-29	16-25	11	21	32	17	64	17	12	1	8	200
3FG	% 1st Half: 6-16 37.5%	2nc	half: 4	25 36.0 13 30.8 -20 65.0	9% Gar	ne:	19-55 10-29 16-25	34	.5%						Deadball Rebounds 4

San Diego State 61 • 3-8 (0-1 MW)

			Total	3-Ptr		Rel	bour	ıds							
##	Player		FG-FGA	FG-FGA	FT-FTA	Off	Def	Tot	PF	TP	А	TO	Blk	Stl	Min
02	HUNTER, Khristina	f	2-7	0-1	3-4	4	3	7	5	7	2	6	0	0	28
12	SCURRY, Deajanae	f	1-3	0-0	0-2	3	3	6	4	2	1	4	1	1	22
13	WARREN, Cierra	С	7-15	0-0	2-6	5	5	10	2	16	0	1	0	2	27
21	JOHNSON, Chloe	g	1-2	0-0	0-0	0	1	1	1	2	0	0	0	0	14
24	LONG, Danesha	g	3-7	0-0	6-8	2	3	5	3	12	2	2	0	0	38
00	SMITH, Deidra		1-2	0-0	0-0	2	0	2	3	2	0	2	0	0	10
03	BOSTICK, Ariell		7-14	2-4	0-1	2	6	8	4	16	1	5	0	0	
05	CULBERSON, Chairese	9	1-6	1-5	1-2	0	5	5	3	4	0	0	1	2	28
23	LAWRENCE, Alyssa		0-1	0-0	0-0	0	1	1	0	0	0	0	0	0	5
_														_	
	Totals		23-57	3-10	12-23	19	29	48	25	61	6	20	2	5	200
3FG	Team 1 2 3 6 0 5 200 Totals 23-57 3-10 12-23 19 29 48 25 61 6 0 2 5 200 F6 % 15t Half: -24 37.5% 2nd half: 14-33 42.4% Game: 23-57 40.4% Deadball Deadball Recourds F7 14.1% 23.2% 5 100 25.2% 5 100 25.2% 5 100 14.1% 14.3% 25.5% 55.0% 10.2% 16.1% 16.2% 2 5 200 10.2% 17.1% 16.2% 2 5 200 10.2% 17.1% 16.3% 12.3% 12.3% 10.2% 16.2% 2 5 200 16.2% 16.2% 16.2% 2 10.2% 17.1% 16.2% 2 10.2% 16.2% 12.2% 16.2% 16.2% 2 16.2% 16.2% 16.2% 16.2% 17.1% 16.2%														
Tech	cials: Marianne Karp, Lisa Jo nnical fouls: Colorado State- ndance: 427				ione.										
	ore by periods			otal					In	Of		2nd	Fa		
	orado State	29		54			Poin	ts	Paint 14	T/0 22		hanc 2		eak N	Bench 32
San	Diego State	25	36 6	51			SDS	U	32	10		14			22
	FG - CS 2nd-00:33, SDSU 2nd- est lead - CS by 11 1st-11:30,			2:57.						core tie ead cha					



5 - vs. New Mexico | W, 62-50

New Mexico 50 • 5-7, 0-1 MW

NC	W MEXICO 50 • 5-7, 0-	T 14	I WW												
			Total	3-Ptr		Reb	oun	ds							
##	Player		FG-FGA	FG-FGA	FT-FTA	Off	Def	Tot	PF	TP	Α	TO	Blk	Stl	Min
13	SHUMPERT, Khadijah	f	3-9	0-0	2-2	3	3	6	2	8	0	0	1	1	18
32	KELLER, Kianna	f	1-4	0-1	0-0	1	4	5	1	2	4	2	1	0	32
12	OWENS, Bryce	g	4-13	2-5	0-0	2	2	4	2	10	2	4	0	2	35
15	BROWN, Antiesha	g	5-13	0-2	0-0	2	2	4	3	10	2	2	1	0	32
20	HALASZ, Sara	g	2-6	0-0	0-0	1	6	7	2	4	2	2	0	1	31
01	ALLEMAND, Brooke		3-5	2-3	0-0	1	1	2	1	8	2	1	0	1	14
04	LAPEYROLERIE, Alex		0-0	0-0	0-0	1	1	2	0	0	0	0	0	0	2
11	CHAVEZ, Alexa		2-6	0-0	0-0	3	1	4	4	4	0	2	0	0	19
25	MITCHELL, Brea		1-2	0-1	0-0	0	1	1	0	2	0	0	0	0	7
44	VAUGHN, Deeva		1-2	0-0	0-0	0	2	2	2	2	1	2	2	1	10
	Team					0	0	0				1			
	Totals		22-60	4-12	2-2	14	23	37	17	50	13	16	5	6	200
3FG	% 1st Half: 2-7 28.6%	2nd	i half: 2	-29 34.5 -5 40.0 -0 0.0	1% Gan	ne:	2-60 4-12 2-2	33	.7% 1.3% 00.0						Deadball ebounds 0

Colorado State 62 • 10-3, 2-0 MW

			Total	3-Ptr		Rel	oour	ıds							
##	Player		FG-FGA	FG-FGA	FT-FTA	Off	Def	Tot	PF	TP	Α	TO	Blk	Stl	Min
12	MARTIN, Sam	f	6-14	0-0	2-2	6	4	10	3	14	1	0	1	2	31
22	GUSTAVSSON, Elin	f	5-10	0-2	2-2	3	2	5	1	12	0	0	0	1	23
00	NEWTON, AJ	g	2-10	1-5	0-0	0	2	2	1	5	5	2	0	1	28
11	RYDER, Gritt	g	0-4	0-1	5-6	0	2	2	0	5	5	2	0	1	40
13	NYSTROM, Ellen	g	5-8	1-2	0-1	2	5	7	3	11	2	1	0	1	24
03	THOMPSON, Hayley		0-0	0-0	0-0	0	0	0	0	0	0	0	0	0	3
04	HESSELDAL, Emilie		1-2	0-0	0-0	0	0	0	1	2	0	0	0	0	4
24	NICHOLS, Alicia		1-4	0-1	1-1	1	1	2	1	3	1	4	0	2	20
33	DUFFY, Caitlin		3-9	1-5	3-4	3	3	6	0	10	0	2	0	2	27
	Team					1	5	6							
	Totals		23-61	3-16	13-16	16	24	40	10	62	14	11	1	10	200
3FC	6 % 1st Half: 2-9 22.2%	2nd		29 31.0 -7 14.3 -11 90.9	1% Gan	ne: 1 ne: ne: 1	3-16	18	.7% .8% .3%						Deadball tebounds 2
Offic	cials: Melissa Barlow, Kyle Baci	on,	Julie Kror	nmenhoek	c .										

Technical fouls: New Mexico-None. Colorado State-None. Attendance: 1125

Score by periods 1st 2nd Total 28 22 50 33 29 62 In Off 2nd Fast Points Paint T/O Chance Break Bench NM 24 12 13 8 16 CS 28 15 24 6 15 New Mexico Colorado State Last FG - NM 2nd-00: 12, CS 2nd-02: 06. Largest lead - NM by 5 1st-05: 32, CS by 15 2nd-00: 28. Score tied - 2 times. Lead changed - 3 times

1/11 - at Fresno State | L, 60-50

Colorado State 50 • 11-4, 3-1 MW

			Total	3-Ptr		Rel	oun	nds .							
##	Player		FG-FGA	FG-FGA	FT-FTA	Off	Def	Tot	PF	TP	Α	TO	Blk	Stl	Min
12	MARTIN, Sam	f	5-11	0-1	0-0	1	3	4	2	10	0	0	1	0	35
22	GUSTAVSSON, Elin	f	3-9	0-2	0-0	3	6	9	2	6	0	1	0	3	33
00	NEWTON, AJ	g	3-13	1-4	2-2	1	1	2	4	9	3	2	0	1	35
11	RYDER, Gritt	g	0-3	0-3	1-2	0	3	3	2	1	3	9	0	0	31
13	NYSTROM, Ellen	g	6-13	0-0	5-6	0	6	6	4	17	1	3	0	1	35
14	FRYKBO, Gabby		0-0	0-0	0-0	0	0	0	0	0	0	0	0	0	2
24	NICHOLS, Alicia		0-0	0-0	2-2	0	4	4	2	2	0	0	1	0	10
33	DUFFY, Caitlin		1-2	1-1	2-3	0	2	2	2	5	1	0	0	0	19
_	Team					2	2	4							
_	Totals		18-51	2-11	12-15	7	27	34	18	50	8	15	2	5	200
3FC	6 % 1st Half: 1-7 14.3% 2	nc	half: 1	-23 39.1 -4 25.0 -9 77.8	1% Gan	ne: 1 ne: ne: 1	2-11	18	.3% .2% .0%						Deadball ebounds 1

Fresno State 60 • 10-5, 4-0 MW

			Total	3-Ptr		Rel	boun	ds .							
##	Player		FG-FGA	FG-FGA	FT-FTA	Off	Def	Tot	PF	TP	Α	TO	Blk	Stl	Min
10	SHEEDY, Alex	f	3-12	0-4	2-2	1	4	5	1	8	1	3	0	6	30
15	VANDENBERG, Jacinta	С	5-9	0-0	2-2	1	4	5	3	12	1	2	1	0	21
05	FARLEY, Bree	g	4-8	0-4	1-1	2	2	4	1	9	3	1	1	1	33
22	DRAPER, Robin	g	2-6	1-3	0-0	0	0	0	3	5	1	2	0	1	26
33	THOMPSON, Taylor	g	6-9	2-4	5-6	2	7	9	1	19	4	0	1	2	40
01	FOX, Raven		0-1	0-0	0-0	0	0	0	0	0	0	1	0	0	5
11	FURR, Alex		0-4	0-3	0-0	0	1	1	1	0	0	0	0	2	19
25	FAULK, Moriah		3-7	1-4	0-0	0	7	7	4	7	2	1	0	0	26
	Team					1	3	4				3			
	Totals		23-56	4-22	10-11	7	28	35	14	60	12	13	3	12	200
3FC F Offi Tecl	5 % 1st Half: 3-10 30.0%	2nc 2nc ven	l half: 1- l half: 2 s, Janetta		1% Gar 1% Gar	ne: 1 ne: ne: 1	4-22	18	.1% 1.2% 1.9%						Deadball Sebounds O

1/8 - San José State | W, 101-60

San Jose State 60 • 6-8, 0-3

			Total	3-Ptr		Re	bour	ıds							
##	Player		FG-FGA	FG-FGA	FT-FTA	Off	Def	Tot	PF	TP	Α	TO	Blk	Stl	Min
11	SMITH, Jasmine	f	10-17	0-0	2-3	5	8	13	2	22	2	2	2	3	33
15	JAMES, Classye	g	3-13	0-2	0-0	2	1	3	2	6	2	3	0	0	24
21	HALL, Britta	g	1-4	1-3	0-0	0	0	0	1	3	1	2	0	1	27
34	CUNNIGAN, Ta'Rea	g	2-14	1-7	3-4	1	5	6	5	8	4	3	1	1	34
40	WOODBERRY, Rebecca	ġ	3-15	2-10	3-3	3	5	8	0	11	1	0	0	0	32
03	BAIRD, Paris		1-4	0-1	0-0	1	2	3	1	2	2	0	0	0	14
20	WEST, Rachol		0-2	0-2	0-0	0	0	0	2	0	0	2	0	0	13
24	TAUALA, Jayzyl		3-8	2-3	0-0	0	1	1	0	8	2	2	0	0	23
_	Team					3	2	5							
	Totals		23-77	6-28	8-10	15	24	39	13	60	14	14	3	5	200
3FC	6 % 1st Half: 3-14 21.4%	2ni	i half: 3-	-40 25.0 -14 21.4 -2 100	% Gar		23-73 6-28 8-10	21	.9% .4% .0%						Deadball ebounds 0,1

Colorado State 101 • 11-3, 3-0

			Total	3-Ptr		Rel	bour	ıds _							
##	Player		FG-FGA	FG-FGA	FT-FTA	Off	Def	Tot	PF	TP	Α	TO	Blk	Stl	Min
12	MARTIN, Sam	f	7-9	0-0	2-2	0	3	3	0	16	1	0	1	0	19
22	GUSTAVSSON, Elin	f	8-12	1-2	0-2	6	5	11	2	17	2	0	1	0	16
00	NEWTON, AJ	3	7-9	6-7	2-4	0	0	0	1	22	5	3	1	3	27
11	RYDER, Gritt	1	1-3	1-2	0-0	0	3	3	2	3	5	0	0	1	15
13	NYSTROM, Ellen	9	4-7	0-1	3-4	4	10	14	1	11	10	3	3	0	27
03	THOMPSON, Hayley		3-9	2-4	0-0	0	5	5	0	8	3	0	0	0	23
04	HESSELDAL, Emilie		0-4	0-0	0-0	2	2	4	1	0	1	0	0	0	10
05	MESTDAGH, Hanne		0-3	0-3	0-0	1	3	4	1	0	1	0	0	0	11
10	JOHNSON, Emily		1-3	0-0	0-0	0	2	2	1	2	2	2	0	1	9
14	FRYKBO, Gabby		4-10	0-3	0-0	1	0	1	0	8	1	2	0	0	15
24	NICHOLS, Alicia		2-6	0-0	1-2	2	5	7	1	5	0	0	3	0	13
33	DUFFY, Caitlin		3-7	3-7	0-0	1	0	1	0	9	0	1	0	1	15
_	Team					2	3	5							
	Totals		40-82	13-29	8-14	19	41	60	10	101	31	11	9	6	200
3FC	6 % 1st Half: 8-17 47.1% 2	nd	half: 5-	-42 45.2 12 41.7 -4 75.0	% Gar	ne: 1	10-82 13-29 8-14	9 44	.8% .8% .1%						Deadball ebounds 4

Officials: Brenda Pantoja, Jack Jones, Eric Larson Technical fouls: San Jose State-None. Colorado State-None. Attendance: 968

re by periods	1st	2nd	Total		In	Off	2nd	Fast	
n Jose State	35	25	60	Points	Paint 30	T/0	Chance	Break	
Colorado State	55	46	101	SJ CS	3U 42	8 23	11	14	

1/15 - Utah State | W, 88-78

Utah State 78 • 8-7, 2-2

			Total	3-Ptr		Rel	oour	ıds							
##	Player		FG-FGA	FG-FGA	FT-FTA	Off	Def	Tot	PF	TP	A	TO	Blk	Stl	Min
05	BAIRSTOW, Stephanie	f	3-10	2-4	2-2	0	4	4	4	10	0	2	0	0	26
44	VAAULU, Franny	f	4-8	0-0	2-3	2	4	6	3	10	2	2	1	4	28
02	NELSON, Elise	g	2-5	0-0	5-6	4	4	8	2	9	4	1	0	3	36
03	SCHLOTT, Jennifer	g	7-18	1-5	9-12	0	2	2	3	24	6	4	0	3	39
32	TURNER, Cristal	g	0-5	0-4	0-0	0	1	1	3	0	0	3	0	2	20
11	CLONINGER, Shelby		2-6	1-4	2-3	1	1	2	0	7	0	0	0	1	11
20	MILES, Mariah		0-0	0-0	0-0	0	0	0	0	0	0	0	0	0	1
22	DJUKIC, Tijana		1-3	0-0	4-4	1	2	3	0	6	0	0	0	0	7
23	LANDRETH, Liz		1-2	1-1	0-0	1	0	1	0	3	1	0	0	0	4
24	PORTER, Jasmine		2-4	2-4	0-0	0	1	1	0	6	0	2	2	1	10
50	STRIKAS, Ingrida		1-6	0-0	1-1	2	2	4	4	3	1	0	0	1	18
	Team					2	2	4							
	Totals		23-67	7-22	25-31	13	23	36	19	78	14	14	3	15	200
3FC	G % 1st Half: 4-8 50.0%	2nc		-39 38.5 14 21.4 -19 78.9	1% Gan	ne:	23-67 7-22 25-3	31	.3% .8% 0.6%						Deadball lebounds 2

Colorado State 88 • 12-4, 4-1

			Total	3-Ptr		Re	bour	ıds							
##	Player		FG-FGA	FG-FGA	FT-FTA	Off	Def	Tot	PF	TP	A	TO	Blk	Stl	Min
12	MARTIN, Sam	f	7-16	1-2	2-2	4	6	10	4	17	0	4	3	1	31
22	GUSTAVSSON, Elin	f	7-10	1-3	1-3	2	5	7	3	16	1	4	0	0	28
00	NEWTON, AJ	g	3-5	3-5	0-0	0	2	2	3	9	3	4	0	0	22
11	RYDER, Gritt	g	4-7	0-2	2-2	0	5	5	2	10		3	0	1	37
13	NYSTROM, Ellen	g	6-11	0-1	4-5	3	8	11	2	16	5	3	0	0	31
03	THOMPSON, Hayley		0-1	0-1	0-0	0	0	0	0	0	1	0	0	0	7
04	HESSELDAL, Emilie		0-1	0-0	0-1	0	1	1	1	0	0	0	0	0	3
05	MESTDAGH, Hanne		0-0	0-0	0-0	0	0	0	0	0	0	0	0	1	2
10	JOHNSON, Emily		0-0	0-0	0-0	0	2	2	1	0	0	4	0	0	2
14	FRYKBO, Gabby		0-1	0-1	0-0	0	0	0	1	0	1	1	0	0	6
24	NICHOLS, Alicia		0-3	0-0	0-0	2	1	3	2	0	0	0	1	0	9
33	DUFFY, Caitlin		6-9	4-7	4-5	0	1	1	4	20	0	1	1	2	22
	Team					2	4	6							
	Totals		33-64	9-22	13-18	13	35	48	23	88	25	24	5	5	200
3FG FT Offic Tech	% 1st Half: 20-34 58.8% % 1st Half: 5-10 50.0% % 1st Half: 8-11 72.7% ials: Scotty Hermann, Lisa . inical fouls: Utah State-Non indance: 1091	2nc 2nc lones,	l half: 5 Wanda S	-12 33.3 -7 71.4 zeremeta	1% Gan 1% Gan	ne: : ne: : ne: :	9-22	40	.9%						Deadball lebounds 0
Sco	re by periods			otal					In	C		2nd		ast	
	n State	30		78			Poin	ts	Paint 26	T. 2		Chano 17		eak 0	Bench 25
Cold	rado State	53	35 8	38			CS		36	1		12		9	20
	FG - US 2nd-00:00, CS 2nd-04 st lead - US None, CS by 31 2		29.							core t ead cf					

Last FG - CS 2nd-00:01, FS 2nd-00:13. Largest lead - CS by 7 1st-14:47, FS by 13 1st-01:04.

 1st
 2nd
 Total

 24
 26
 50

 37
 23
 60

 In
 Off
 2nd
 Fast

 Points
 Paint
 T/O
 Chance
 Break
 Bench

 CS
 16
 8
 5
 4
 7

 FS
 26
 20
 9
 8
 7

Score tied - 2 times. Lead changed - 2 times

Score by periods

Colorado State Fresno State

1/18 - at Air Force | W, 87-49

Colorado State 87 • 13-4, 5-1

CO	iorado State 87 • 13-4	ł, 5	-1												
			Total	3-Ptr		Rel	oun	ds							
++	Player		FG-FGA	FG-FGA	FT-FTA	Off	Def	Tot	PF	TP	A	TO	Blk	Stl	Min
12	MARTIN, Sam	f	7-7	3-3	0-0	0	2	2	2	17	2	2	2	1	25
22	GUSTAVSSON, Elin	f	4-9	0-3	0-0	2	6	8	2	8	0	2	0	1	25
00	NEWTON, AJ	g	4-10	2-4	3-4	1	1	2	2	13	5	0	0	0	24
11	RYDER, Gritt	g	4-6	1-3	2-2	1	2	3	3	11	8	2	0	2	29
13	NYSTROM, Ellen	g	3-7	1-2	1-1	0	7	7	1	8	4	3	0	0	26
03	THOMPSON, Hayley		0-1	0-0	0-1	1	3	4	0	0	0	0	1	0	10
04	HESSELDAL, Emilie		1-1	0-0	0-0	0	0	0	1	2	1	0	0	2	7
05	MESTDAGH, Hanne		1-4	0-3	0-0	0	1	1	0	2	1	0	0	0	4
10	JOHNSON, Emily		0-2	0-1	2-2	0	1	1	0	2	2	1	0	1	5
14	FRYKBO, Gabby		2-3	0-1	0-0	3	1	4	0	4	0	0	0	0	8
24	NICHOLS, Alicia		4-6	1-2	0-0	0	2	2	2	9	1	2	1	1	17
33	DUFFY, Caitlin		3-6	3-6	2-2	1	3	4	2	11	2	0	0	2	20
_	Team					3	2	5							
	Totals		33-62	11-28	10-12	12	31	43	15	87	26	12	4	10	200
3F0	6 % 1st Half: 17-30 56.7% 6 % 1st Half: 4-11 36.4% 7% 1st Half: 3-3 100.0	2nc	half: 7	-32 50.0 17 41.2 -9 77.8	% Gar	ne: 3 ne: 1 ne: 1	1-28	3 39	8.2% 9.3% 8.3%						Deadball Sebounds 1

Air Force 49 • 1-15, 0-6

			Total	3-Ptr		Reb	our	ıds							
++	Player		FG-FGA	FG-FGA	FT-FTA	Off	Def	Tot	PF	TP	Α	TO	Blk	Stl	Min
22	PHILPOT, Madeleine	f	1-5	0-2	0-0	2	3	5	1	2	1	2	0	1	24
34	BYRD, Missy	f	1-3	0-0	0-1	0	1	1	5	2	0	2	0	1	13
03	BLAGOWSKY, Jimi	g	4-13	2-7	2-2	1	1	2	0	12	4	3	0	1	31
11	MEDINA, Cherae	g	6-13	2-5	0-1	1	1	2	3	14	5	3	0	1	36
20	THOMPSON, Camille	g	2-13	0-5	0-0	2	3	5	1	4	2	1	1	0	28
01	LUJAN, Kelly		0-0	0-0	0-0	0	3	3	1	0	2	2	0	0	15
04	GRAHAM, Sydney		0-1	0-0	0-0	0	0	0	0	0	0	0	0	0	4
14	LEWIS, Lindsey		7-10	0-0	1-1	0	3	3	3	15	2	0	0	0	33
21	CAVANAUGH, Mary		0-1	0-1	0-0	0	1	1	0	0	0	1	0	0	5
45	JACKSON, Myah		0-0	0-0	0-0	1	1	2	0	0	2	1	0	0	11
	Team					2	1	3							
	Totals		21-59	4-20	3-5	9	18	27	14	49	18	15	1	4	200
3FC FT	% 1st Half: 3-14 21.4% % 1st Half: 2-2 100.0	2nd 2nd	i half: 1	-6 16.7 -3 33.3	% Gar	ne: 4	1-54 1-20 3-5	20	5.6% 0.0% 0.0%						Deadball tebounds 0

Officials: Chuck Gonzalez, Tiffany Byrd, Randy Campbell Technical fouls: Colorado State-None. Air Force-None. Attendance: 635

Score by periods	1st	2nd	Total		In	Off	2nd	Fast	
Colorado State	41	46	87	Points	Paint	T/0		Break	Benc
Air Force	25	24	49	CS AF	24 16	22 17	18 6	8	30 15
Last FG - CS 2nd-00:37, AF 2nd-1 Largest lead - CS by 38 2nd-00:3		one.					l - 1 time. Iged - 0 ti		

1/29 - Nevada | W, 71-64

Nevada 64 • 9-10, 4-4 MW

			Total	3-Ptr		Re	bour	ıds							
##	Player		FG-FGA	FG-FGA	FT-FTA	Off	Def	Tot	PF	TP	А	TO	Blk	Stl	Min
24	BURNS, Emily	f	3-8	1-2	0-0	2	5	7	2	7	2	2	0	0	21
55	MUNGEDI, Mimi	С	1-5	0-0	1-2	2	2	4	1	3	0	1	0	0	15
03	SHARP, Danika	g	3-13	1-8	0-0	1	1	2	2	7	4	1	1	0	29
13	MOE, Terilyn	g	2-12	1-4	3-4	2	3	5	3	8	3	2	0	0	31
32	WIDEMAN, Arielle	g	5-11	1-4	0-0	2	2	4	1	11	3	2	0	1	31
01	JONES, Ashlee		2-2	2-2	0-0	1	0	1	2	6	0	0	0	0	11
10	CAMERON, Anna		0-0	0-0	0-0	1	0	1	1	0	1	0	2	0	9
14	JOHNSON, Aja		2-6	0-0	0-2	7	2	9	3	4	0	0	0	0	15
15	KAELIN, Kelsey		0-0	0-0	0-0	0	0	0	0	0	0	0	0	0	3
20	SHELBOURN, Julia		0-0	0-0	0-0	0	0	0	1	0	1	0	0	0	6
21	LESURE, Nyasha		7-13	0-0	2-2	3	5	8	2	16	1	1	1	0	22
44	SMITH, Amber		1-4	0-1	0-0	1	1	2	0	2	1	1	0	0	7
	Team					3	0	3							
	Totals		26-74	6-21	6-10	25	21	46	18	64	16	10	4	1	200
3FG	% 1st Half: 4-11 36.4%	200	i half: 2-	i-37 40.5 -10 20.0 I-4 25.0	9% Gar	ne:	26-7/ 6-21 6-10	28	5.1% 8.6% 0.0%						eadball ebound 0

Colorado State 71 • 15-4, 7-1 MW

Last FG - NV 2nd-01:57, CS 2nd-01:32. Largest lead - NV by 4 2nd-11:36, CS by 8 1st-09:01.

		'	Total	3-Ptr		Rel	boun	ds							
##	Player		FG-FGA	FG-FGA	FT-FTA	Off	Def	Tot	PF	TP	Α	TO	Blk	Stl	Min
12	MARTIN, Sam	f	6-10	1-3	0-0	3	2	5	1	13	2	0	5	1	36
22	GUSTAVSSON, Elin	f	5-5	0-0	1-2	2	4	6	4	11	1	1	1	0	21
00	NEWTON, AJ	g	1-7	1-4	2-2	0	1	1	1	5	2	2	1	0	25
11	RYDER, Gritt	g	6-13	1-3	5-6	1	5	6	1	18	1	1	0	2	39
13	NYSTROM, Ellen	g	2-9	0-1	7-10	1	9	10	2	11	7	2	1	1	33
03	THOMPSON, Hayley		0-0	0-0	0-0	0	0	0	0	0	0	0	0	0	2
04	HESSELDAL, Emilie		0-0	0-0	0-0	1	0	1	0	0	0	0	0	0	3
24	NICHOLS, Alicia		3-6	0-0	0-0	0	0	0	0	6	0	0	2	1	17
33	DUFFY, Caitlin		1-4	1-3	4-4	3	4	7	3	7	2	2	0	0	24
	Team					1	2	3							
	Totals		24-54	4-14	19-24	12	27	39	12	71	15	8	10	5	200
3FG	i % 1st Half: 12-29 41.4% i % 1st Half: 2-8 25.0% i % 1st Half: 4-4 100.0	2nc		-25 48.0 -6 33.3 -20 75.0	% Gar	ne: 2 ne: ne: 1	4-14	28	1.4% 8.6% 9.2%						Deadbai Vebound 2
Tech Atter	tials: Shelley Nakasone, Kyle nnical fouls: Nevada-None. C ndance: 1202	olorai	do State-I	None.											
	re by periods			otal					In	0		2nd		ist	
Nev		31		54			Poin NV	ts	Paint 26	T/		21		eak 6	Bench 28
Cold	orado State	30	41 7	71			CS		36	1		8		5	13

Score tied - 9 times. Lead changed - 13 times.

1/25 - at New Mexico | W, 62-57

Colorado State 62 • 14-4 (6-1 MW)

		Total	3-Ptr		Rel	bour	nds							
44	Player	FG-FGA	FG-FGA	FT-FTA	Off	Def	Tot	PF	TP	Α	TO	Blk	Stl	Min
12	MARTIN, Sam f	4-7	0-1	1-2	2	4	6	4	9	0	1	3	1	30
22	GUSTAVSSON, Elin f	0-4	0-1	0-0	0	1	1	2	0	0	2	0	0	13
00	NEWTON, AJ g	8-14	4-6	4-6	0	3	3	2	24	4	3	0	1	38
11	RYDER, Gritt g	5-11	1-4	4-5	0	10	10	3	15	3	0	0	0	37
13	NYSTROM, Ellen g	2-6	0-1	1-4	1	4	5	2	5	1	3	1	0	30
03	THOMPSON, Hayley	0-0	0-0	0-0	0	1	1	0	0	0	0	0	0	2
04	HESSELDAL, Emilie	0-0	0-0	0-0	0	2	2	0	0	0	0	0	0	3
14	FRYKBO, Gabby	0-1	0-1	0-0	0	0	0	0	0	0	0	0	0	1
24	NICHOLS, Alicia	0-0	0-0	1-4	0	1	1	3	1	0	0	0	1	16
33	DUFFY, Caitlin	3-7	2-4	0-2	1	5	6	2	8	2	3	0	1	30
	Team				1	3	4							
	Totals	22-50	7-18	11-23	5	34	39	18	62	10	12	4	4	200
3FC	% 1st Half: 5-13 38.5% 2n	d half: 10 d half: 2 d half: 10	-5 40.0	1% Gar		22-50 7-18 11-23	38	.0% .9% .8%						Deadball lebounds 4

New Mexico 57 • 7-11 (2-5 MW)

			Total	3-Ptr		Ret	our	nds							
44	Player		FG-FGA	FG-FGA	FT-FTA	Off	Def	Tot	PF	TP	А	TO	Blk	Stl	Min
44	VAUGHN, Deeva	f	2-6	0-3	7-8	2	2	4	3	11	0	0	1	1	28
32	KELLER, Kianna	С	2-5	0-1	2-5	2	3	5	2	6	0	0	0	0	21
12	OWENS, Bryce	g	4-10	1-5	0-2	0	4	4	1	9	3	0	0	3	33
15	BROWN, Antiesha	g	2-10	0-2	3-4	1	6	7	4	7	1	2	0	0	25
20	HALASZ, Sara	ġ	1-12	0-3	0-1	3	11	14	2	2	5	2	1	1	35
01	ALLEMAND, Brooke		1-3	1-2	0-0	0	1	1	2	3	1	2	0	0	14
03	GREENWOOD, Josie		0-1	0-0	0-0	0	0	0	0	0	0	0	0	1	2
04	LAPEYROLERIE, Alex		1-3	0-1	0-0	2	0	2	1	2	0	1	0	0	6
11	CHAVEZ, Alexa		0-0	0-0	0-0	0	0	0	0	0	0	0	0	0	2
13	SHUMPERT, Khadijah		6-10	0-0	2-2	3	1	4	4	14	0	0	0	1	28
25	MITCHELL, Brea		1-4	1-2	0-0	0	1	1	0	3	1	0	0	0	6
	Team					2	1	3				1			
	Totals		20-64	3-19	14-22	15	30	45	19	57	11	8	2	7	200
3FG FT	% 1st Half: 2-9 22.2%	2nc 2nc	i half: 11	-10 10.0 -14 78.6	% Gan	ne: 2 ne: 3 ne: 1	3-19	15	.3% .8% .6%						Deadball ebounds 3,1
	idis. Peter Colorado Stato No														

Technical fouls: Colorado State-None. New Mexico-None. Attendance: 6431

 Score by periods
 1st
 2nd
 Total

 Colorado State
 30
 32
 62

 New Mexico
 27
 30
 57

Last FG - CS 2nd-00:38, NM 2nd-02:43. Largest lead - CS by 9 1st-11:18, NM by 7 2nd-06:21. Score tied - 3 times. Lead changed - 5 times.

 In
 Off
 2nd
 Fast

 Points
 Paint
 T/O
 Chance
 Break
 Bench

 CS
 26
 5
 5
 2
 9

 NM
 22
 11
 9
 9
 22

2/1 - San Diego State | W, 95-48

Sa	n Diego State 48 • 7-1	1,	4-4 MW Total	J 3-Ptr		Dok	oun	de							
##	Player				FT-FTA				PF	TP	A	то	Blk	Stl	Min
02	HUNTER, Khristina	f	1-7	0-0	1-2	3	2	5	1	3	0	3	0	1	25
12	SCURRY, Deajanae	f	1-9	1-3	0-0	1	5	6	0	3	4	3	0	0	21
13	WARREN, Cierra	С	2-6	0-0	2-3	1	2	3	2	6	1	0	0	1	23
03	BOSTICK, Ariell	g	5-8	2-3	3-4	0	5	5	2	15	1	5	1	0	26
24	LONG, Danesha	g	6-15	2-6	2-2	4	1	5	2	16	1	0	0	1	35
00	SMITH, Deidra		2-5	0-1	1-3	5	0	5	2	5	0	5	0	1	21
05	CULBERSON, Chairese		0-6	0-2	0-0	1	2	3	1	0	0	3	0	0	27
21	JOHNSON, Chloe		0-3	0-1	0-0	0	1	1	2	0	0	4	0	0	15
23	LAWRENCE, Alyssa		0-0	0-0	0-0	0	1	1	0	0	0	0	0	0	7
	Team					3	2	5				1			
_	Totals		17-59	5-16	9-14	18	21	39	12	48	7	24	1	4	200
3FG	% 1st Half: 3-8 37.5%	2nc	half: 2	-29 31.0 -8 25.0 -3 66.7	9% Gar	ne:	7-59 5-16 9-14	31	.8% .3% .3%						Deadball Tebounds 1

Colorado State 95 • 16-4, 8-1 MW

	orauo State 95 • 10-4, o	Total	3-Ptr		Rel	our	ıds							
**	Player		FG-FGA	FT-FTA				PF	TP	A	TO	Blk	Stl	Min
12	MARTIN, Sam f	6-8	2-4	0-0	0	2	2	3	14	0	0	2	1	19
22	GUSTAVSSON, Elin f	4-8	1-2	0-0	2	3	5	1	9	0	2	0	1	20
00	NEWTON, AJ g	8-13	7-10	0-0	0	3	3	2	23	6	0	0	2	27
11	RYDER, Gritt g	2-4	1-3	0-0	0	2	2	2	5	7	1	0	1	23
3	NYSTROM, Ellen g	3-5	0-0	4-4	1	2	3	1	10	3	1	1	0	22
13	THOMPSON, Hayley	4-5	1-2	0-1	1	6	7	0	9	0	0	0	2	16
14	HESSELDAL, Emilie	0-2	0-0	2-2	2	2	4	2	2	2	1	0	2	21
15	MESTDAGH, Hanne	2-4	2-4	0-0	1	1	2	0	6	1	0	0	1	8
0	JOHNSON, Emily	0-2	0-1	0-0	0	0	0	3	0	3	2	0	0	8
4	FRYKBO, Gabby	2-5	2-4	0-0	1	1	2	1	6	1	0	0	0	11
24	NICHOLS, Alicia	1-2	0-0	0-0	0	2	2	0	2	2	0	1	0	11
13	DUFFY, Caitlin	3-5	3-5	0-0	0	1	1	1	9	6	2	0	2	14
	Team				0	3	3							
	Totals	35-63	19-35	6-7	8	28	36	16	95	31	9	4	12	200
3FG	% 1st Half: 9-17 52.9% 2n	d half: 11 d half: 10 d half: 4		5% Gan	ne: 3 ne: 1 ne:		5 54	.6% .3% .7%						Deadball Nebounds O
Tech	ials: Melissa Barlow, Chuck Gonz Inical fouls: San Diego State-Non ndance: 1688													

 Score by periods
 1st
 2nd
 Total
 In
 Off
 2nd
 fast

 San Diego State
 26
 22
 48
 Points
 Paint 1/0
 Charce
 Break
 Brenk

 Colorado State
 47
 48
 95
 CS
 26
 29
 10
 4

Last FG - SDSU 2nd-00:38, CS 2nd-00:22. Largest lead - SDSU by 3 1st-19:09, CS by 51 2nd-02:24.

2014-15 COLORADO STATE WOMEN'S BASKETBALL

Score tied - 2 times. Lead changed - 1 time

′5 - at UNLV | W, 66-48

do State 66 e 17-4 9-1 MW

Со	lorado State 66 • 17-4	I, 9	-1 MW												
			Total	3-Ptr			oun	ds .							
88	Player		FG-FGA	FG-FGA	FT-FTA	Off	Def	Tot	PF	TP	Α	TO	Blk	Stl	Min
12	MARTIN, Sam	f	3-11	0-4	4-4	1	6	7	3	10	3	1	1	2	37
22	GUSTAVSSON, Elin	f	12-21	1-4	1-4	1	3	4	1	26	0	3	1	3	31
00	NEWTON, AJ	g	2-7	1-5	3-5	0	1	1	1	8	2	0	0	2	34
11	RYDER, Gritt	g	2-8	1-3	5-5	3	4	7	1	10	3	1	0	3	35
13	NYSTROM, Ellen	g	2-5	0-1	3-4	1	6	7	3	7	7	2	0	4	29
33	THOMPSON, Hayley		0-0	0-0	0-0	0	0	0	0	0	0	0	0	0	1
34	HESSELDAL, Emilie		0-0	0-0	0-0	0	0	0	0	0	0	0	0	0	3
05	MESTDAGH, Hanne		0-1	0-1	0-0	0	1	1	0	0	0	0	0	0	1
14	FRYKBO, Gabby		0-0	0-0	0-0	0	0	0	0	0	0	0	0	0	1
24	NICHOLS, Alicia		0-0	0-0	0-0	3	3	6	1	0	1	1	0	1	12
33	DUFFY, Caitlin		1-4	1-4	2-2	0	2	2	1	5	2	2	0	0	16
	Team					2	2	4							
	Totals		22-57	4-22	18-24	11	28	39	11	66	18	10	2	15	200
BFC	5 % 1st Half: 13-29 44.8% 5 % 1st Half: 3-11 27.3% T % 1st Half: 7-9 77.8%	2nd		28 32.1 11 9.1 -15 73.3	% Gan	ne: 2 ne: 4 ne: 1	1-22	18	.2%						Deadba ebouni 2
3FC F1	G % 1st Half: 3-11 27.3%	2nd 2nd	l half: 1- l half: 11	-11 9.1 -15 73.3	% Gan	ne: 4 ne: 1	1-22 8-24	18 75	.2%						ebound
SFC FT	3 % 1st Half: 3-11 27.3% T % 1st Half: 7-9 77.8% ILV 48 • 9-13, 6-4 MW	2nd 2nd	I half: 1- I half: 11 Total	11 9.1 -15 73.3 3-Ptr	% Gan 1% Gan	ne: 4 ne: 1 Reb	1-22 8-24	18 75 ds	.2% .0%					R	eboun 2
SFC FT	3 % 1st Half: 3-11 27.3% 7 % 1st Half: 7-9 77.8% ILV 48 • 9-13, 6-4 MW Player	2nd 2nd	half: 1- half: 11 Total FG-FGA	11 9.1 -15 73.3 3-Ptr FG-FGA	% Gan % Gan	ne: 1 Reb	1-22 8-24 ioun Def	18 75 ds Tot	2% .0% PF	TP			Blk	R	eboun 2 Min
3FC FT UN ##	3 % 1st Half: 3-11 27.3% T % 1st Half: 7-9 77.8% NLV 48 • 9-13, 6-4 MW Player CESARZ, Alana	2nd 2nd	Total FG-FGA	11 9.1 -15 73.3 3-Ptr FG-FGA 1-3	% Gan % Gan FT-FTA 1-2	ne: 4 ne: 1 Reb Off 3	1-22 8-24 ioun <u>Def</u> 2	18 75 ds Tot 5	.2% .0% PF 1	10	1	3	0	R Stl	eboun 2 Min 32
3FC FT UN ##	3 % 1st Half: 3-11 27.3% 7 % 1st Half: 7-9 77.8% HLV 48 • 9-13, 6-4 MW Player CESARZ, Alana ROHDE, Aley	2nd 2nd f C	Total FG-FGA 4-10 1-4	11 9.1 -15 73.3 3-Ptr FG-FGA 1-3 0-0	% Gan 1% Gan FT-FTA 1-2 0-0	ne: 4 ne: 1 Reb Off 3 1	1-22 8-24 ioun Def 2 5	18 75 ds Tot 5 6	.2% .0% PF 1 2	10	1 0	3 2	0	R Stl 1 0	eboun 2 Min 32 19
3FC F1 UN ## 24	3 % 1st Half: 3-11 27.3% 7% 1st Half: 7-9 77.8% ILV 48 • 9-13, 6-4 MW Player CESARZ, Alana ROHDE, Aley HAYNES, Rmanii	2nd 2nd	Total FG-FGA 4-10 1-4 1-3	11 9.1 -15 73.3 3-Ptr FG-FGA 1-3 0-0 1-3	% Gan % Gan % Gan 1-2 0-0 0-0	ne: 4 ne: 1 Reb Off 3 1 2	1-22 8-24 ioun Def 2 5 5	18 75 ds Tot 5 6 7	2% .0% PF 1 2 4	10 2 3	1 0 3	3 2 6	000000000000000000000000000000000000000	R Stl 1 0 1	eboun 2 Min 32 19 30
3FC F1	3 % 1st Haif: 3-11 27.3% 7 % 1st Haif: 7-9 77.8% ILV 48 • 9-13, 6-4 MW Player CESARZ, Alana ROHDE, Aley HAYNES, Rmanii BELL, Mia	2nd 2nd f C	half: 1- half: 11 FG-FGA 4-10 1-4 1-3 5-16	11 9.1 -15 73.3 -15 73.3 -15 73.3 -15 73.3 -15 73.3 -15 73.3 -10 -15 73.3 -10 -15 73.3 -10 -15 73.3 -10 -15 73.3	% Gan % Gan 1-2 0-0 0-0 0-0	ne: 4 Reb Off 3 1 2 1	1-22 8-24 oun Def 2 5 5 2	18 75 ds Tot 5 6 7 3	2% .0% PF 1 2 4 2	10 2 3 13	1 0 3 3	3 2 6 2	0 0 0	R Stl 1 0 1	eboun 2 Min 32 19 30 38
3FC F1 UN ## 24	3 % 1st Half: 3-11 27.3% 7 % 1st Half: 7-9 77.8% ILV 48 • 9-13, 6-4 MW Player CESARZ, Alana ROHDE, Aley HAYNES, Rmanii BELL, Mia MILLER, Danielle	2nd 2nd f c g	half: 1- half: 11 FG-FGA 4-10 1-4 1-3 5-16 1-14	11 9.1 -15 73.3 3-Ptr FG-FGA 1-3 0-0 1-3 3-10 0-5	% Gan % Gan 1-2 0-0 0-0 0-0 0-0 0-0	ne: 4 ne: 1 Reb Off 3 1 2 1 1	I-22 8-24 oun Def 2 5 5 2 4	18 75 ds Tot 5 6 7 3 5	2% .0% PF 1 2 4 2 1	10 2 3 13 2	1 0 3 3 3	3 2 6 2 3	0 0 0 0	R Stl 1 0 1 0 0	eboun 2 Min 32 19 30 38 25
3FC F1 UN 24 14 22 30	3% 1st Haif: 3-11 27.3% T% 1st Haif: 7-9 77.8% ILV 48 • 9-13, 6-4 MW Player CESARZ, Alana ROHDE, Aley HAVNES, Rmanii BELL, Mia MILLER, Danielle CALLAWAY, Amie	2nd 2nd f c g g	half: 1- half: 11 FG-FGA 4-10 1-4 1-3 5-16 1-14 2-3	3-Ptr FG-FGA 1-3 0-0 1-3 3-10 0-5 0-0	% Gan % Gan 1-2 0-0 0-0 0-0 0-0 0-0 0-0	ne: 4 ne: 1 Reb 0ff 3 1 2 1 1 3	1-22 8-24 ioun Def 2 5 5 2 4 1	18 75 ds Tot 5 6 7 3 5 4	2% .0% PF 1 2 4 2 1 0	10 2 3 13 2 4	1 0 3 3 3 0	3 2 6 2 3 0	0 0 0 1 1	R StI 1 0 1 0 1	Min 32 19 30 38 25 15
5FC FT JN 44 14 12 10 12	3% 1st Half: 3-11 27.3%, 7% 1st Half: 7-9 77.8%, ILU 48 • 9-13, 6-4 MW Player CESARZ, Alana ROHDE, Aley HAYNES, Rmanili BELL, Mia MILLER, Danielle CALLAWAY, Amie VERIN, Rejane	2nd 2nd f c g g	Total FG-FGA 4-10 1-4 1-3 5-16 1-14 2-3 5-9	11 9.1 -15 73.3 -15 73.3 -15 73.3 -1-3 0-0 1-3 3-10 0-5 0-0 0-0 0-0	% Gan % Gan % Gan 1-2 0-0 0-0 0-0 0-0 0-0 0-0 0-0 4-6	ne: 4 ne: 1 Reb Off 3 1 2 1 1 3 2 2	1-22 8-24 1000000	18 75 ds Tot 5 6 7 3 5 4 6	2% .0% PF 1 2 4 2 1 0 4	10 2 3 13 2 4 14	1 0 3 3 3 0 0	3 2 6 2 3 0 0	0 0 0 1 1	Sti 1 0 1 0 1 0	Min 32 19 30 38 25 15 19
3FC FT JN 14 14 12 10 12 10 10	3% 1st Half: 3-11 27.3% T% 1st Half: 7-9 77.8% XLV 48 • 9-13, 6-4 MW Player CESARZ, Alana ROHDE, Aley HAYNES, Rmanii BELL, Mia MILLER, Danielle CALLAWAY, Amie VERIN, Rejane MAJOR, Diamond	2nd 2nd f c g g	Total FG-FGA 4-10 1-4 1-3 5-16 1-14 2-3 5-9 0-0	11 9.1 -15 73.3 -15 73.3 -15 73.3 -15 73.3 -10 -0-0 -1-3 -3-10 -5 -0-0 -0-0 0-0 0-0	% Gan % Gan % Gan 1-2 0-0 0-0 0-0 0-0 0-0 0-0 4-6 0-0	ne: 1 Reb Off 3 1 2 1 1 3 2 0	1-22 8-24 houn Def 2 5 5 2 4 1 4 3	18 75 ds 7 5 6 7 3 5 4 6 3 5 4 6 3	2% .0% PF 1 2 4 2 1 0 4 2 1 0 4 2	10 2 3 13 2 4 14 0	1 0 3 3 3 0 0 0 0	3 2 6 2 3 0 0 0 0	0 0 0 1 1 1 1 0	Stl 1 0 1 0 1 0 0	Min 32 19 30 38 25 15 19 4
5 C FT JN FT	3% 1st Half: 3-11 27.3% KLU 48 • 9-13, 6-4 MW Player CESARZ, Alana ROHDE, Aley HAYNES, Rmanii BELL, Ma BELL, Ma MILLER, Danielle CALLAWAY, Amie VERIN, Rejane MAJOR, Diamond ANDERSON, Amanda	2nd 2nd f c g g	half: 1- half: 11 FG-FGA 4-10 1-4 1-3 5-16 1-14 2-3 5-9 0-0 0-1	11 9.1 -15 73.3 -15 75 73.3 -15 75 75 75 75 75 75 75 75 75 75 75 75 75	% Gan % Gan % Gan 1-2 0-0 0-0 0-0 0-0 0-0 0-0 4-6 0-0 0-0	ne: 1 Reb Off 3 1 2 1 1 3 2 0 0	1-22 8-24 ooun Def 2 5 5 2 4 1 4 3 1	18 75 ds Tot 5 6 7 3 5 4 6 3 1	2% .0% PF 1 2 4 2 1 0 4 2 0 4 2 0	10 2 3 13 2 4 14 0 0	1 0 3 3 3 0 0 0 0 0	3 2 6 2 3 0 0 0 0 0	0 0 0 1 1 1 0 0	Sti 0 1 0 0 1 0 0 0	Min 32 19 30 38 25 15 19 4 7
5FC FT JN 44 42 10 12 10	3% 1st Half: 3-11 22.3% 7% 1st Half: 7-9 77.8% ILUV 48 6 9-13, 6-4 MW Player CESARZ, Alana ROHDE, Aley HAVNES, Rmanii BELL, Mia MILLER, Danielle CALLAWAY, Amie VERIN, Rejane MAJOR, Diamond ANDERSON, Amanda COOK, Jehiah	2nd 2nd f c g g	half: 1- half: 11 FG-FGA 4-10 1-4 1-3 5-16 1-14 2-3 5-9 0-0 0-1 0-0	3-Ptr FG-FGA 1-3 0-0 1-3 3-10 0-5 0-0 0-0 0-0 0-0 0-0 0-0 0-0	% Gan % Gan % Gan 1-2 0-0 0-0 0-0 0-0 0-0 0-0 0-0 0-0 0-0 0	ne: 1 Reb Off 3 1 2 1 1 3 2 0 0 0 0	1-22 8-24 10000 2 5 5 2 4 1 4 3 1 0	18 75 ds Tot 5 6 7 3 5 4 6 3 1 0	2% .0% PF 1 2 4 2 1 0 4 2 0 0 0 0	10 2 3 13 2 4 14 0 0 0	1 0 3 3 3 0 0 0 0 0 0 0 0	3 2 6 2 3 0 0 0 0 0 0 0 0	0 0 1 1 1 0 0 0	Sti 1 0 1 0 0 1 0 0 0 0 0 0	² Min 32 19 30 38 25 15 19 4 7 3
IFC FT JN 4 4 2 0 2 0 5 1	3% 1st Half: 3-11 27.3% KLU 48 • 9-13, 6-4 MW Player CESARZ, Alana ROHDE, Aley HAYNES, Rmanii BELL, Ma BELL, Ma MILLER, Danielle CALLAWAY, Amie VERIN, Rejane MAJOR, Diamond ANDERSON, Amanda	2nd 2nd f c g g	half: 1- half: 11 FG-FGA 4-10 1-4 1-3 5-16 1-14 2-3 5-9 0-0 0-1	11 9.1 -15 73.3 -15 75 73.3 -15 75 75 75 75 75 75 75 75 75 75 75 75 75	% Gan % Gan % Gan 1-2 0-0 0-0 0-0 0-0 0-0 0-0 4-6 0-0 0-0	ne: 1 Reb Off 3 1 2 1 1 3 2 0 0	1-22 8-24 ooun Def 2 5 5 2 4 1 4 3 1	18 75 ds Tot 5 6 7 3 5 4 6 3 1	2% .0% PF 1 2 4 2 1 0 4 2 0 4 2 0	10 2 3 13 2 4 14 0 0	1 0 3 3 3 0 0 0 0 0	3 2 6 2 3 0 0 0 0 0	0 0 0 1 1 1 0 0	Sti 0 1 0 0 1 0 0 0	Mir 32 19 30 38 25 15 19 4 7

Team 1 1 2 19-60 5-21 5-8 14 28 42 17 48 11 19 3 3 200 Totals
 FG % 1st Half:
 9-28
 32.1%
 2nd half:
 10-32
 31.3%
 Game:
 19-60
 31.7%

 3FG % 1st Half:
 3-11
 27.3%
 2nd half:
 2-10
 20.0%
 Game:
 5-21
 23.8%

 FT % 1st Half:
 0-0
 0.0%
 2nd half:
 5-8
 62.5%
 Game:
 5-8
 62.5%

Officials: Gator Parrish, Lisa Jones, Brenda Pantoja Technical fouls: Colorado State-None. UNLV-None. Attendance: 1002

re by periods	1st	2nd	Total		In	Off	2nd	Fast
olorado State	36	30	66	Points	Paint	T/0	Chance	Break
UNLV	21	27	48	CS UNLV	30 22	10	9	8

2/12 - at Utah State | W, 100-75

Colorado State 100 • 19-4, 11-1 (MW)

			Total	3-Ptr		Rel	ooun	ds							
##	Player		FG-FGA	FG-FGA	FT-FTA	Off	Def	Tot	PF	TP	Α	TO	Blk	Stl	Min
12	MARTIN, Sam	f	5-13	2-4	6-7	2	8	10	2	18	1	1	0	2	32
22	GUSTAVSSON, Elin	f	3-7	0-2	1-1	2	6	8	1	7	2	1	0	- 1	22
00	NEWTON, AJ	g	4-8	3-6	2-2	0	0	0	2	13	5	0	0	- 1	22
11	RYDER, Gritt	g	7-12	5-8	0-0	0	3	3	0	19	6	1	0	- 1	32
13	NYSTROM, Ellen	ĝ	5-5	0-0	5-8	2	4	6	2	15	7	2	1	2	31
03	THOMPSON, Hayley		1-1	1-1	0-0	0	0	0	0	3	0	0	0	0	8
04	HESSELDAL, Emilie		3-7	0-0	0-0	3	2	5	2	6	1	1	0	0	10
05	MESTDAGH, Hanne		0-2	0-2	0-0	0	1	1	0	0	0	1	0	0	4
10	JOHNSON, Emily		0-2	0-0	0-0	1	1	2	0	0	0	0	0	0	2
14	FRYKBO, Gabby		1-2	0-0	0-0	0	0	0	0	2	0	0	0	0	4
24	NICHOLS, Alicia		1-2	0-0	0-0	3	1	4	2	2	2	0	0	- 1	15
33	DUFFY, Caitlin		5-8	3-5	2-2	0	3	3	2	15	0	0	0	- 1	18
_	Team					0	0	0							
	Totals		35-69	14-28	16-20	13	29	42	13	100	24	7	1	9	200
3FC	6 % 1st Half: 21-36 58.3% 6 % 1st Half: 8-14 57.1% 7 % 1st Half: 7-7 100.0	2nd	i half: 6-	-33 42.4 -14 42.9 -13 69.2	9% Gan	ne: 3 ne: 1 ne: 1	4-28	50	0.7% 0.0% 0.0%						Deadball ebounds 1

Utah State 75 • 10-13, 4-8 (MW)

Total 3-Ptr

++	Player		FG-FGA	FG-FGA	FT-FTA	Off	Def	Tot	PF	TP	Α	TO	Blk	Stl	Min
05	BAIRSTOW, Stephanie	f	4-11	1-1	0-0	3	4	7	0	9	3	1	0	0	30
44	VAAULU, Franny	f	0-2	0-0	0-0	3	0	3	2	0	1	2	0	2	14
02	NELSON,Elise	g	0-2	0-0	2-2	1	1	2	4	2	1	2	0	0	16
03	SCHLOTT, Jennifer	g	9-22	2-9	1-3	1	- 4	5	3	21	6	5	0	0	35
21	WILLIAMS, Makenlee	ġ	6-14	4-10	2-3	0	3	3	1	18	2	0	0	2	30
11	CLONINGER, Shelby		2-4	1-2	2-2	0	1	1	3	7	1	0	1	0	13
20	MILES, Mariah		1-1	1-1	0-0	0	0	0	0	3	0	0	0	0	2
22	DJUKIC, Tijana		2-2	0-0	1-2	3	3	6	0	5	0	0	1	0	11
23	LANDRETH, LIZ		1-4	0-0	0-0	2	1	3	0	2	3	0	1	0	11
24	PORTER, Jasmine		1-3	0-1	0-0	0	1	1	0	2	1	0	0	0	4
25	JOHNSON, Lynette		0-1	0-0	2-2	0	1	1	0	2	0	0	0	0	4
32	TURNER, Cristal		0-1	0-1	0-0	0	- 4	4	2	0	0	0	0	0	14
50	STRIKAS, Ingrida		2-3	0-0	0-0	2	1	3	2	4	0	2	0	0	16
	Team					1	0	1							
	Totals		28-70	9-25	10-14	16	24	40	17	75	18	12	3	4	200
3FC FT	i % 1st Half: 12-35 34.3% i % 1st Half: 5-13 38.5% i % 1st Half: 5-6 83.3% iials: Jack Jones (R) Wanda Si	2nd 2nd	i half: 4- i half: 5	-35 45.7 12 33.3 -8 62.5	1% Gan i% Gan	ne:	9-25	36	.0% .0% .4%						Deadball ebounds 1
	nical fouls: Colorado State-N				()										

Rebounds

Technical fouls: Colorado State-None. Utah State-None Attendance: 583

by periods	1st	2nd	Total
olorado State	57	43	100
Jtah State	34	41	75

2/8 - Air Force | W, 88-28

Air Force 28 • 1-20, 0-11 MW

			Total	3-Ptr		Reb	oun	ds							
##	Player		FG-FGA	FG-FGA	FT-FTA	Off	Def	Tot	PF	TP	Α	TO	Blk	Stl	Min
14	LEWIS, Lindsey	f	0-6	0-0	6-6	1	0	1	2	6	0	3	1	1	27
22	PHILPOT, Madeleine	f	0-4	0-1	0-0	1	1	2	2	0	0	0	0	1	16
03	BLAGOWSKY, Jimi	g	0-6	0-3	1-2	0	1	1	2	1	0	3	0	0	32
11	MEDINA, Cherae	g	0-2	0-1	0-0	0	1	1	0	0	1	0	0	0	13
20	THOMPSON, Camille	g	4-11	0-2	6-6	2	4	6	3	14	0	2	0	1	35
01	LUJAN, Kelly		1-8	0-3	0-0	0	3	3	2	2	1	5	0	2	16
13	FOTSCH, Sarah		1-3	0-0	0-0	0	2	2	1	2	1	2	0	0	23
21	CAVANAUGH, Mary		1-5	1-4	0-0	0	4	4	1	3	0	4	0	0	20
45	JACKSON, Myah		0-0	0-0	0-0	0	0	0	3	0	0	0	0	0	18
	Team					1	1	2				2			
	Totals		7-45	1-14	13-14	5	17	22	16	28	3	21	1	5	200
3FC	3 % 1st Half: 5-24 20.8% 3 % 1st Half: 1-7 14.3% T % 1st Half: 2-2 100.0	2nd	half: 0	21 9.5 -7 0.0 -12 91.7	1% Gan		7-45 1-14 3-14	7	.6% .1% .9%						Deadball tebounds 1

Colorado State 88 • 18-4, 10-1 MW

			Total	3-Ptr		Reb	our	ıds							
##	Player		FG-FGA	FG-FGA	FT-FTA	Off	Def	Tot	PF	TP	Α	TO	Blk	Stl	Min
12	MARTIN, Sam	f	8-9	1-1	2-2	2	4	6	1	19	0	1	2	1	19
22	GUSTAVSSON, Elin	f	5-9	1-3	0-0	0	3	3	1	11	0	0	0	1	17
00	NEWTON, AJ	g	2-5	1-4	3-3	0	0	0	2	8	3	1	0	2	18
11	RYDER, Gritt	g	3-3	0-0	2-2	0	1	1	2	8	3	0	0	0	17
13	NYSTROM, Ellen	g	3-3	0-0	0-0	1	7	8	2	6	5	2	1	3	21
03	THOMPSON, Hayley		0-2	0-0	0-0	1	4	5	2	0	2	2	2	2	18
04	HESSELDAL, Emilie		3-5	0-0	4-6	2	8	10	1	10	3	4	0	1	21
05	MESTDAGH, Hanne		4-9	3-6	0-0	1	1	2	2	11	3	0	1	2	21
10	JOHNSON, Emily		0-1	0-0	1-2	2	0	2	1	1	0	0	0	0	12
14	FRYKBO, Gabby		2-6	1-5	2-2	0	4	4	0	7	3	1	0	0	22
24	NICHOLS, Alicia		3-6	1-3	0-0	0	1	1	3	7	2	1	1	2	14
	Team					0	0	0							
	Totals		33-58	8-22	14-17	9	33	42	17	88	24	12	7	14	200
3FG															
Offic	ials: Michol Murray, Brian Wood	ls.	Connie P	ardue											

Technical fouls: Air Force-None. Colorado State-None. Attendance: 2209

Deadball Rebounds 2

Score by periods	1st	2nd	Total]
Air Force	13	15	28	Point
Colorado State	53	35	88	AF

Last FG - AF 2nd-03:29, CS 2nd-01:22. Largest lead - AF by 2 1st-19:47, CS by 60 2nd-01:22.

Score tied - 1 time. Lead changed - 1 time

In Off 2nd Fast Paint T/O Chance Break Bench 6 4 4 2 7 46 31 3 6 36

2/15 - Fresno State | W, 53-47

Fresno State 47 • 14-10, 8-5 MW

			Total	3-Ptr		Re	bour	ıds							
##	Player		FG-FGA	FG-FGA	FT-FTA	Off	Def	Tot	PF	TP	Α	TO	Blk	Stl	Min
15	VANDENBERG, Jacinta	С	2-6	0-0	0-0	2	5	7	3	4	2	0	1	1	33
05	FARLEY, Bree	g	5-14	3-9	0-0	2	7	9	3	13	2	4	0	3	30
11	FURR, Alex	g	1-3	1-3	0-0	0	2	2	1	3	1	2	0	2	28
22	DRAPER, Robin	g	1-6	0-5	0-0	1	2	3	1	2	1	2	0	0	25
33	THOMPSON, Taylor	g	4-9	4-8	0-0	0	3	3	3	12	5	1	0	1	38
01	FOX, Raven		1-5	0-2	0-0	1	2	3	4	2	1	3	0	0	18
25	FAULK, Moriah		4-9	2-7	0-0	0	5	5	4	10	3	4	2	0	25
42	SMITH, Toni		0-0	0-0	1-2	1	1	2	0	1	0	0	0	0	3
_	Team					0	1	1				1			
	Totals		18-52	10-34	1-2	7	28	35	19	47	15	17	3	7	200
3FC	6 % 1st Half: 6-15 40.0%	2nd	half: 4-	29 27.6 19 21.1 -0 0.0	% Gan		18-52 10-34 1-2	29	1.6% 1.4% 1.0%						Deadball lebounds 0

Colorado State 53 • 20-4, 12-1 MW

		Total	3-Ptr		Reb	oun	ds							
##	Player	FG-FGA	FG-FGA	FT-FTA	Off	Def	Tot	PF	TP	Α	TO	Blk	Stl	Min
12	MARTIN, Sam f	1-10	0-6	2-2	0	7	7	1	4	1	3	0	2	37
22	GUSTAVSSON, Elin f	0-6	0-3	0-0	2	2	4	1	0	0	0	0	0	16
00	NEWTON, AJ g	3-9	1-7	7-8	0	2	2	0	14	1	1	0	2	31
11	RYDER, Gritt g	5-10	2-5	1-2	1	4	5	1	13	4	4	1	2	38
13	NYSTROM, Ellen g	4-8	0-0	5-8	1	8	9	2	13	5	2	0	1	35
04	HESSELDAL, Emilie	0-0	0-0	0-0	0	0	0	0	0	0	0	0	0	3
24	NICHOLS, Alicia	2-4	0-1	0-0	1	3	4	2	4	0	0	0	1	22
33	DUFFY, Caitlin	2-2	1-1	0-0	0	0	0	1	5	0	2	0	0	18
_	Team				2	2	4							
	Totals	17-49	4-23	15-20	7	28	35	8	53	11	12	1	8	200
3FC F1 Offic Tech	6 % 1st Half: 2-15 13.3% 2n	i half: 13 , Michol M	-8 25.0 -18 72.2 urray	1% Gan 1% Gan	ne: 1 ne: 4 ne: 1	1-23	17	.7% .4% .0%						Deadball ebounds 2
	re by periods 1st		otal			Point		In Paint	0 T/		2nd Thanc	Fa		Bench
	sno State 27		17			FS	2	12 Paint	5		nanc 7		зак)	13
Col	prado State 16	37 5	53			CS		24	1	В	5		5	9

Score by periods	1st	2nd	Total		In	Off	2nd	Fas
Fresno State	27	20	47	Points FS	Paint	T/0	Chance	Brea
Colorado State	16	37	53	CS	24	18	5	6
ast FG - FS 2nd-00: 42, CS 2nd-0. argest lead - FS by 14 1st-00:59,		8 2nd	00:46.				l - 2 time iged - 3 ti	

2/19 - at Boise State | W, 71-51

Colorado State 71 • 21-4, 13-1 MW

			Total	3-Ptr		Rel	bour	ıds							
##	Player		FG-FGA	FG-FGA	FT-FTA	Off	Def	Tot	PF	TP	Α	TO	Blk	Stl	Min
12	MARTIN, Sam	f	1-3	0-0	0-0	2	0	2	5	2	1	1	1	1	15
22	GUSTAVSSON, Elin	f	4-13	0-1	2-2	5	3	8	1	10	0	0	0	3	22
00	NEWTON, AJ	9	4-9	3-6	4-5	0	0	0	3	15	3	3	0	0	28
11	RYDER, Gritt	9	5-13	1-4	1-2	2	3	5	0	12	2	5	0	4	34
13	NYSTROM, Ellen	9	4-11	1-2	0-0	1	6	7	0	9	2	3	0	3	34
03	THOMPSON, Hayley		0-0	0-0	0-0	0	0	0	0	0	0	0	0	0	1
04	HESSELDAL, Emilie		1-2	0-0	2-2	1	2	3	3	4	2	0	0	3	17
05	MESTDAGH, Hanne		0-1	0-1	0-0	0	- 1	1	0	0	0	0	0	0	1
10	JOHNSON, Emily		0-0	0-0	0-0	0	0	0	0	0	0	0	0	0	1
14	FRYKBO, Gabby		0-0	0-0	0-0	0	0	0	0	0	0	0	0	0	1
24	NICHOLS, Alicia		3-5	2-3	0-0	1	1	2	1	8	1	0	0	2	20
33	DUFFY, Caitlin		4-8	1-3	2-2	0	4	4	2	11	1	1	1	0	26
_	Team					2	3	5							
	Totals		26-65	8-20	11-13	14	23	37	15	71	12	13	2	16	200
			half: 15 half: 6-	-32 46.9			26-65		0.0%						Deadball

3FG % 1st Half: 2-9 22.2% 2nd half: 6-11 54.5% Game: 8-20 40.0% FT % 1st Half: 2-2 100.0 2nd half: 9-11 81.8% Game: 11-13 84.6% Boise State 51 • 14-10, 9-4 MW

BO	ise State 51 • 14-10, 9	-4													
			Total	3-Ptr			oun								
++	Player		FG-FGA	FG-FGA	FT-FTA	Off	Def	Tot	PF	TP	Α	TO	Blk	Stl	Min
01	WEAVER, Deanna	f	1-7	0-2	0-0	2	5	7	1	2	1	3	0	2	29
15	DER, Lexie	f	7-12	1-1	5-6	3	6	9	1	20	2	3	1	0	32
32	ASKEW, Miquelle	С	2-3	0-0	4-7	1	5	6	1	8	0	4	0	0	33
10	RODRIGUEZ, Yaiza	g	0-6	0-4	2-2	0	1	1	3	2	2	5	0	0	23
21	ENGEL, Keiahnna	g	4-5	0-1	0-0	0	1	1	5	8	1	5	0	0	23
03	CHILDRESS, Tonishia		1-3	0-1	0-2	1	2	3	1	2	1	3	0	0	12
11	LAIRD, Hailey		0-0	0-0	0-0	1	0	1	1	0	0	0	0	0	2
12	McDAVIS, Kenna		0-5	0-3	0-0	0	1	1	1	0	0	0	0	0	12
40	PAHUKOA, Brittney		1-1	0-0	0-0	1	0	1	0	2	0	0	0	0	5
42	REINHART, Kayla		1-3	1-1	0-0	0	2	2	0	3	0	0	0	0	17
44	PAHUKOA, Brooke		2-3	0-1	0-0	0	2	2	0	4	0	2	0	0	12
	Team					1	1	2							
	Totals		19-48	2-14	11-17	10	26	36	14	51	7	25	1	2	200
3FG F1 Offic	% 1st Half: 0-9 0.0% % 1st Half: 1-4 25.0% ials: R-Gator Parrish, U1-Kent	2nd 2nd	i half: 10	-5 40.0 -13 76.9 -Kim Mair	1% Gan 1% Gan	ne: 1 ne: 1 ne: 1	2-14	14							Deadball rebounds 2,1
	inical fouls: Colorado State-No ndance: 996	ne.	Boise Sta	ite-None.											
	ndance: 996	<u> </u>	lanada Ch	to and Ma	2 Deles	C	in In								

Mountain West game versus No. 1 Colorado State and No.2 Boise State in league standings

re by periods	1st	2nd	Total		In	orr	2nd	Fast	
orado State	26	45	71	Points	Paint	T/0	Chance	Break	1
ise State	17	34	51	CS BSU	28 26	25	15	4	

2/26 - UNLV | W, 84-64

UNLV 64 • 10-17, 7-8 MW

			Total	3-Ptr		Re	boun	ıds							
÷	Player		FG-FGA	FG-FGA	FT-FTA	Off	Def	Tot	PF	TP	A	TO	Blk	Stl	Min
0	CALLAWAY, Amie	f	4-7	0-1	1-1	1	4	5	0	9	2	0	0	0	15
4	CESARZ, Alana	f	6-16	3-6	3-4	2	5	7	0	18	1	2	0	1	37
1	ANDERSON, Amanda	g	1-3	1-2	0-0	0	4	4	0	3	0	1	0	0	27
0	BELL, Mia	g	5-11	2-4	0-0	0	1	1	4	12	8	0	0	2	37
3	CHARLES, Briana	g	1-5	1-3	0-0	1	1	2	4	3	4	7	0	0	25
0	VERIN, Rejane		2-11	0-0	3-3	2	5	7	1	7	0	2	0	0	23
2	MURNAN, Denali		0-0	0-0	1-2	0	0	0	1	1	0	0	0	0	3
5	MAJOR, Diamond		2-3	1-1	0-0	0	0	0	2	5	0	1	0	0	6
2	HAYNES, Rmanii		0-0	0-0	2-2	0	0	0	2	2	0	0	0	0	10
3	COOK, Jehiah		0-0	0-0	0-0	0	0	0	0	0	0	1	0	0	3
5	BARTEE, Jazmyne		2-3	0-0	0-0	1	3	4	1	4	0	2	1	1	14
	Team					2	3	5				1			
	Totals		23-59	8-17	10-12	9	26	35	15	64	15	17	1	4	200
FG	% 1st Half: 13-26 50.0% % 1st Half: 6-9 66.7% % 1st Half: 5-6 83.3%	2nc	i half: 2	-33 30.3 -8 25.0	9% Gar	ne:	23-59 8-17 10-12	47	.0% .1% .3%						eadba eboun 1

Colorado State 84 • 22-5, 14-2 MW

Last FG - UNLV 2nd-00:10, CS 2nd-02:26. Largest lead - UNLV by 9 1st-02:43, CS by 23 2nd-00:53.

Co	lorado State 84 • 22	·5, 1	4-2 MV	V											
			Total	3-Ptr		Ret	oun	ds							
++	Player		FG-FGA	FG-FGA	FT-FTA	Off	Def	Tot	PF	TP	Α	TO	Blk	Stl	Min
12	MARTIN, Sam	f	7-12	3-5	0-0	1	6	7	2	17	2	1	3	1	34
22	GUSTAVSSON, Elin	f	2-6	0-0	4-6	2	5	7	1	8	0	0	1	1	24
00	NEWTON, AJ	g	5-10	5-8	6-6	0	2	2	1	21	5	2	0	3	29
11	RYDER, Gritt	g	3-9	2-4	2-2	1	3		0	10	6	3	0	2	29
13	NYSTROM, Ellen	g	7-10	0-0	2-2	0	3	3	4	16	8	3	0	2	33
03	THOMPSON, Hayley		0-0	0-0	0-0	0	0	0	1	0	0	0	0	0	2
04	HESSELDAL, Emilie		0-1	0-0	0-0	0	0	0	2	0	0	0	0	1	6
05	MESTDAGH, Hanne		0-0	0-0	0-0	0	0	0	0	0	0	0	0	0	1
10	JOHNSON, Emily		0-0	0-0	0-0	0	0	0	0	0	0	0	0	0	1
14	FRYKBO, Gabby		0-0	0-0	0-0	0	0	0	0	0	0	0	0	0	1
24	NICHOLS, Alicia		3-3	0-0	0-0	1	3	4	2	6	4	0	2	0	16
33	DUFFY, Caitlin		2-7	2-6	0-0	0	3	3	0	6	0	2	1	0	24
	Team					0	3	3							
	Totals		29-58	12-23	14-16	5	28	33	13	84	25	11	7	10	200
3FG	6 % 1st Half: 12-29 41.4% 6 % 1st Half: 6-14 42.9% 7 % 1st Half: 2-2 100.0	2nd	d half: 17 d half: 6 d half: 12	-9 66.1	% Gar	ne: 2 ne: 1 ne: 1	2-23	52	.2%						Deadball Tebounds 0
Tech	tials: Lisa Jones, Darla Foutz Inical fouls: UNLV-None. Col Indance: 1626			ine.											
Sco	re by periods	1st		otal					In	0		2nd		ist	
UNL	V	37		54			Poin UNL		Paint 24	T/ g		Chano 8	e Br		Bench 19
Cold	orado State	32	52 8	34			CS	v	30	2		4			12

Score tied - 3 times. Lead changed - 6 times.

2/22 - at Wyoming | L, 75-49

Colorado State 49 e 21-5 13-2 M

		3-2 MW												
		Total	3-Ptr		Reb	oun	ds							
44	Player	FG-FGA	FG-FGA	FT-FTA	Off	Def	Tot	PF	TP	А	то	Blk	Stl	Min
12	MARTIN, Sam f	3-7	0-2	0-0	2	3	5	2	6	2	2	0	0	21
22	GUSTAVSSON, Elin f	7-12	2-3	0-0	1	5	6	1	16	0	0	1	0	30
00	NEWTON, AJ g	2-11	1-4	0-0	0	0	0	2	5	1	3	0	2	28
11	RYDER, Gritt g	2-9	0-3	0-0	1	4	5	3	4	2	2	0	0	31
13	NYSTROM, Ellen g	5-9	0-1	2-5	2	6	8	1	12	1	1	1	1	26
03	THOMPSON, Hayley	0-3	0-2	2-2	1	0	1	1	2	1	0	0	0	7
04	HESSELDAL, Emilie	1-2	0-0	0-0	2	2	4	1	2	1	1	0	1	15
05	MESTDAGH, Hanne	1-2	0-1	0-0	0	0	0	0	2	0	0	0	0	3
10	JOHNSON, Emily	0-0	0-0	0-0	0	0	0	0	0	0	0	0	0	2
14	FRYKBO, Gabby	0-1	0-0	0-0	0	0	0	0	0	0	0	0	0	4
24	NICHOLS, Alicia	0-4	0-2	0-0	1	3	4	1	0	1	2	0	0	14
33	DUFFY, Caitlin	0-5	0-2	0-0	1	4	5	0	0	0	1	0	0	19
_	Team				1	1	2							
	Totals	21-65	3-20	4-7	12	28	40	12	49	9	12	2	4	200
3FG FT	6 % 1st Half: 2-7 28.6% 2nd 7 % 1st Half: 1-3 33.3% 2nd	half: 3	-13 7.7 -4 75.0	% Gan		1-65 3-20 4-7	15	.3% .0% .1%						Deadball tebounds 2
Wy	oming Cowgirls 75 • 18-													
	-	Total	3-Ptr			oun								
	Player		FG-FGA					PF	TP			Blk		
04	WOODWARD, Kayla f SIBREL, Jordan f	6-15	4-6	2-2	1	6	7	1	18	1	0	0	0	
40														32
		1-1	0-0	1-2	0	6	6	1	3	1	0	0	1	30
10	DENT, Marquelle g	12-19	1-3	3-4	0	1	1	2	28	3	0	0	1	30 34
12	DENT, Marquelle g LEWIS, Fallon g	12-19 2-4	1-3 0-1	3-4 2-3	0	1 8	1 12	2 1	28 6	3 5	050	0	1 2 0	30 34 34
12 31	DENT, Marquelle g LEWIS, Fallon g MILETO, Kaitlyn g	12-19 2-4 4-12	1-3 0-1 3-6	3-4 2-3 2-2	0 4 0	1 8 3	1 12 3	2 1 1	28 6 13	3 5 4	0 5 0 1	0 0 0 0	1 2 0 0	30 34 34 37
12 31 03	DENT, Marquelle g LEWIS, Fallon g MILETO, Kaitlyn g GORDON, Whitney	12-19 2-4 4-12 1-1	1-3 0-1 3-6 1-1	3-4 2-3 2-2 0-0	0 4 0	1 8 3 0	1 12 3 0	2 1 1 0	28 6 13 3	3 5 4 0	0 5 0 1	0 0 0 0 0 0 0	1 2 0 0	30 34 34 37 1
12 31 03 05	DENT, Marquelle g LEWIS, Fallon g MILETO, Kaitlyn g GORDON, Whitney DAVIS, Jasmine	12-19 2-4 4-12 1-1 0-0	1-3 0-1 3-6 1-1 0-0	3-4 2-3 2-2 0-0 0-0	0 4 0 0	1 8 3 0 2	1 12 3 0 2	2 1 1 0	28 6 13 3 0	3 5 4 0	0 5 0 1 0 0	0 0 0 0 0 0 0 0 0 0 0	1 2 0 0 0 0	30 34 34 37 1 8
12 31 03 05 23	DENT, Marquelle g LEWIS, Fallon g MILETO, Kaitlyn g GORDON, Whitney DAVIS, Jasmine LANDRY, Chelan	12-19 2-4 4-12 1-1 0-0 0-2	1-3 0-1 3-6 1-1 0-0 0-1	3-4 2-3 2-2 0-0 0-0 0-0	0 4 0 0 0 0	1 8 3 0 2 1	1 12 3 0 2 1	2 1 1 0 1 2	28 6 13 3 0 0	3 5 4 0 1	0 5 0 1 0 0 0		1 2 0 0 0 0 0 0	30 34 34 37 1 8 6
12 31 03 05 23 32	DENT, Marquelle g LEWIS, Fallon g MILETO, Kaitlyn g GORDON, Whitney DAVIS, Jasmine LANDRY, Chelan HOFFMAN, Kaylee	12-19 2-4 4-12 1-1 0-0 0-2 1-1	1-3 0-1 3-6 1-1 0-0 0-1 0-0	3-4 2-3 2-2 0+0 0+0 0+0 0+0 0+0	0 4 0 0 0 0 0	1 8 3 0 2 1 3	1 12 3 0 2 1 3	2 1 0 1 2 1	28 6 13 3 0 0 2	3 5 4 0 1 1	0 5 0 1 0 0 1 1 1		1 2 0 0 0 0 0 0 0 0 0	30 34 34 37 1 8 6 8
12 31 03 05 23 32 33	DENT, Marquelle g LEWIS, Fallon g MILETO, Kaitlyn g GORDON, Whitney DAVIS, Jasmine LANDRY, Chelan HOFFMAN, Kaylee LIGOCKI, Halley	12-19 2-4 4-12 1-1 0-0 0-2 1-1 0-0	1-3 0-1 3-6 1-1 0-0 0-1 0-0 0-0 0-0	3-4 2-3 2-2 0-0 0-0 0-0 0-0 0-0 0-0 0-0	0 4 0 0 0 0 0 0	1 8 3 0 2 1 3 0	1 12 3 0 2 1 3 0	2 1 0 1 2 1 0	28 6 13 3 0 0 2 0	3 5 4 0 1 1 1 1 0	0 5 0 1 0 0 1 1 1 0		1 2 0 0 0 0 0 0 0 0 0 0 0	30 34 34 37 1 8 6 8 1
12 31 03 05 23 32 33	DENT, Marquelle g LEWIS, Fallon g MILETO, Kaitlyn g GORDON, Whitney DAVIS, Jasmine LANDRY, Chelan HOFFMAN, Kaylee LIGOCKI, Hailey RADER, Kaylie	12-19 2-4 4-12 1-1 0-0 0-2 1-1	1-3 0-1 3-6 1-1 0-0 0-1 0-0	3-4 2-3 2-2 0+0 0+0 0+0 0+0 0+0	0 4 0 0 0 0 0 0 0	1 8 3 0 2 1 3 0 1	1 12 3 0 2 1 3 0 1	2 1 0 1 2 1	28 6 13 3 0 0 2	3 5 4 0 1 1	0 5 0 1 0 0 1 1 1		1 2 0 0 0 0 0 0 0 0 0	30 34 34 37 1 8 6 8
12 31 03 05 23 32	DENT, Marquelle g LEWIS, Fallon g MILETO, Kaitlyn g GORDON, Whitney DAVIS, Jasmine LANDRY, Chelan HOFFMAN, Kaylee LIGOCKI, Halley	12-19 2-4 4-12 1-1 0-0 0-2 1-1 0-0	1-3 0-1 3-6 1-1 0-0 0-1 0-0 0-0 0-0	3-4 2-3 2-2 0-0 0-0 0-0 0-0 0-0 0-0 0-0	0 4 0 0 0 0 0 0	1 8 3 0 2 1 3 0	1 12 3 0 2 1 3 0	2 1 0 1 2 1 0 3	28 6 13 3 0 0 2 0 2 0 2	3 5 4 0 1 1 1 1 0	0 5 0 1 0 0 1 1 1 0		1 2 0 0 0 0 0 0 0 0 0 0 0	30 34 34 37 1 8 6 8 1 9
12 31 03 05 23 32 33 45 FG 3FG 5FG 7FG 7FG 7FG 7FG 7FG 7FG 7FG 7FG 7FG 7	DENT, Marquelle g LEWIS, Failon g MILETO, Kaltiyn g GORDON, Whitney DAVIS, Jasmine LANDRY, Chelan LANDRY, Chelan LOFFMAN, Kaylee LLGOCK, Halley RADER, Kaylie Totals *0 statal: 1.2 23 75% 2m *0 statal: 1.1 27.3% 2m	12-19 2-4 4-12 1-1 0-0 0-2 1-1 0-0 1-2 28-57 half: 16 half: 16 half: 8 half: 8 half: 8 half: 8 half: 8 half: 8 half: 8 half: 16 half: 8 half:	1-3 0-1 3-6 1-1 0-0 0-1 0-0 0-0 0-0 0-0 9-18 -25 64.0 -7 85.7 -11 72.7	3-4 2-3 2-2 0-0 0-0 0-0 0-0 0-0 0-1 10-14 10-14 1% Gan % Gan	0 4 0 0 0 0 0 0 0 0 0 0 0	1 8 3 0 2 1 3 0 1 2 33 8-57 9-18	1 12 3 0 2 1 3 0 1 2 38 49 500 71	2 1 0 1 2 1 0 3 .1%	28 6 13 3 0 0 2 0 2 0 2 75	3 5 4 0 1 1 1 0 0 7 7 7	0 5 0 1 0 0 1 1 0 2 10 22nd		1 2 0 0 0 0 0 0 0 0 0 0 0 0 0 0 0 0 0 0	30 34 34 37 1 8 6 8 1 9

Last FG - CS 2nd-02:16, WY 2nd-00:08. Largest lead - CS by 4 1st-05:27, WY by 26 2nd-00:08.

3/4 - at San José State | L, 65-64

			Total	3-Ptr		Rel	bour	ıds							
#	Player		FG-FGA	FG-FGA	FT-FTA	Off	Def	Tot	PF	TP	Α	TO	Blk	Stl	Min
2	MARTIN, Sam	f	7-11	1-2	2-3	1	7	8	4	17	0	1	0	0	30
2	GUSTAVSSON, Elin	f	2-11	0-2	1-2	4	6	10	1	5	0	2	1	0	22
0	NEWTON, AJ	9	4-13	3-7	2-2	0	1	1	2	13	2	1	0	2	29
1	RYDER, Gritt	9	2-5	2-4	0-0	0	0	0	1	6	5	5	1	0	35
3		1	3-13	0-2	0-0	1	5	6	0	6	5	1	0	2	32
3	THOMPSON, Hayley		0-0	0-0	0-0	0	4	4	1	0	1	0	0	0	6
4	HESSELDAL, Emilie		1-4	0-0	2-2	2	1	3	1	4	0	1	0	1	10
4	NICHOLS, Alicia		2-8	1-2	0-0	1	2	3	1	5	2	0	0	2	17
3	DUFFY, Caitlin		2-8	2-7	2-2	0	0	0	1	8	0	0	0	2	19
	Team					4	3	7	1						
	Totals		23-73	9-26	9-11	13	29	42	13	64	15	11	2	9	200
FG	% 1st Half: 4-9 44.4% 2	nd	half: 5-	-34 38.2 17 29.4	% Gan	ne:	23-73 9-26 9-11	34	.5% .6% .8%						Deadb Nebour 1.2

San Jose State 65 • 11-17, 5-12 MW

			Total	3-Ptr		Rel	oour	ids .							
##	Player		FG-FGA	FG-FGA	FT-FTA	Off	Def	Tot	PF	TP	Α	TO	Blk	Stl	Min
44	BYRD, Riana	f	2-11	0-0	2-2	4	16	20	3	6	4	3	4	1	36
15	JAMES, Classye	g	5-11	2-3	1-1	2	1	3	4	13	3	4	1	2	31
21	HALL, Britta	g	1-6	1-5	0-1	3	4	7	1	3	1	1	1	0	28
34	CUNNIGAN, Ta'Rea	g	6-10	4-6	1-3	0	3	3	3	17	3	3	0	0	29
40	WOODBERRY, Rebecca	g	2-9	1-7	2-4	0	9	9	1	7	2	2	1	2	36
03	BAIRD, Paris		0-1	0-0	0-0	0	0	0	0	0	1	0	0	0	6
11	SMITH, Jasmine		9-13	0-0	1-2	3	2	5	2	19	3	6	1	1	25
24	TAUALA, Jayzyl		0-5	0-3	0-0	0	0	0	0	0	1	0	0	0	9
_	Team					2	2	4							
	Totals		25-66	8-24	7-13	14	37	51	14	65	18	19	8	6	200
3FC F1	% 1st Half: 3-12 25.0% % 1st Half: 0-0 0.0%	2nd 2nd	i half: 5- i half: 7-	-29 44.8 12 41.7 13 53.8	% Gan 1% Gan		25-66 8-24 7-13	33	.9% 1.3% 1.8%						Deadball Sebounds 2,1
Tech	ials: Michael Price, Alecia Mur inical fouls: Colorado State-TE ndance: 420														

In Off 2nd Fast Points Paint T/O Chance Break Bench CS 20 18 13 0 17 SJ 30 19 10 0 19 Score by periods 1st 2nd Total 25 39 64 Colorado State San Jose State 27 38 65

Last FG - CS 2nd-00:08, SJ 2nd-02:22. Largest lead - CS by 5 1st-14:34, SJ by 7 2nd-02:20.

Score tied - 1 time. Lead changed - 4 times.

7 - Wyoming | W, 58-46

Wyoming Cowgirls 46 • 19-10, 10-8 MW

**)	cowgins 40 • 1		10, 10-	0 11 44											
			Total	3-Ptr		Reb	our	ıds							
88	Player		FG-FGA	FG-FGA	FT-FTA	Off	Def	Tot	PF	TP	Α	TO	Blk	Stl	Min
34	WOODWARD, Kayla	f	0-7	0-2	0-0	2	5	7	3	0	0	2	0	0	34
10	SIBREL, Jordan	f	2-5	0-0	1-3	4	3	7	1	5	1	0	0	0	25
10	DENT, Marquelle	g	6-15	0-2	3-4	1	2	3	2	15	4	7	0	5	40-
12	LEWIS, Fallon	g	3-6	0-3	4-5	3	7	10	1	10	2	3	0	1	37
31	MILETO, Kaitlyn	g	3-9	1-3	0-0	0	2	2	3	7	1	7	0	0	34
15	DAVIS, Jasmine		0-0	0-0	0-0	0	1	1	0	0	0	0	0	0	7
23	LANDRY, Chelan		0-1	0-0	0-0	0	0	0	0	0	0	0	0	0	5
32	HOFFMAN, Kaylee		0-0	0-0	1-2	0	1	1	2	1	0	0	0	1	6
45	RADER, Kaylie		3-6	0-0	2-2	1	2	3	1	8	1	0	0	0	12
	Team					1	1	2							
	Totals		17-49	1-10	11-16	12	24	36	13	46	9	19	0	7	200
3FG	% 1st Half: 1-3 33.3% 2	nd	half: 0	-21 33.3 1-7 0.0 -12 58.3	0% Gan		7-49 1-10 1-16	10	1.7% 1.0% 1.8%						Deadball lebounds 3

Colorado State 58 • 23-6, 15-3 MW

		Total	3-Ptr		Reb	oun	ds							
##	Player	FG-FGA	FG-FGA	FT-FTA	Off	Def	Tot	PF	TP	Α	TO	Blk	Stl	Min
12	MARTIN, Sam f	5-12	2-5	0-0	1	4	5	1	12	0	2	4	0	37
22	GUSTAVSSON, Elin f	3-5	0-2	0-0	0	2	2	3	6	0	0	0	0	25
00	NEWTON, AJ g	0-3	0-3	0-0	0	2	2	4	0	1	1	0	0	16
11	RYDER, Gritt g	6-15	1-4	2-3	2	4	6	1	15	6	3	2	4	40-
13	NYSTROM, Ellen	9-12	1-1	1-1	2	4	6	4	20	4	6	1	4	34
03	THOMPSON, Hayley	0-0	0-0	0-0	0	0	0	0	0	0	0	0	0	1
04	HESSELDAL, Emilie	1-1	0-0	0-0	1	0	1	1	2	0	0	1	0	5
05	MESTDAGH, Hanne	0-0	0-0	0-0	0	1	1	0	0	0	0	0	0	0+
10	JOHNSON, Emily	0-0	0-0	0-0	0	0	0	0	0	0	0	0	0	0+
14	FRYKBO, Gabby	0-0	0-0	0-0	0	0	0	0	0	0	0	0	0	0+
24	NICHOLS, Alicia	0-3	0-1	0-0	2	2	4	1	0	0	0	0	0	14
33	DUFFY, Caitlin	1-7	1-3	0-0	1	1	2	1	3	1	0	0	1	28
	Team				1	2	3				2			
	Totals	25-58	5-19	3-4	10	22	32	16	58	12	14	8	9	200
3FC	% 1st Half: 3-12 25.0% 2r		I-27 48. I-7 28.0 I-3 66.1	% Gan		5-58 5-19 3-4	26	.1% .3% .0%						Deadball ebounds 0
	cials: Gator Parrish, Peter Contre			Mone										

Technical fouls: Wyoming Cowgirls-None. Colorado State-None. Attendance: 3119

In Off 2nd Fast Points Paint T/O Chance Break Bench WY 24 8 9 4 9 CS 34 20 5 8 5 Score by periods 1st 2nd Total Wyoming Cowgirls 25 21 46 Colorado State 28 30 58 Last FG - WY 2nd-05:16, CS 2nd-02:05. Largest lead - WY by 4 1st-17:45, CS by 12 2nd-00:25. Score tied - 2 times. Lead changed - 5 times

3/14 - vs. Wyoming | W, 95<u>-92 (</u>30T)

Wyoming Cowgirls 92 • 20-11

1	onning congina 52 v 2		Total	3-Ptr		Rel	bour	ıds							
#	Player		FG-FGA	FG-FGA	FT-FTA	Off	Def	Tot	PF	TP	A	TO	Blk	Stl	Mir
4	WOODWARD, Kayla	f	6-19	2-11	7-8	4	6	10	5	21	0	3	1	1	50
0	SIBREL, Jordan	f	2-5	0-0	0-0	3	2	5	0	4	0	0	0	0	19
0	DENT, Marquelle	g	3-15	1-1	2-5	0	1	1	5	9	2	1	0	3	30
2	LEWIS, Fallon	g	0-3	0-1	8-12	5	11	16	5	8	0	3	0	1	39
1	MILETO, Kaitlyn	g	5-15	2-9	2-2	0	3	3	2	14	1	1	0	0	47
3	GORDON, Whitney		0-0	0-0	0-0	0	0	0	0	0	0	0	0	0	2
6	DAVIS, Jasmine		0-0	0-0	0-0	0	1	1	0	0	0	0	0	0	5
3	LANDRY, Chelan		6-13	1-2	8-14	1	0	1	3	21	4	4	0	2	31
2	HOFFMAN, Kaylee		1-2	0-0	1-1	0	4	4	5	3	3	1	0	2	22
5	RADER, Kaylie		6-10	0-0	0-3	3	2	5	4	12	1	0	2	0	30
	Team					4	3	7							
	Totals		29-82	6-24	28-45	20	33	53	29	92	11	13	3	9	275
FG	% 1st Half: 5-27 18.5%	2nc	i half: 13	-34 38.2	2% OT:	11-3	21 5	2.49	6 0	Same:	29-	82 :	35.49	6 0	Deadbi

 FG % Is Hall:
 5-27
 65.7%
 011 Hall:
 5-27
 05.7%
 011 Hall:
 5-27
 05.7%
 011 Hall:
 5-27
 05.7%
 011 Hall:
 5-27
 02.7%
 011 Hall:
 5-27
 011 Hall:
 1-21 S2.4%
 031 Hall:
 25-37
 Debudded
 011 Hall:
 27-37
 011 Hall:
 27-37
 011 Hall:
 27-37
 011 Hall:
 011 Ha

Deheunde

Tetel 2 Die

Colorado State 95 • 25-6

			lotal	3-Ptr		Ret	DOUL	ids .							
\$#	Player		FG-FGA	FG-FGA	FT-FTA	Off	Def	Tot	PF	TP	Α	TO	Blk	Stl	Min
12	MARTIN, Sam	f	1-8	0-3	11-12	3	8	11	2	13	0	2	2	0	48
00	NEWTON, AJ	g	5-12	2-6	2-2	1	2	3	5	14	1	2	0	1	35
11	RYDER, Gritt	g	8-19	1-5	6-8	3	4	7	4	23	2	5	0	3	46
13	NYSTROM, Ellen	g	6-15	0-1	4-5	1	9	10	5	16	1	1	1	2	39
22	GUSTAVSSON, Elin	g	6-12	1-3	5-9	3	5	8	5	18	1	0	0	0	40-
33	THOMPSON, Hayley		0-1	0-1	0-2	0	3	3	1	0	0	0	1	0	11
34	HESSELDAL, Emilie		1-2	0-1	0-0	0	0	0	2	2	0	1	1	1	7
35	MESTDAGH, Hanne		0-0	0-0	2-2	0	1	1	0	2	0	0	0	0	2
24	NICHOLS, Alicia		2-5	1-1	2-2	3	5	8	3	7	0	0	0	2	31
33	DUFFY, Caitlin		0-1	0-0	0-1	1	0	1	5	0	3	3	0	0	16
	Team					1	3	4							
	Totals		29-75	5-21	32-43	16	40	56	32	95	8	14	5	9	275
3FC	6 % 1st Half: 12-27 44.4% 6 % 1st Half: 2-9 22.2% 7 % 1st Half: 6-8 75.0%	2nc	i half: 3	31 29.0 -9 33.3 10 80.0	% OT:	8-1 0-3 18-2	i i	7.19 0.09 2.09	6	Game: Game: Game:	29- 5-2 32-	21	38.79 23.89 74.49	6 F	Deadball lebounds 5,1

Mficials: Melissa Barlow, Chuck Gonzales, Anita Ortega echnical fouls: Wyoming Cowgirls-None. Colorado State-NYSTROM, Ellen. Ittendance: 2701

Ittendance: 2701 :014 Reese's Mountain West Women's Championships Semifinal Round Vinner advances to Saturday's title game at 7 pm

Score by periods	1st	2nd	OT	OT2	OT3	Total
Nyoming Cowgirls	20	41	12	11	8	92
Colorado State	32	29	12	11	11	95

3/11 - vs. Utah State | W, 72-67

#8 Utah State 67 • 15-16

			Total	3-Ptr		Rel	oour	nds							
##	Player		FG-FGA	FG-FGA	FT-FTA	Off	Def	Tot	PF	TP	Α	TO	Blk	Stl	Min
05	BAIRSTOW, Stephanie	f	9-13	1-4	0-0	0	5	5	3	19	1	1	0	0	36
22	DJUKIC, Tijana	f	0-1	0-0	0-0	0	1	1	2	0	0	0	1	0	8
02	NELSON, Elise	g	3-6	0-0	3-6	5	3	8	4	9	4	5	0	1	37
03	SCHLOTT, Jennifer	g	7-17	4-8	2-3	2	4	6	4	20	11	2	0	0	39
21	WILLIAMS, Makenlee	g	5-16	4-13	0-0	1	7	8	2	14	2	2	0	1	38
24	PORTER, Jasmine		1-3	1-3	0-0	1	2	3	0	3	0	1	0	0	4
32	TURNER, Cristal		0-0	0-0	0-0	0	0	0	0	0	1	0	0	0	2
44	VAAULU, Franny		1-4	0-0	0-0	1	3	4	2	2	0	2	0	1	19
50	STRIKAS, Ingrida		0-2	0-0	0-0	1	1	2	5	0	0	0	0	0	17
	Team					3	0	3				1			
	Totals		26-62	10-28	5-9	14	26	40	22	67	19	14	1	3	200
				-29 48.3		1e: 2									Deadball
				11 36.4			0-21		.7%					R	lebounds
				-11 36.4 -4 50.0			0-21		.7%					R	lebounds 3,1

#1 Colorado State 72 • 24-6

			Total	3-Ptr		Rel	oun	nds							
##	Player		FG-FGA	FG-FGA	FT-FTA	Off	Def	Tot	PF	TP	A	TO	Blk	Stl	Min
12	MARTIN, Sam	f	6-12	0-5	3-3	1	5	6	2	15	0	1	2	0	30
22	GUSTAVSSON, Elin	f	2-7	0-1	4-5	1	3	4	2	8	0	0	1	1	24
00	NEWTON, AJ	g	3-7	2-5	3-4	0	0	0	1	11	2	0	0	0	29
11	RYDER, Gritt	g	6-11	2-6	9-10	0	3	3	3	23	3	- 1	0	5	39
13	NYSTROM, Ellen	g	3-9	0-1	4-6	2	4	6	0	10	4	4	0	0	35
04	HESSELDAL, Emilie		1-2	0-0	0-0	1	2	3	1	2	0	0	0	0	10
24	NICHOLS, Alicia		1-4	1-2	0-0	2	0	2	2	3	0	0	0	0	19
33	DUFFY, Caitlin		0-3	0-2	0-0	1	2	3	1	0	3	0	0	0	14
_	Team					0	1	1							
	Totals		22-55	5-22	23-28	8	20	28	12	72	12	6	3	6	200
3FC	Totals 22/33 0-22 23-80 0-20 20 12 72 12 0 3 0 200 FG % 1st Half: 8-26 30.8% 2nd Half: 14.29 48.3% Game: 5-22 22.7% Rebounds FG % 1st Half: 3-10 30.0% 2nd Half: 12.12 16.7% Game: 5-22 22.7% Rebounds FT % 1st Half: 12-10 7.50% Znd Half: 11-29 16.7% Sa Half: 3.3														

Officials: Lisa Jones, Marianne Kemp, Gator Parrish Technical fouls: #8 Utah State-None. #1 Colorado State-None.

Attendance:

2014 Reese's Mountain West Women's Championships Quarterfinal Round Winner advances to Friday's semifinals at 12 pm

by periods	1st	2nd	Total		In	Off	2nd	Fast	
ah State	33	34	67	Points	Paint	T/0	Chance		8
olorado State	31	41	72	US CS	24 24	6 18	11	10 4	
olorado State	31	41	72	CS	-		11 - 11 time	4	

3/15 - vs. Fresno State | L, 77-68

#2 Fresno State 77 • 22-10

			Total	3-Ptr		Reb	oun	ds							
##	Player		FG-FGA	FG-FGA	FT-FTA	Off	Def	Tot	PF	TP	А	TO	Blk	Stl	Min
15	VANDENBERG, Jacinta	С	2-3	0-0	1-2	1	6	7	4	5	2	3	0	0	16
05	FARLEY, Bree	g	8-17	4-8	6-8	0	6	6	2	26	1	5	0	0	38
11	FURR, Alex	g	1-4	0-3	3-4	0	2	2	4	5	1	2	0	0	25
22	DRAPER, Robin	g	1-3	1-2	0-0	0	4	4	2	3	1	2	0	1	33
33	THOMPSON, Taylor	g	7-12	5-7	4-4	1	8	9	3	23	7	1	0	0	39
01	FOX, Raven		0-2	0-0	0-0	1	0	1	0	0	0	0	0	0	4
10	SHEEDY, Alex		3-7	0-2	6-6	3	3	6	1	12	1	2	1	0	24
25	FAULK, Moriah		1-6	0-2	1-4	0	6	6	2	3	0	2	0	0	21
	Team					0	2	2				1			
_	Totals		23-54	10-24	21-28	6	37	43	18	77	13	18	1	1	200
3FC	6 % 1st Half: 4-12 33.3%	2nd		-25 48.0 12 50.0 -24 70.8	1% Gar	ne: 2 ne: 1 ne: 2	0-24	41	.7%						Deadball ebounds 5,3

#1 Colorado State 68 • 25-7 Total 3-Ptr

71	colorado State oo • 2	.	<i>'</i>												
			Total	3-Ptr		Rel	boun	ıds							
##	Player		FG-FGA	FG-FGA	FT-FTA	Off	Def	Tot	PF	TP	А	TO	Blk	Stl	Min
12	MARTIN, Sam	f	0-5	0-3	0-0	0	0	0	3	0	0	1	0	0	11
00	NEWTON, AJ	g	4-13	2-7	3-4	0	0	0	3	13	3	2	0	1	24
11	RYDER, Gritt	g	5-12	0-4	8-8	1	5	6	3	18	5	4	0	1	35
13	NYSTROM, Ellen	g	3-9	0-1	0-0	4	11	15	4	6	1	0	2	2	39
22	GUSTAVSSON, Elin	g	3-11	0-4	4-6	3	3	6	0	10	1	0	0	2	29
04	HESSELDAL, Emilie		2-3	0-1	0-0	0	2	2	2	4	0	0	0	0	12
24	NICHOLS, Alicia		3-8	0-1	0-0	3	2	5	5	6	1	0	1	1	26
33	DUFFY, Caitlin		3-10	2-7	3-4	0	2	2	3	11	1	0	0	1	24
	Team					0	2	2				1			
	Totals		23-71	4-28	18-22	11	27	38	23	68	12	8	3	8	200
3FG	6 % 1st Half: 9-30 30.0% 6 % 1st Half: 1-10 10.0% 7 % 1st Half: 7-8 87.5%	2nd		-41 34.1 -18 16.1 -14 78.0	1% Gar		23-71 4-28 18-22	14	.4% .3% .8%						Deadball ebounds 1

Officials: Lisa Jones, Michael Price, Maj Forsberg

Technical fouls: #2 Fresno State-None. #1 Colorado State-None. Attendance: 13798 2014 Reese's Mountain West Women's Championship Final

1	Fast	2nd	Off	In		Total	2nd	1st	ore by periods
	Break	Chance	T/0	Paint 24	Points ES	77	47	30	Fresno State
1	4	10	8 17	24 30	CS	68	42	26	1 Colorado State
	4	10 - 0 times	17		CS	68	42	26	#1 Colorado State

WNIT - 3/20 - Southern Utah | L, 71-56 Total 2 Dtr

Southern Utah 71 • 23-9

			TOTAL	3-Ptf		Rei	oour	ius .							
##	Player		FG-FGA	FG-FGA	FT-FTA	Off	Def	Tot	PF	TP	Α	TO	Blk	Stl	Min
15	MORELAND, Carli	f	2-4	0-0	5-6	3	4	7	4	9	0	4	0	1	26
20	PARKINSON, Lori	f	4-12	0-0	1-2	1	6	7	2	9	2	2	0	2	38
04	MUNNS, Ashleigh	g	1-3	1-3	0-0	0	2	2	0	3	0	1	0	0	8
23	MANDELKO, Hailey	g	5-16	1-6	8-8	0	6	6	2	19	1	1	0	3	37
45	FUNK, Marquelle	ġ	2-6	0-2	1-2	0	4	4	3	5	2	2	0	0	31
03	JACKSON, Desiree		3-7	0-2	5-6	6	4	10	3	11	3	2	0	2	18
05	JONES, Andrea		1-2	0-1	0-0	0	0	0	0	2	1	1	0	1	13
12	ROBBINS, Marissa		0-0	0-0	0-0	0	1	1	1	0	0	0	0	0	8
21	SMITH, Maylinn		3-5	1-1	4-4	2	2	4	2	11	2	1	0	1	18
52	GATES, Brenna		1-1	0-0	0-0	1	1	2	1	2	0	0	0	0	3
	Team					1	1	2				1			
	Totals		22-56	3-15	24-28	14	31	45	18	71	11	15	0	10	200
			i half: 11 i half: 0	-25 44.0		ne: 1 ne:	22-56		.3%						Deadball

FT % 1st Half: 5-6 83.3% 2nd half: 19-22 86.4% Game: 24-28 85.7%

Colorado State 56 • 25-8

			Total	3-Ptr		Rel	our	ds .							
##	Player		FG-FGA	FG-FGA	FT-FTA	Off	Def	Tot	PF	TP	Α	TO	Blk	Stl	Min
12	MARTIN, Sam	f	3-7	0-2	1-3	1	5	6	1	7	0	1	2	2	31
22	GUSTAVSSON, Elin	f	1-3	1-1	0-0	0	2	2	1	3	3	2	2	1	18
00	NEWTON, AJ	g	5-12	3-9	4-4	0	1	1	3	17	4	1	0	1	36
11	RYDER, Gritt	g	3-7	1-3	5-6	0	3	3	5	12	2	5	0	0	34
13	NYSTROM, Ellen	g	3-5	0-0	0-2	2	4	6	5	6	1	3	0	1	27
03	THOMPSON, Hayley		0-0	0-0	0-0	0	0	0	0	0	0	0	0	0	1
04	HESSELDAL, Emilie		0-0	0-0	0-0	0	0	0	1	0	0	0	0	0	8
05	MESTDAGH, Hanne		0-2	0-2	0-0	0	0	0	0	0	0	0	0	0	3
14	FRYKBO, Gabby		0-0	0-0	0-0	0	0	0	0	0	0	0	0	0	0+
24	NICHOLS, Alicia		1-6	0-2	1-2	2	1	3	2	3	1	1	1	0	18
33	DUFFY, Caitlin		2-9	1-5	3-4	1	1	2	2	8	0	2	0	0	24
	Team					0	2	2							
_	Totals		18-51	6-24	14-21	6	19	25	20	56	11	15	5	5	200
3FC F	% 1st Half: 3-9 33.3% % 1st Half: 1-5 20.0%	2nd 2nd	i half: 3- i half: 13		9% Gan 9% Gan		8-5 6-24 4-2	25	.3% .0% .7%						Deadball lebounds 3
	iale: Dandy Campboll, Evan Si														

United: Randy Campbell, Evan Sharples, Theresa Walloch Technical fouls: Southern Utah-None. Colorado State-None Attendance: 1550

1st 2nd Total 30 41 71 28 28 56 Score by periods Colorado State

Last FG - SUU 2nd-03:19, CS 2nd-02:04. Largest lead - SUU by 15 2nd-00:16, CS by 3 1st-15:52.

In Off 2nd Fast Points Paint T/O Chance Break Bench SUU 30 16 19 2 26 CS 16 7 5 5 11 Score tied - 5 times. Lead changed - 8 times.

Division I Career Games/Starts

NO. 11

0

13 22

1

5

4

10

2

3

14

15

21

23

34

PLAYER	GP	GS	*STREAK
Gritt Ryder	68	67	33
AJ Newton	61	54	33
Ellen Nystrom	33	33	33
Elin Gustavsson	33	33	33
Victoria Wells	30	21	0
Hanne Mestdagh	25	0	0
Emilie Hesseldal	22	0	0
Hannah Tvrdy	21	0	0
Stine Austgulen	2	0	0
Keyora Wharry	2	0	0

0

0

0

0

0

0

0

0

0

0

0

0

0

0

0

*Indicates current starting streak at CSU

Jamie Patrick

Veronika Mirkovic

Myanne Hamm

Taylor Ely

Alana Arias





2013-14 GAME HIGHS

		OVER		HOME AWAY 14-2	NEUTRAL HON	ENDANCE SUMMARY IE Y		1463
CONFERENCE		15-	3		0-0 NEU	TRAL		354377
NON-CONFEREN	CE	10	-5			AL		
OPPONENT		SCORE		POINTS	REBOUNDS	ASSISTS	STEALS	BLOCKED SHOTS
JCCS	11/00	87-82	WUI	20-NYSTROM, Ellen	10-DUFFY, Caitlin NYSTROM, Ellen	6-NEWTON, AJ	3-GUSTAVSSON, Elin	2-MARTIN, Sam NICHOLS, Alicia
Colorado	11/12	59-63	L	21-GUSTAVSSON, Elin	9-NYSTROM, Ellen	3-NYSTROM, Ellen	1-GUSTAVSSON, Elin NYSTROM, Ellen	1-GUSTAVSSON, Elin DUFFY, Caitlin
Drake	11/16	92-77	W	22-NICHOLS, Alicia	8-NEWTON, AJ	10-RYDER, Gritt	2-NYSTROM, Ellen	MARTIN, Sam 1-NICHOLS, Alicia MARTIN, Sam
t Illinois State	11/23	76-61	W	21-RYDER, Gritt	7-MARTIN, Sam	3-RYDER, Gritt	2-RYDER, Gritt	1-DUFFY, Caitlin MARTIN, Sam
t Hawai`i	11/29	65-60	WOT	17-GUSTAVSSON, Elin	10-DUFFY, Caitlin	5-RYDER, Gritt	1-DUFFY, Caitlin THOMPSON, Hayley GUSTAVSSON, Elin NEWTON, AJ RYDER, Gritt	1-THOMPSON, Hayley MARTIN, Sam
rs Minnesota	11/30	55-79	L	17-DUFFY, Caitlin	6-MARTIN, Sam DUFFY, Caitlin	4-RYDER, Gritt	2-NEWTON, AJ	1-THOMPSON, Hayley GUSTAVSSON, Elin
/s Chattanooga	12/1	57-59	L	12-GUSTAVSSON, Elin NEWTON, AJ	10-MARTIN, Sam	6-RYDER, Gritt	1-MARTIN, Sam NEWTON, AJ GUSTAVSSON, Elin	2-MARTIN, Sam
.MU	12/05	70-68	W	20-MARTIN, Sam	5-DUFFY, Caitlin MARTIN, Sam	5-RYDER, Gritt	2-NYSTROM, Ellen NEWTON, AJ	1-MARTIN, Sam
at Denver	12/08	86-78	W	18-RYDER, Gritt	7-NYSTROM, Ellen	4-NEWTON, AJ NYSTROM, Ellen	3-NEWTON, AJ	3-NICHOLS, Alicia
S. D. Mines	12/14	67-47	W	13-MARTIN, Sam	8-DUFFY, Caitlin	5-NEWTON, AJ RYDER, Gritt	3-GUSTAVSSON, Elin	3-NICHOLS, Alicia
Veber State		59-54		25-RYDER, Gritt	9-MARTIN, Sam	3-NEWTON, AJ	3-RYDER, Gritt	4-MARTIN, Sam
t SDSU Iew Mexico		64-61 62-50	W W	20-DUFFY, Caitlin 14-MARTIN, Sam	6-GUSTAVSSON, Eli 10-MARTIN, Sam	n 6-RYDER, Gritt 5-RYDER, Gritt NEWTON, AJ	3-GUSTAVSSON, Elin 2-NICHOLS, Alicia DUFFY, Caitlin MARTIN, Sam	1-DUFFY, Caitlin 1-MARTIN, Sam
an Jose State	01/08	101-60	W	22-NEWTON, AJ	14-NYSTROM, Ellen	10-NYSTROM, Ellen	3-NEWTON, AJ	3-NYSTROM, Eller NICHOLS, Alicia
t Fresno State	1/11	50-60	L	17-NYSTROM, Ellen	9-GUSTAVSSON, Eli	n 3-NEWTON, AJ RYDER, Gritt	3-GUSTAVSSON, Elin	1-NICHOLS, Alicia MARTIN, Sam
Jtah State t Air Force	01/15 1/18	88-78 87-49	W W	20-DUFFY, Caitlin 17-MARTIN, Sam	11-NYSTROM, Ellen 8-GUSTAVSSON, Elii	14-RYDER, Gritt n 8-RYDER, Gritt	2-DUFFY, Caitlin 2-HESSELDAL, Emilie RYDER, Gritt DUFFY, Caitlin	3-MARTIN, Sam 2-MARTIN, Sam
t New Mexico	1/25	62-57	W	24-NEWTON, AJ	10-RYDER, Gritt	4-NEWTON, AJ	1-NICHOLS, Alicia NEWTON, AJ MARTIN, Sam DUFFY, Caitlin	3-MARTIN, Sam
levada SDSU		71-64 95-48		18-RYDER, Gritt 23-NEWTON, AJ	10-NYSTROM, Ellen 7-THOMPSON, Hayl	7-NYSTROM, Ellen ey 7-RYDER, Gritt	2-RYDER, Gritt 2-NEWTON, AJ THOMPSON, Hayley HESSELDAL, Emilie DUFFY, Caitlin	5-MARTIN, Sam 2-MARTIN, Sam
t UNLV	02/05	66-48	W	26-GUSTAVSSON, Elin	7-RYDER, Gritt MARTIN, Sam NYSTROM, Ellen	7-NYSTROM, Ellen	4-NYSTROM, Ellen	1-GUSTAVSSON, Elir MARTIN, Sam
ir Force	02/08	88-28	W	19-MARTIN, Sam	10-HESSELDAL, Emi	lie 5-NYSTROM, Ellen	3-NYSTROM, Ellen	2-THOMPSON, Hayley MARTIN, Sam
t Utah State	02/12	100-75	W	19-RYDER, Gritt	10-MARTIN, Sam	7-NYSTROM, Ellen	2-MARTIN, Sam NYSTROM, Ellen	1-NYSTROM, Eller
resno State	02/15	53-47	W	14-NEWTON, AJ	9-NYSTROM, Ellen	5-NYSTROM, Ellen	2-RYDER, Gritt MARTIN, Sam NEWTON, AJ	1-RYDER, Grit
t Boise State	2/19	71-51	W	15-NEWTON, AJ	8-GUSTAVSSON, Eli	1 3-NEWTON, AJ	4-RYDER, Gritt	1-DUFFY, Caitlin MARTIN, Sam
t Wyoming	2/22	49-75	L	16-GUSTAVSSON, Elin	8-NYSTROM, Ellen	2-MARTIN, Sam RYDER, Gritt	2-NEWTON, AJ	1-NYSTROM, Eller GUSTAVSSON, Elir
INLV	02/26	84-64	W	21-NEWTON, AJ	7-MARTIN, Sam GUSTAVSSON, Elin	8-NYSTROM, Ellen	3-NEWTON, AJ	3-MARTIN, Sam
t SJSU	03/04	64-65	L	17-MARTIN, Sam	10-GUSTAVSSON, EI		2-NICHOLS, Alicia NYSTROM, Ellen DUFFY, Caitlin NEWTON, AJ	1-RYDER, Grit GUSTAVSSON, Elir
Vyoming	03/07	58-46	W	20-NYSTROM, Ellen	6-RYDER, Gritt NYSTROM, Ellen	6-RYDER, Gritt	4-NYSTROM, Ellen RYDER, Gritt	4-MARTIN, Sam
s Utah State	03/11	72-67	W	23-RYDER, Gritt	6-NYSTROM, Ellen MARTIN, Sam	4-NYSTROM, Ellen	5-RYDER, Gritt	2-MARTIN, Sam
rs Wyoming rs Fresno State		95-92 68-77		23-RYDER, Gritt 18-RYDER, Gritt	11-MARTIN, Sam 15-NYSTROM, Ellen	3-DUFFY, Caitlin 5-RYDER, Gritt	3-RYDER, Gritt 2-GUSTAVSSON, Elin NYSTROM, Ellen	2-MARTIN, Sam 2-NYSTROM, Ellen
Southern Utah	03/20	56-71	L	17-NEWTON, AJ	6-MARTIN, Sam NYSTROM, Ellen	4-NEWTON, AJ	2-MARTIN, Sam	2-GUSTAVSSON, Elin MARTIN, Sam



60.00	IJ

INDIVIDUAL	COLORADO STATE	OPPONENT
Points	26, Elin Gustavsson at UNLV (2/5)	28, Marquelle Dent at Wyoming (2/22)
Points In a Half	21, Gritt Ryder at Illinois State (11/23)	17, Twice, Last time: T. Thompson vs. Fresno State (3/15)
Field Goals Made	12, Elin Gustavsson at UNLV (2/5)	12, Marquelle Dent at Wyoming (2/22)
Field Goal Attempts	21, Elin Gustavsson at UNLV (2/5)	22, Jennifer Schlott at Utah State (2/12)
Field Goal % (5 made)	1.000 (7-7), Sam Martin at Air Force (1/18)	.833 (10-12), Rachel Banham vs. Minnesota (11/30)
3-pt Field Goals Made	7, AJ Newton vs. San Diego State (2/1)	5, Twice, Last time: T. Thompson vs. Fresno State (3/15)
3-pt Field Goal Attempts	10, AJ Newton Twice, Last time: vs. San Diego State (2/1)	13, Makenlee Williams vs. Utah State (3/11)
3-pt Field Goal % (2 made)	1.000 (3-3), Sam Martin at Air Force (1/18)	1.000 (3-3), Amana Hughes vs. Weber State (12/22)
Free Throws Made	12, Gritt Ryder at Denver (12/8)	11, Abby Kirchoff vs. UCCS (11/8)
Free Throw Attempts	14, Gritt Ryder at Denver (12/8)	14, Chelan Landry vs. Wyoming (3/14)
Free Throw Percentage (4 made)	1.000 (8-8), Twice, Last time: Ryder vs. Fresno St. (3/15)	1.000 (6-6), 4 times, Last time: Sheedy vs. Fresno St. (3/15)
Total Rebounds	15, Ellen Nystrom vs. Fresno State (3/15)	20, Riana Byrd at SJSU (3/4)
Offensive Rebounds	6, 3 Times, Last time: Elin Gustavsson vs. SJSU (1/8)	7, Aja Kaelin vs. Nevada (1/29)
Defensive Rebounds	11, Ellen Nystrom vs. Fresno State (3/15)	16, Riana Byrd at SJSU (3/4)
Assists	14, Gritt Ryder vs. Utah State (1/15)	11, Jennifer Schlott vs. Utah State (3/11)
Steals	5, Gritt Ryder vs. Utah State (3/11)	6, Alex Sheedy at Fresno State (1/11)
Blocked Shots	5, Sam Martin vs. Nevada (1/29)	4, Riana Byrd at SJSU (3/4)

TEAM	COLORADO STATE HIGH	COLORADO STATE LOW	OPPONENT HIGH	OPPONENT LOW
Points	101, vs. San José State (1/8)	49, at Wyoming (2/22)	92, vs. Wyoming (3/14)	28, vs. Air Force (2/8)
Points In First Half	57, at Utah State (2/12)	16, vs. Fresno State (2/15)	42, at Denver (12/8)	13, vs. Air Force (2/8)
Points In Second Half	52, vs. UNLV (2/26)	21, vs. Chattanooga (12/1)	48, vs. Utah State (1/15)	15, vs. Air Force (2/8)
Victory Margin	60, vs. Air Force (2/8)	2, vs. Loyola Marymount (12/5)	26, at Wyoming (2/22)	1, at SJSU (3/4)
Field Goals Made	40, vs. San José State (1/8)	17, vs. Fresno State (2/15)	33, vs. Minnesota (11/30)	7, vs. Air Force (2/8)
Field Goals Attempted	82, vs. San José State (1/8)	49, vs. Fresno State (2/15)	82, vs. Wyoming (3/14)	45, vs. Air Force (2/8)
Field Goal Percentage	.576 (38-66), vs. Drake (11/16)	.315 (23-73), at SJSU (3/4)	.550 (33-60), vs. Minnesota (11/30)	.156 (7-45), vs. Air Force (2/8)
Single Half FG %	.690 (20-29), vs. Drake (11/16)	.222 (6-27), vs. FS (2/15)	.679 (19-28), vs. Minnesota (11/30)	.095 (2-12), vs. Air Force (2/8)
3-Pt Field Goals Made	*19, vs. San Diego State (2/1)	2, at Fresno State (1/11)	12, vs. Drake (11/16)	1, Twice
				Last time: vs. Wyoming (3/7)
3-Pt Field Goals Attempted	39, vs. Minnesota (11/30)	11, at Fresno State (1/11)	34, vs. Fresno State (2/15)	7, vs. Weber State (12/22)
3-Pt Field Goal %	.543 (19-35), vs. SDSU (2/1)	.143 (4-28), vs. FS (3/15)	.500, Twice	.071 (1-14), vs. Air Force (2/8)
			Last time: (9-18) at Wyo (2/22)	
Free Throws Made	34, at Denver (12/8)	3, vs. Wyoming (3/7)	28, vs. Wyoming (3/14)	1, vs. Fresno State (2/15)
Free Throws Attempted	43, vs. Wyoming (3/14)	4, vs. Wyoming (3/7)	45, vs. Wyoming (3/14)	2, Twice
				Last time: vs. Fresno St. (2/15)
Free Throw %	.933 (14-15) vs. Weber St. (12/22)	.478 (11-23), at UNM (1/25)	1.000 (2-2), vs. New Mexico (1/5)	.300 (3-10) vs. SD Mines (12/14)
Total Rebounds	60, vs. San José State (1/8)	27, Three times	53, vs. Wyoming (3/14)	22, vs. Air Force (2/8)
		Last time: vs. LMU (12/5)		
Offensive Rebounds	22, vs. UCCS (11/8)	5, Twice	25, vs. Nevada (1/29)	3, vs. Illinois State (11/23)
		Last time: vs. UNLV (2/26)		
Defensive Rebounds	41, vs. San José State (1/8)	19, vs. LMU (12/5)	37, Twice	17, vs. Air Force (2/8)
			Last time: vs. Fresno State (3/15)	
Assists	31, Twice	8, Twice	19, vs. Utah State (3/11)	3, vs. Air Force (2/8)
	Last time: vs. San Diego State (2/1)	Last time: vs. Wyoming (3/14)		
Steals	16, at Boise State (2/19)	2, vs. Colorado (11/12)	15, vs. Utah State (1/15)	0, vs. Minnesota (11/30)
Blocked Shots	10, vs. Nevada (1/29)	1, Four Times	15, vs. Utah State (1/15)	0, Six times
		Last time: vs. FS (2/15)		Last time: vs. Wyoming (3/7)
Turnovers	24, vs. Utah State (1/15)	6, vs. Utah State (3/11)	25, at Boise State (2/19)	6, vs. Chattanooga (12/1)
Fouls	32, vs. Wyoming (3/14)	8, vs. Fresno State (2/15)	29, Twice	10, vs. Chattanooga (12/1)
			Last time: vs. Wyoming (3/14)	

MOUNTAIN NEST









FRESNO STATE

NEVADA

ТМ



SAN DIEGO STATE



SAN JOSÉ STATE

UNLV



UTAH STATE

WYOMING





W@MountainWest You Tube MountainWestConf

History and Tradition



2014 WNIT First Round: Moby Arena CSU 56 vs. Southern Utah 71	Colorado State earned a spot in the postseason for the first time in 10 years after compiling the third-most wins in program history following the third-biggest one-year turnaround in the country under second-year Head Coach Ryun Williams. The Rams hosted Southern Utah in the first round. Junior AJ Newton led the team with 17 points, but CSU couldn't overcome an agressive Thunderbirds' defense. Teammate Gritt Ryder also tallied double figures with 12 points.	
2004 WNIT First Round: Moby Arena CSU 68 vs. Creighton 79	Colorado State earned a spot in the WNIT after amassing a 17-11 record through the regular season. The Rams hosted the Creighton Blue Jays in Moby Arena in first-round play of the WNIT. In an effort to extend her senior season, Jasai Ferrucho led the Rams in scoring with 16 points. However, Colorado State fell to Creigh- ton, 79-68. Sophomore Lindsay Thomas made 7-of-8 shots from the field and grabbed eight rebounds.	

2003 WNIT

POSTSFASON PLAY

First Round: Moby Arena CSU 87 vs. Montana State 74

Second Round: Moby Arena CSU 73 vs. Wyoming 64

Quarterfinals: Moby Arena CSU 62 vs. Missouri 61

Semifinals: Waco, Texas CSU 69 vs. Baylor 78 The Rams advanced to the semifinals of the WNIT, winning the first three rounds in Moby Arena behind the senior leadership of **Shannon Strecker**, who was named to the all-tournament team. Strecker averaged 14.0 points and 8.0 rebounds per game during the tournament. Joy Jenkins also averaged in double figures during the tournament, at 13.2, while Ashley Augspurger was right behind her at 13.0.



2002 NCAA Tournament

First Round: Stanford, Calif. CSU 69 vs. Tulane 73 For the second time in five NCAA appearances, the Rams played the first round at Stanford. Colorado State almost made the biggest comeback in NCAA first-round history, but fell just short to Tulane, 73-69. The Rams were down by as many as 27 points, but brought the score within three with 16 seconds remaining. Senior Angie Gorton led the way with 16 points and three assists for the Rams, while **Ashley Augspurger** was the other Ram in double figures with 10 points and added a team-high seven rebounds.



		POSTSEASON PLAY
2001 NCAA TOURNAMENT First Round: Storrs, Conn. CSU 83 vs. Maryland 69 Second Round: Storrs, Conn. CSU 44 vs. Connecticut 89	After a one-year hiatus from the NCAA tournament, the Rams returned ready to play, defeating Maryland in the first round, 83-69. Heather Haanen set the NCAA first- round record for best three-point percent- age after nailing all six of her attempts, while Jackie Campbell nailed five of her six three-pointers in the game. The Rams then faced top-seeded Connecticut, playing in one of the toughest facilities in the nation in front of more than 10,000 fans.	
2000 WNIT First Round: Moby Arena CSU 66 vs. Arizona State 54 Second Round: Moby Arena CSU 66 vs. Southern Cal 56 Quarterfinals: Moby Arena CSU 65 vs. Long Beach State 63 Semifinals: Milwaukee, Wis. CSU 60 vs. Wisconsin 78	In Colorado State's first appearance in the Postseason WNIT, the Rams advanced to the semifinals after hosting the first three rounds of the tournament in Moby Arena. Angie Gorton led the Rams in scoring in all four games, averaging 17.0 points per game. Several other Rams stepped up in each game, giving the Green and Gold a lot of balance to keep the opposition on its toes at all times. In the second round against Southern Cal, both Jacque Johnson and Jackie Campbell were 3-of-3 from the three- point line.	
1999 NCAA TOURNAMENT First Round: Moby Arena CSU 71 vs. Cal St. Northridge 59 Second Round: Moby Arena CSU 86 vs. SW Missouri St. 70 Sweet 16: Los Angeles, Calif. CSU 68 vs. UCLA 77	The Rams advanced to the Sweet 16 for the first time, behind the leadership of Becky Hammon and Katie Cronin. The pair are both still etched in the NCAA record books, with Cronin tying for the most three-pointers made in a regional game, while Ham- mon is one of only three individuals to make 16 free throws in a first- or second-round game and the only one to do so twice.	6 (Kana) Man 25
1998 NCAA TOURNAMENT First Round: West Lafayette, Ind. CSU 81 vs. Drake 75 Second Round: West Lafayette, Ind. CSU 63 vs. Purdue 77	The second NCAA appearance for the Rams included a win over Drake in the first round. Katie Cronin had a double-double with 22 points and 11 rebounds, while Becky Hammon scored 33 points to lead all scorers. In the second round against Purdue in West Lafayette, Hammon once again led all scorers with 23 points.	Tiolepy Tible 32
1996 NCAA TOURNAMENT First Round: Stanford, Calif. CSU 66 vs. Nebraska 62 Second Round: Stanford, Calif. CSU 63 vs. Stanford 94	In the first-ever appearance for the Rams in the NCAA tournament, they defeated Nebraska in the first round before falling to Stanford (who advanced to the Final Four) in the second round. Katie Cronin, a freshman at the time, led the Rams in scoring against Stanford with 17 points, while Teresa James scored 22 to lead the team against the Huskers.	145



MOUNTAIN WEST | 2013-14 REGULAR-SEASON CHAMPIONS 25-8 Overall, 15-3 MW

Front Row (L-R): Jacquelyn Harris, Megan Mardesen, Tim Moser, Mandy Koupal, Ryun Williams, Chad Lavin, Kim Austin Mbadinga-Nzamba, Annie Lopez, Mandy Makeever Middle Row (L-R): Kyle Kotrous, Josh Shumbat, Gritt Ryder, Victoria Wells, Caltiin Duffy, Hanne Mesdagh, Stine Austgulen, Emily Johnson, Gabby Frykbo, AJ Newton, Danielle Marshall, Ashley Weins

Back Row (L-R): Alicia Nichols, Hayley Thompson, Sam Martin, Elin Gustavsson, Emilie Hesseldal, Ellen Nystrom



MOUNTAIN WEST CONFERENCE | 2001-02 REGULAR-SEASON CHAMPIONS 24-7 Overall, 12-2 MWC

Front Row (L-R): Vanessa Espinoza, Ashley Venekamp, Adrienne Boyd, Jackie Campbell, Jasai Ferrucho, Elizabeth English Back Row (L-R): Angie Gorton, Msur Tor-Agbidye, Lisa Narkiewicz, Joy Jenkins, Shannon Strecker, Ashley Augspurger, Katie Borton



MOUNTAIN WEST CONFERENCE | 2000-01 TOURNAMENT CHAMPIONS 25-7 Overall, 10-4 MWC Front Row (L-R): Jasai Ferrucho, Angie Gorton, Adrienne Boyd, Lisa Narkiewicz, Joy Jenkins, Erin Schendzielos, Marsha Tate, Shannon Strecker, Jackie Campbell, Stephanie Kindreich, Elizabeth English Back Row (L-R): Ashley Augspurger, Katie Borton, Heather Haanen, Kate Whiteside, Farah McDill



WESTERN ATHLETIC CONFERENCE | 1998-99 MOUNTAIN DIVISION CHAMPIONS 33-3 Overall, 14-0 WAC

Front Row (L-R): Asst. Coach Curt Miller, Asst. Coach Curtis Loyd, Angie Gorton, Katie Cronin, Marsha Tate, Erin Erickson, Shannon Randles, Farah McDill, Kate Whiteside, Asst. Coach Kelly Packard, Trainer Nancy Hardy, Head Coach Tom Collen Back Row (L-R): Mgr. Stephanie Schmitt, Jennifer Buford, Jacque Johnson, Adrienne Boyd, Heather Haanen, Jill Watkins, Roxanne McCrary, Becky Hammon, Mgr. Kory Howell



WESTERN ATHLETIC CONFERENCE | 1997-98 MOUNTAIN DIVISION CHAMPIONS 24-6 Overall, 11-3 WAC

Front Row (L-R): Head Coach Tom Collen, Asst. Coach Jade Huntington, Trainer Nancy Hardy, Jill Watkins, Marsha Tate, Erin Erickson, Shannon Randles, Farah McDill, Asst. Coach Curtis Loyd, Asst. Coach Karen Booker, Asst. Coach Kelly Packard Back Row (L-R): Becky Hammon, Jacque Johnson, Sara Farmer, Zenarae Pieters, Kim Austin, Roxanne McCrary, Heather Haanen, Katie Cronin, Mgr. Kory Howell



WESTERN ATHLETIC CONFERENCE | 1995-96 CO-CHAMPIONS 26-5 Overall, 12-2 WAC Front Row (L-R): Kim Austin, Mgr. Rochelle Howelle, Katie Cronin, Shannon Randles, Teresa James, Jolene Guthard, Zenarae Pieters Back Row (L-R): Head Coach Greg Williams, Robin Hamilton, Kamie Siddoway, Brenda Brunner, Becky Hammon, Wendy Wormal, Dee Dee Dominguez, Asst. Coach Kari Gallegos-Doering, Asst. Coach Misty Smith



ASHLEY AUGSPURGER - KODAK HONORABLE MENTION 2003

- Was a four-time Mountain West all-conference team selection and four-time MWC academic all-conference pick.
- Earned the WBCA Post-Graduate Scholarship, one of only two to do so in the country her senior year.
- Ranks in the top 10 in 14 career statistical categories, including scoring, rebounds, steals, blocked shots and three-pointers made.
- Set the single-game field-goal percentage record in Colorado State history by shooting .846 against Holy Cross after going 11-for-13 from the field.
- Was the second straight Kodak All-American honorable mention selection for Colorado State.
 One of only 12 1,000-point career scorers in school history.

KATIE CRONIN - KODAK HONORABLE MENTION 1998 & 1999

- · Received Kodak All-American honorable mention in both her junior and senior years.
- Three-time WAC first-team selection, co-MVP of the preseason WNIT in 1999, Colorado Sportswoman of the Year and Associated Press All-American honorable mention.
- Started in 125 games during her career, every game played by the Rams in that span.
- Is ranked in the top five in 10 career categories at Colorado State.
- The Rams were 104-21 during her career, including a WAC tournament championship, two
 regular-season championships, three NCAA tournaments and a WNIT championship.
- Has played professionally in both Germany and Israel as well as for the Colorado Chill.



ANGIE GORTON - KODAK HONORABLE MENTION 2002

- Finished her career ranked fifth in scoring, eighth in rebounding, second in steals, third in blocked shots, free throws made and free-throw percentage, fifth in offensive rebounds and assists, and seventh in field goals made.
- 2001-02 Mountain West Conference Defensive Player of the Year and all-tournament team selection.
- Two-time Mountain West Player of the Week, two-time Mountain West all-conference selection and two-time Mountain West all-academic team selection.
- Played in all but one game during her four-year career at Colorado State.
- Played on the inaugural Colorado Chill, a semi-pro basketball team in Fort Collins.

BECKY HAMMON - CONSENSUS ALL-AMERICAN 1999

- · Became the program's first consensus All-American in 1999. Three-time AP All-American.
- Was the recipient of the Francis Pomeroy Naismith Award for the best player in the nation under the height of 5-8.
 Is the all-time leading scorer, regardless of gender, in the WAC.
- Three-time WAC Player of the Year, a four-time WAC first-team all-conference selection, the WAC Freshman of the Year, 15-time WAC Player of the Week and the first freshman ever to be named WAC tournament MVP.
- Owns three Colorado State single-game records, nine single-season records and 10 career records.
- Scored 30-or-more points in a game 20 times during her career.
- A six-time WNBA All-Star, Hammon was named one of the WNBA's Top 15 Players of All Time in July of 2011.
 Played in the WNBA for 16 years beginning her career with the New York Liberty and then she spent seven
 - Played in the WNBA for 16 years, beginning her career with the New York Liberty, and then she spent seven
 - seasons with San Antonio Silver Stars.
 - Was named the first full-time female assistant coach in NBA history, joining the San Antonio Spurs' staff in 2014.

TERESA JAMES-HINZ - KODAK HONORABLE MENTION 1996

- Was the first women's basketball All-American in school history.
- Three-time WAC first-team all-conference selection and three-time WAC all-academic team choice.
- Named to the GTE All-American Academic Team as a sophomore and was a 1996 NCAA Post-graduate Scholarship winner.
- Shares the record with Janie Schieffelin for most career double-doubles with 37 in her four years.
- Graduated as the all-time leading scorer with 1,848 points and still ranks in the top five in four single-game categories, nine single-season categories and 10 career categories.
- Played for Luxembourg in 1997.
 Is coaching high school basketba
- Is coaching high school basketball in Ault, Colo.

ROXANNE MANNING - Women's Basketball News Service First-Team Defense 1999

- Was named Women's Basketball News Service First-Team Defense All-American during her junior season.
- Transferred to Colorado State and played two seasons for the Rams after playing two years at Arkansas.
- Considered one of the top defensive stoppers in the nation throughout her career.
- Started every game in the 1998-99 season, but struggled with injuries her senior year, playing in only 25 games.
- Her 105 assists during the 1998-99 season ranks in the top 20 on the single-season charts at Colorado State.
- Is currently raising a family and residing in Independence, Mo.

OLORADO

TATE



ASHLEY AUGSPURGER European League: Amicale (LUX) • 2003-07



KIM AUSTIN MBADINGA-NZAMBA Finn Professional League: Salo Palloilidat Salpa • 1998



KATIE CRONIN CAB Madeira • 2006-07, WNBA: Chicago Sky • 2006, NWBL: Colorado Chill • 2003-06, German League: First Division • 2001-02, Israel League: Maccabi Tel Kabir • 2000-01



MELISSA DENNETT Euro League: Bembibre • 2013-Present, Waregem • 2012-13, NWBL: Colorado Chill • 2004-06 UNB Obenasa and Ibiza • 2011-12, Sint Katelijne • 2009-11, T71 Dudelange 2008-09 • Eisvogel USC Freiburg • 2007-08



JASAI FERRUCHO



ANGIE GORTON-NELP NWBL: Colorado Chill • 2003-04 Swedish League: Stockholm • 2002-03



BECKY HAMMON WNBA: New York Liberty • 1999-06 San Antonio Stars • 2007-14 NWBL: Colorado Chill • 2003-06



TERESA JAMES-HINZ NWBL: Colorado Chill • 2003-06 European League: Luxembourg • 1997



KIM MESTDAGH Belgian Division I League: Castors Braine • 2013-Present Eurocup: Walloon 3 Team • 2013 Spanish LFB League: Caja Rural • 2013



BRITNEY MINOR Euro League: Stockholm • 2009



SHANNON RANDLES Portuguese League: Olivais • 2002-03



CARINE REIMINK Australian League: Gold Coast • 2011-13



DEVRAN TANACAN Osmanive • 2014-Present, Cankava • 2013-14, Edremit 2012-13, Fenerbahce • 2009-12



MSUR TOR-AGBIDYE Netherlands League: BC Nokia • 2005-06



AMAKA UZOMAH Barcelos • 2009-10, Stockholm • 2009



NATALIE VAN DEN ADEL Zamora • 2014-Present, Angers • 2013-14, Grasshoppers Katwijk • 2012-13



Rams' Record Book



INDIVIDUAL CAREER RECORDS



									AL CAREER RECORDS	6.00%
POI	NTS			FRE	E-THF	ROW % (min. 100 attempts)		REBOUND	IS PER GAME	
	2740	Becky Hammon	1995-99	1.	.862	Sam Martin (249-289)	2010-14	1. 9.09	Janie Schieffelin (1027/113)	1978-82
2.	1881	Katie Cronin	1995-99	2.	.846	Jodi Robers (351-415)	1985-89	2. 8.21	Teresa James (936/114)	1992-96
3.	1848	Teresa James	1992-96	3.	.841	Becky Hammon (539-641)	1995-99	3. 7.43	Jane Lange (750/101)	1979-83
4. 5.	1676 1596	Kim Mestdagh Jodi Robers	2008-12 1985-89	4. 5.	.822 .816	Sara Hunter (120-146) Angie Gorton (382-468)	2004-08 1998-02	4. 7.40 5. 7.18	Amaka Uzomah (387/52) Sherry Neely (797/111)	2007-09 1981-85
5. 6.	1547	Sam Martin	2010-14	6.	.813	Kim Mestdagh (248-305)	2008-12	6. 7.07	Jennifer Halbach (792/112)	1984-88
7.	1477	Ashley Augspurger	1999-03	7.	.807	Molly Nohr (113-140)	2003-07	7. 7.05	Cindy Wittebort (515/73)	1974-78
8.	1397	Angie Gorton	1998-02	8.	.802	V. Espinoza (203-253)	2001-06	8. 7.00	Melissa Dennett (672/96)	2002-06
9.	1394	Heather Haanen	1997-01	9.	.791	Joy Jenkins (121-153)	2000-04	9. 6.86	Katie Cronin (857/125)	1995-99
10.	1356	Janie Schieffelin	1978-82	10.	.788	Elizabeth English (141-179)	1999-03	10. 6.62	Dametra Johnson (364/55)	1988-90
DUI	ите р	ER GAME (min. 45 games)		тне	EE-D	DINT FIELD GOALS MA	DE			
1.	21.92		1995-99	1.	365	Becky Hammon (888)	1995-99		/E REBOUNDS	
2.	16.21	Teresa James (1848/114)	1992-96	2.	290	Kim Mestdagh (823)	2008-12	1. 265	Lindsay Thomas (732)	2002-06
3.	15.84	Dametra Johnson (871/55)	1988-90	3.	238	Sara Hunter (630)	2004-08	265 3. 254	Teresa James (936)	1992-96
4.	15.22	Kathy Lightfoot (959/63)	1980-82	4.	183	Katie Cronin (510)	1995-99	4. 249	Zenarae Pieters (601) Melissa Dennett (672)	1994-98 2002-06
5.	15.05	Katie Cronin (1881/125)	1995-99	5.	177	Jacque Johnson (508)	1996-00	5. 243	Sam Martin (753)	2010-14
6.	14.25	Jodi Robers (1596/112)	1985-89		173	Heather Haanen (511)	1997-01	6. 224	Shannon Randles (588)	1995-99
7.	13.85	Kim Mestdagh (1676/121)	2008-12	7.	172	Ashley Augspurger(491)	1999-03	7. 220	Katie Cronin (857)	1995-99
8. 9.	12.71 12.70	Karen Hosek (1335/105) Debbie Carson (686/54)	1981-85 1991-93	8. 9.	138 133	Vanessa Espinoza (333) Bonnie Barbee (445)	2001-06 2007-11	8. 213	Shannon Strecker (624)	1999-03
10.	12.58	Sam Martin (1547/123)	2010-14	10.	128	Elizabeth English (327)	1999-03	9. 212 10. 196	Angie Gorton (629) Marilyn Moulton (503)	1998-02 2003-07
_										2000 07
		ALS MADE	1005.00			DINT FIELD GOAL ATTE		ASSISTS		
1.		Becky Hammon (1894)	1995-99		888	Becky Hammon (365)	1995-99	1. 538	Becky Hammon	1995-99
2.	705	Teresa James (1617)	1992-96	2.	823	Kim Mestdagh (290)	2008-12	2. 523	Dee Dee Dominguez	1992-96
3. 4.	677 621	Katie Cronin (1470) Jodi Robers (1147)	1995-99 1985-89	3. 4.	630 511	Sara Hunter (238) Heather Haanen (173)	2004-08 1997-01	3. 455	Deb Spickler	1978-82
4. 5.	608	Sam Martin (1224)	2010-14	5.	510	Katie Cronin (183)	1995-99	4. 357		83, 84-86
6.	569	Kim Mestdagh (1374)	2008-12	6.	508	Jacque Johnson (177)	1996-00	5. 356	Angie Gorton	1998-02
7.	543	Janie Schieffelin (1245)	1978-82	7.	491	Ashley Augspurger(172)	1999-03	7. 350 6. 347	Vanessa Espinoza	2001-06 2000-04
8.	523	Jane Lange (1206)	1979-83	8.	445	Bonnie Barbee (133)	2007-11	8. 305	Jasai Ferrucho Jodi Robers	1985-89
9.	496	Ashley Augspurger (1160)	1999-03	9.	372	Katie Borton (124)	1999-03	9. 301	Kim Mestdagh	2008-12
10.	492 492	Lindsay Thomas (972) Angie Gorton (994)	2002-06 1998-02	10.	333	V. Espinoza (138)	2001-06	10. 299	Katie Cronin	1995-99
	492	Angle dorton (994)	1990-02	тнв	EE-DI	DINT FIELD GOAL % (75	attempte)			
FIFI	D-GO	AL ATTEMPTS		1.		Brenda Brunner (59-142)	1993-96	BLOCKED		1000.00
1.	1894	Becky Hammon (918)	1995-99	2.	.414	V. Espinoza (138-333)	2001-06	1. 164 2. 156	Teresa James Sam Martin	1992-96 2010-14
2.	1617	Teresa James (705)	1992-96	3.	.411	Becky Hammon (365-888)	1995-99	3. 143	Meghan Heimstra	2008-13
3.	1470	Katie Cronin (677)	1995-99	4.	.391	Elizabeth English (128-327)	1999-03	4. 109	Shannon Strecker	1999-03
4.	1374	Kim Mestdagh (569)	2008-12	5.	.388	Jackie Campbell (120-309)	1999-03	5. 107	Melissa Dennett	2002-06
5.	1246 1245	Sara Hunter (421)	2004-08 1978-82	6. 7.	.383 .378		2013-Pres 2004-08	6. 83	Lindsay Thomas	2002-06
6. 7.	1245	Janie Schieffelin (543) Sam Martin (608)	2010-14	8.	.376	Sara Hunter (238-630) Molly Nohr (40/106)	2004-08	7. 70	Marilyn Moulton	2003-07
8.	1206	Jane Lange (523)	1979-83	9.	.375	Sarah Eckhoff (30-80)	1991-93	8. 68	Angie Gorton	1998-02
9.	1160	Ashley Augspurger(496)	1999-03	10.	.371	Shauna Stone (65-175)	1987-91	9. 66 66	Ashley Augspurger Shannon Randles	1999-03 1995-99
10.	1147	Jodi Robers (621)	1985-89					66	Janie Schieffelin	1978-82
FIEL	D-GO	AL % (300 attempts)			1027	Janie Schieffelin	1978-82	STEALS		
1.	.564	Shannon Strecker(380-674)	1999-03	2.	936	Teresa James	1976-62	1. 315	Becky Hammon	1995-99
2.	.541	Jodi Robers (621-1147)	1985-89	3.	857	Katie Cronin	1995-99	2. 261	Angie Gorton	1998-02
3.	.522	Melissa Dennett (459-880)	2002-06	4.	797	Sherry Neely	1981-85	3. 233	Kim Mestdagh	2008-12
4. 5.	.521 .511	Elaine Psenicka (271-520) Sherri McClary (161-315)	1980-84 1978-81	5.	792	Jennifer Halbach	1984-88	4. 232	Katie Cronin	1995-99
5. 6.	.509	Lindsay Thomas (487-957)	2002-06	6.	753	Sam Martin	2010-14	5. 230	Karen Hosek-Kreuzer	1981-85
7.	.508	Kathy Lightfoot (416-819)	1980-82	7.	750	Jane Lange Lindsav Thomas	1979-83 2002-06	6. 206	Mary Jo Berenato 1982- Jennifer Halbach	83, 84-86
8.	.507	Lisa Narkiewicz (249-491)	1999-02	8. 9.	732 672	Melissa Dennett	2002-06	7. 169 8. 168	Dee Dee Dominguez	1984-88 1992-96
9.	.497	Sam Martin (608-1224)	2010-14	10.	640	Karen Hosek-Kreuzer	1981-85	9. 164	Vanessa Espinoza	2001-06
10.	.496	Sherry Neely (406-818)	1981-85					10. 163	Kathy Lightfoot	1980-82
FRE	E THR	OWS MADE			-	100	8			
	539	Becky Hammon (641)	1995-99				164			
2.	405	Teresa James (553)	1992-96			25	TR	100		7
3.	382	Angie Gorton (468)	1998-02			0.0	15/10	12		
4.	369	Karen Hosek-Kreuzer (512) Jodi Robers (415)	1981-85			100	1-141	21		(AA)
5. 6.	351 344	Katie Cronin (449)	1985-89 1995-99			1 m	1 60	121 /	1	
7.	313	Ashley Augspurger (423)	1999-03	-			1	- 111		V
8.	299	Heather Haanen (443)	1997-01		1		1000			1
9.	270	Janie Schieffelin (403)	1978-82		1			819 199	0	
IU.	267	Melissa Dennett (390)	2002-06		1					1
FRF	E THR	OWS ATTEMPTED			Pa	A	OPE	100		2
1.	641	Becky Hammon (539)	1995-99		11	1001	UEA	JAN C		
2.	553	Teresa James (405)	1992-96	1.0	64	-	東京学	6-1	4	
3.	512	Karen Hosek-Kreuzer (369)	1981-85			5		2 10		1000
4.	468	Angie Gorton (382)	1998-02							1
5.	449	Katie Cronin (344)	1995-99			A A A A A A A A A A A A A A A A A A A		118		1 marsh
6. 7.	443 423	Heather Haanen (299) Ashley Augspurger(313)	1997-01 1999-03				-	1/2/		1000
8.	415	Jodi Robers (351)	1985-89			1.10	-	- 10-	B	
9.	403	Janie Schieffelin (270)	1978-82				-			1. Ale
10.	396	Melissa Dennett (270)	2002-06			Becky Hammon (1995-99) o	wns 10 care	er records at C	olorado State including most car	eer points
										pointo.

Becky Hammon (1995-99) owns 10 career records at Colorado State including most career points.



INDIVIDUAL SINGLE-SEASON RECORDS

POINTS

1.	824	Becky Hammon	1998-99
2.	704	Becky Hammon	1997-98
3.	618	Becky Hammon	1996-97
4.	594	Becky Hammon	1995-96
5.	586	Kathy Lightfoot	1981-82
6.	581	Teresa James	1993-94
7.	545	Katie Cronin	1997-98
8.	540	Dametra Johnson	1989-90
9.	535	Jodi Robers	1988-89
10.	532	Katie Cronin	1998-99

POINTS PER GAME


1.	23.47	Becky Hammon (704/30)	1997-98
2.	22.89	Becky Hammon (824/36)	1998-99
3.	22.07	Becky Hammon (618/28)	1996-97
4.	20.03	Teresa James (581/29)	1993-94
5.	19.29	Dametra Johnson (540/28)	1989-90
6.	19.16	Becky Hammon (594/31)	1995-96
7.	19.11	Jodi Robers (535/28)	1988-89
8.	18.31	Kathy Lightfoot (586/32)	1981-82
9.	18.19	Karen Hosek (473/26)	1983-84
10.	18.17	Katie Cronin (545/30)	1997-98

FIELD GOALS MADE

1.	261	Becky Hammon (526)	1998-99
2.	254	Kathy Lightfoot (484)	1981-82
3.	238	Becky Hammon (468)	1997-98
4.	219	Becky Hammon (476)	1996-97
	219	Teresa James (488)	1993-94
6.	216	Dametra Johnson (472)	1989-90
7.	211	Jodi Robers (345)	1988-89
8.	200	Becky Hammon (424)	1995-96
9.	195	Jane Lange (373)	1980-81
10.	194	Teresa James (442)	1995-96

FIELD GOAL ATTEMPTS

1.	526	Becky Hammon (261)	1998-99
2.	488	Teresa James (219)	1993-94
3.	484	Kathy Lightfoot (254)	1981-82
4.	476	Becky Hammon (219)	1996-97
5.	472	Dametra Johnson (216)	1989-90
6.	468	Becky Hammon (238)	1997-98
7.	442	Teresa James (194)	1995-96
8.	424	Becky Hammon (200)	1995-96
9.	413	Teresa James (177)	1994-95
10.	402	Jane Lange (155)	1982-83



9 862

10 857 Becky Hammon (188-218)

Angie Gorton (120-140)

FREE THROWS MADE

.608

.535

1

2 .594

3. .589

4. .549

5. .542

6. .541

7.

8. .535

9 532

10. .528

1

148 137 125 120 113 112 108 107 106	Becky Hammon (218) Becky Hammon (167) Teresa James (180) Karen Hosek (166) Angie Gorton (140) Katie Cronin (150) Jodi Robers (123) Katie Cronin (156) Dametra Johnson (153) Becky Hammon (131)	1998-99 1997-98 1993-94 1983-84 2001-02 1997-98 1988-89 1998-99 1989-90 1995-96	1. 2. 3. 4. 5. 6. 7. 8. 9. 10.	114 89 88 83 81 80 74 71 69 67	Becky Hammon (274) Kim Mestdagh (240) Becky Hammon (206) Becky Hammon (209) Kim Mestdagh (213) Becky Hammon (199) AJ Newton (193) Sara Hunter (183) Kim Mestdagh (211) Jacque Johnson (187)	199 200 199 201 201 199 201 201 200 201 199
		1000.00				
	137 125 120 113 112 108 107 106 THRC	148 Becký Hammon (167) 137 Teresa James (180) 125 Karen Hosek (166) 120 Angie Gorton (140) 113 Katie Cronin (150) 112 Jodi Robers (123) 108 Katie Cronin (155) 107 Dametra Johnson (153)	137 Teresa James (180) 1993-94 125 Karen Hosek (166) 1983-94 126 Karen Hosek (166) 1983-94 127 Joli Gorton (140) 2001-02 138 Katie Cronin (150) 1997-98 121 Jodi Robers (123) 1988-99 108 Katie Cronin (156) 1998-99 107 Dametra Johnson (153) 1989-90 106 Becky Hammon (131) 1995-96	148 Becky Hammon (167) 1997-98 1, 137 Tersea James (180) 1993-94 2, 125 Karen Hosek (166) 1983-84 3, 120 Angie Gorton (140) 2001-02 3, 13 Katie Cronin (150) 1997-98 5, 112 Jodi Robers (123) 1988-89 6, 108 Katie Cronin (155) 1989-90 7, 107 Dametra Johnson (153) 1989-90 8, 106 Becky Hammon (131) 1995-96 9, 107 Tametra Johnson (153) 1989-90 7, 108 Katie Cronin (156) 1998-90 8, 106 Becky Hammon (131) 1995-96 9, 107 Tametra Johnson (153) 1980-90 8, 108 Katie Cronin (150) 1987-90 1, 108 Terrowy S ATTEMPTED 10	148 Becky Hammon (167) 1997-98 1. 114 137 Teresa James (180) 1993-94 2. 89 125 Karen Hosek (166) 1983-84 3. 88 120 Angie Gorton (140) 2001-02 4. 83 113 Katie Cronin (150) 1997-98 5. 81 112 Jodi Robers (123) 1988-89 6. 80 108 Katie Cronin (155) 1988-99 6. 80 107 Dametra Johnson (153) 1989-90 8. 7. 106 Becky Hammon (131) 1995-96 9. 69 105 Teres AttremPTED 100. 67	137 Teresa James (180) 1993-94 1. 114 Betxy Hammon (274) 125 Karen Hosek (166) 1993-94 2. 89 Kim Mestdagh (240) 126 Angie Gorton (140) 2001-02 4. 83 Becky Hammon (206) 112 Jodi Robers (123) 1998-99 4. 83 Becky Hammon (209) 112 Jodi Robers (123) 1998-99 5. 81 Kim Mestdagh (213) 108 Katie Cronin (156) 1998-99 7. 74 AJ Newton (193) 106 Becky Hammon (131) 1995-99 8. 71 Sara Hunter (183) 106 Becky Hammon (131) 1995-99 6.9 Kim Mestdagh (211) 10. 67 Jacque Johnson (187) 1 Jacque Johnson (187)

E

1. 2. 3.	218 180 167	Becky Hammon (188) Teresa James (137) Becky Hammon (148)	1998-99 1993-94 1997-98	THF 1. 2.	274 240	INT FIELD GOAL A Becky Hammon (114) Kim Mestdach (89)	TTEMPTS 1998-99 2009-10	STE 1. 2	ALS 103 98	Kathy Lightfoot Becky Hammon
4. 5. 7. 8. 9. 10.	166 158 153 150 144 142 140 140	Karen Hosek (125) Heather Haanen (103) Dametra Johnson (107) Katie Cronin (113) Britney Minor (102) Melissa Dennett (102) Angie Gorton (120) Teresa James (101)	1983-84 1999-00 1989-90 1997-98 2008-09 2004-05 2001-02 1995-96	3. 4. 5. 6. 7. 8. 9.	213 211 209 206 199 193 191 187	Kim Mestdagh (81) Kim Mestdagh (69) Becky Hammon (83) Becky Hammon (88) Becky Hammon (80) AJ Newton (74) Kandy Beemer (65) Jacque Johnson (67)	2010-11 2011-12 1996-97 1995-96 1997-98 2013-14 2008-09 1999-00	4. 5. 6. 7. 8. 9.	98 97 89 77 73 72 70 68	Becky Hammon Angie Gorton Cynthia Salery Kim Mestdagh Mary Jo Berenato Becky Hammon Angie Gorton Mary Jo Berenato



THREE-POINT FG % (50 attempts)

1.	.455	Vanessa Espinoza (51-112)	2003-04
2.	.444	Vanessa Espinoza (40-90)	2005-06
3.	.440	Hayley Thompson (22-50)	2010-11
	.440	Elizabeth English (44-100)	1999-00
5.	.433	Shauna Stone (29-67)	1988-89
6.	.427	Becky Hammon (88-206)	1995-96
	.422	Brenda Brunner (27-64)	1993-94
8.	.416	Becky Hammon (114-274)	1998-99
9.	.415	Jackie Campbell (34-82)	2000-01
10.	.409	Ashley Augspurger(54-132)	2000-01

REBOUNDS

1.	278	Teresa James	1993-94
2.	273	Janie Schieffelin	1979-80
3.	272	Jane Lange	1982-83
4.	264	Janie Schieffelin	1978-79
5.	259	Katie Cronin	1998-99
6.	252	Jennifer Halbach	1986-87
7.	251	Melissa Dennett	2005-06
8.	249	Teresa James	1995-96
9.	248	Shannon Randles	1996-97
	248	Janie Schieffelin	1980-81

REBOUNDS PER GAME

1.	10.92	Janie Schieffelin (273/25)	1979-80
2.	10.15	Janie Schieffelin (264/26)	1978-79
3.	10.07	Jane Lange (272/27)	1982-83
4.	9.59	Teresa James (278/29)	1993-94
5.	9.19	Shannon Randles (248/27)	1996-97
6.	9.18	Cindy Wittebort (156/17)	1974-75
7.	9.00	Jennifer Halbach (252/28)	1986-87
8.	8.66	Melissa Dennett(251/29)	2005-06
9.	8.52	Diane Saba (179/21)	1983-84
10.	8.44	Sherry Neely (228/27)	1983-84

OFFENSIVE REBOUNDS

1.	101	Marilyn Moulton	2006-07
2.	92	Melissa Dennett	2005-06
	92	Shannon Randles	1996-97
4.	87	Teresa James	1993-94
5.	84	Lindsay Thomas	2003-04
6.	82	Lindsay Thomas	2004-05
7.	81	Amaka Uzomah	2008-09
8.	79	Melissa Dennett	2004-05
9.	78	Amaka Uzomah	2007-08
10.	75	Meghan Heimstra	2009-10

ASS	SISTS		
1.	174	Becky Hammon	1998-99
2.	161	Becky Hammon	1997-98
3.	158	Jasai Ferrucho	2003-04
4.	151	Deb Spickler	1981-82
5.	148	Gritt Ryder	2013-14
6.	143	Dee Dee Dominguez	1994-95
7.	136	Dee Dee Dominguez	1992-93
8.	132	Dee Dee Dominguez	1995-96
9.	126	Mary Jo Berenato	1985-86
10.	125	Angie Gorton	1999-00

BLOCKED SHOTS

1998-99 10.

2001-02

1998-99

2009-10 1995-96

1996-97

2010-11 1997-98

2013-14

2007-08

2011-12

1999-00

1.	55	Meghan Heimstra	2012-13
2.	50	Sam Martin	2013-14
3.	48	Teresa James	1992-93
4.	47	Teresa James	1993-94
5.	41	Sam Martin	2012-13
	41	Meghan Heimstra	2009-10
7.	39	Shannon Strecker	2002-03
8.	38	Melissa Dennett	2005-06
	38	Lindsay Thomas	2004-05
10.	36	Marilyn Moulton	2006-07
	36	Melissa Dennett	2003-04
STE	ALS		
1.	103	Kathy Lightfoot	1981-82
2	98	Becky Hammon	1998-99
	98	Becky Hammon	1997-98
4.	97	Angie Gorton	1999-00
5.		Cynthia Salery	1989-90
6.	77	Kim Mestdagh	2011-12
7.	73	Mary Jo Berenato	1984-85

1995-96 2000-01

1982-83

TEAM SINGLE-SEASON RECORDS



cks 13.

9.	2262 2248	2002-03 1995-96	8. 9.	.441 (705/1599) .436 (683/1568)	2003-04 1983-84		271 1	1		1	
10.	2207	2001-02	10.	.435 (817/1880)	2002-03		2				CAMPIONSHIPS
					NOF	1.0	1000	ALL.		84 9	Netter.
	ITS PER GAME	1007.00	FIELI	D-GOAL % DEFE .303 (344-1136)	1974-75	-				100	"AB VEGAS
1. 2.	80.87 (2426/30) 79.22 (2852/36)	1997-98 1998-99	2.	.324 (409-1263)	1975-76		1.1.1		14		
3.	78.68 (1967/25)	1979-80	3.	.363 (659-1817)	2012-13		ALC: N				and the second
4.	78.47 (2511/32)	1981-82	4.	.370 (673-1820)	1996-97					4	
5.	75.00 (2341/31)	1980-81	5. 6.	.375 (746-1990) .380 (632-1661)	2013-14 2011-12		101				
6. 7.	74.21 (2078/28) 72.52 (2248/31)	1996-97 1995-96	7.	.383 (631-1648)	2004-05	100			1	18. 1	CHAMPIONSHIPS
7. 8.	72.03 (2377/33)	2013-14		.383 (721-1881)	2000-01		1-10-4		4		
9.	71.69 (2294/32)	2000-01	9.	.387 (686-1771)	2001-02	1		111			
10.	71.36 (2355/33)	1999-00		.387 (739-1908)	1999-00	Me	ghan Heimstra led the l	Rams with 55	blocks		season team blocks /ith 140 in 2012-13.
			CDCC		-						
	RING DEFENSE	1071 75	1.	593 (834)	E 1998-99	1.	EE-POINT FIELD .388 (133-348)	GOAL % 2005-06	0FF 1.	439 (1346)	1998-99
1. 2.	49.06 (834/17) 59.35 (1009/17)	1974-75 1975-76	2.	510 (706)	2001-02	2.	.381 (169-443)	1995-96	2.	439 (1346) 438 (1259)	2008-09
3.	59.46 (1784/30)	2012-13	3.	509 (680)	2000-01	3.	.364 (289-793)	1998-99	3.	435 (1227)	2007-08
4.	60.10 (1803/30)	2011-12	4.	491 (694)	1997-97		.364 (181-497)	1996-97	4.	392 (1137)	2009-10
5.	60.32 (1870/31)	2001-02	5.	482 (707)	1999-00	5.	.363 (146-402)	2003-04	5.	390 (1225)	1999-00
6.	60.48 (1754/29)	2003-04	6. 7.	481 (724) 463 (683)	1981-82 1980-81	6.	.360 (223-619)	1997-98	6.	387 (1174)	1992-93
7.	60.50 (1648/28)	2004-05 2002-03	8.	452 (599)	2013-14	7. 8.	.359 (66-184) .346 (160-463)	1988-89 2007-08	7. 8.	376 (1139) 374 (1206)	2004-05 2000-01
8. 9.	61.12 (2078/34) 62.39 (2246/36)	2002-03	9.	450 (639)	2002-03	o. 9	.343 (213-621)	2007-08	о. 9.	362 (1077)	1991-92
10.	62.45 (2061/33)	2013-14	10.	424 (640)	1992-93	<i>v</i> .	.343 (239-697)	2000-01	10.	359 (1075)	2006-07
							(,			359 (1144)	2002-03
FIELI	D GOALS MADE		FREE	-THROW ATTEN		THR	EE-PT FG % DEF				
1.	1015 (2262)	1981-82	1.	834 (593)	1998-99	1.	.261 (108-414)	1996-97	ASS	ISTS	
2.	985 (2142)	1998-99	2. 3.	724 (481) 707 (482)	1981-82 1999-00	2.	.284 (154-543)	1997-98	1.	558	1998-99
3.	939 (1996)	1980-81 1997-98	4.	706 (510)	2001-02	3. 3.	.300 (160-533) .300 (150-500)	2004-05 1998-99	2.	535	2013-14
4. 5.	856 (1867) 840 (2012)	2013-14	5.	694 (491)	1997-97	э. 5.	.302 (196-649)	2013-14		535	1997-98
5. 6.	828 (1915)	1995-96	6.	683 (463)	1980-81	0.	.302 (141-467)	1995-96	4. 5.	529 492	2002-03
7.	817 (1880)	2002-03	7.	680 (509)	2000-01	7.	.305 (76-249)	1992-93	5. 6.	492	1995-96 1999-00
	817 (1885)	1999-00	8.	640 (424)	1992-93	8.	.306 (148-484)	1999-00	7.	454	2010-11
9.	816 (1947)	1979-80	9. 10.	639 (450)	2002-03 1995-96	9. 10	.308 (157-510)	2000-01	8.	441	2001-02
10.	776 (1801)	2000-01	10.	611 (423)	1990-90	10.	.313 (95-304)	1994-95		441	2000-01
	D-GOAL ATTEMP	re	FRFF	-THROW PERCE	NTAGE	RFR	OUNDS			441	1993-94
1.	2262 (1015)	1981-82	1.	.765 (371-488)	2005-06	1.	1346	1998-99			
2.	2142 (985)	1998-99	2.	.760 (399-535)	1988-89	2.	1295	1980-81		CKED SHOT	
3.	2012 (840)	2013-14	3.	.755 (452-599)	2013-14	3.	1272	2013-14	1.	140	2012-13
4.	1996 (939)	1980-81	4.	.749 (509-680)	2000-01	4.	1259	2008-09	2.	120 111	2013-14
5.											
0	1947 (816)	1979-80	5.	.748 (342-457)	2012-13	5.	1244	1996-97	3.		2011-12
6.	1915 (828)	1979-80 1995-96	5. 6.	.747 (419-561)	1993-94	6.	1241	1995-96	3. 5.	111 109	2011-12 1999-00 2004-05
7.	1915 (828) 1887 (762)	1979-80 1995-96 1982-83	5.	.747 (419-561) .746 (341-457)		6. 7.	1241 1227	1995-96 2007-08		111	1999-00
	1915 (828) 1887 (762) 1885 (817)	1979-80 1995-96	5. 6. 7. 8. 9.	.747 (419-561) .746 (341-457) .742 (343-462) .728 (386-530)	1993-94 2011-12 2010-11 1986-87	6.	1241	1995-96	5. 6. 7.	111 109 107 105	1999-00 2004-05 2000-01 2005-06
7. 8.	1915 (828) 1887 (762)	1979-80 1995-96 1982-83 1999-00	5. 6. 7. 8.	.747 (419-561) .746 (341-457) .742 (343-462)	1993-94 2011-12 2010-11	6. 7. 8.	1241 1227 1225	1995-96 2007-08 1999-00	5. 6. 7. 8.	111 109 107 105 101	1999-00 2004-05 2000-01 2005-06 1992-93
7. 8. 9.	1915 (828) 1887 (762) 1885 (817) 1880 (817)	1979-80 1995-96 1982-83 1999-00 2002-03	5. 6. 7. 8. 9. 10.	.747 (419-561) .746 (341-457) .742 (343-462) .728 (386-530) .722 (510-706)	1993-94 2011-12 2010-11 1986-87 2001-02	6. 7. 8. 9.	1241 1227 1225 1221	1995-96 2007-08 1999-00 1979-80	5. 6. 7. 8. 9.	111 109 107 105 101 96	1999-00 2004-05 2000-01 2005-06 1992-93 1996-97
7. 8. 9.	1915 (828) 1887 (762) 1885 (817) 1880 (817)	1979-80 1995-96 1982-83 1999-00 2002-03	5. 6. 7. 8. 9. 10.	.747 (419-561) .746 (341-457) .742 (343-462) .728 (386-530)	1993-94 2011-12 2010-11 1986-87 2001-02	6. 7. 8. 9. 10.	1241 1227 1225 1221 1206 OUNDS PER GAI	1995-96 2007-08 1999-00 1979-80 2000-01	5. 6. 7. 8.	111 109 107 105 101	1999-00 2004-05 2000-01 2005-06 1992-93
7. 8. 9.	1915 (828) 1887 (762) 1885 (817) 1880 (817)	1979-80 1995-96 1982-83 1999-00 2002-03	5. 6. 7. 8. 9. 10. THRI 1.	.747 (419-561) .746 (341-457) .742 (343-462) .728 (386-530) .722 (510-706) EE-POINT FGS N 289 (793)	1993-94 2011-12 2010-11 1986-87 2001-02 IADE 1998-99	6. 7. 8. 9. 10. REB 1.	1241 1227 1225 1221 1206 OUNDS PER GAI 55.7 (1059/19)	1995-96 2007-08 1999-00 1979-80 2000-01 ME 1976-77	5. 6. 7. 8. 9. 10.	111 109 107 105 101 96 95	1999-00 2004-05 2000-01 2005-06 1992-93 1996-97
7. 8. 9.	1915 (828) 1887 (762) 1885 (817) 1880 (817)	1979-80 1995-96 1982-83 1999-00 2002-03	5. 6. 7. 8. 9. 10. THRI 1. 2.	.747 (419-561) .746 (341-457) .742 (343-462) .728 (386-530) .722 (510-706) EE-POINT FGS N 289 (793) 245 (770)	1993-94 2011-12 2010-11 1986-87 2001-02 IADE 1998-99 2013-14	6. 7. 8. 9. 10. REB 1. 2.	1241 1227 1225 1221 1206 OUNDS PER GAI 55.7 (1059/19) 54.0 (918/17)	1995-96 2007-08 1999-00 1979-80 2000-01 ME 1976-77 1974-75	5. 6. 7. 8. 9. 10.	111 109 107 105 101 96 95 ALS	1999-00 2004-05 2000-01 2005-06 1992-93 1996-97 2003-04
7. 8. 9.	1915 (828) 1887 (762) 1885 (817) 1880 (817)	1979-80 1995-96 1982-83 1999-00 2002-03	5. 6. 7. 8. 9. 10. THRI 1. 2. 3.	.747 (419-561) .746 (341-457) .742 (343-462) .728 (386-530) .722 (510-706) EE-POINT FGS N 289 (793) 245 (770) 239 (697)	1993-94 2011-12 2010-11 1986-87 2001-02 IADE 1998-99 2013-14 1999-00	6. 7. 8. 9. 10. REB 1. 2. 3.	1241 1227 1225 1221 1220 OUNDS PER GAI 55.7 (1059/19) 54.0 (918/17) 51.4 (874/17)	1995-96 2007-08 1999-00 1979-80 2000-01 ME 1976-77 1974-75 1975-76	5. 6. 7. 8. 9. 10.	111 109 107 105 101 96 95	1999-00 2004-05 2000-01 2005-06 1992-93 1996-97
7. 8. 9.	1915 (828) 1887 (762) 1885 (817) 1880 (817)	1979-80 1995-96 1982-83 1999-00 2002-03	5. 6. 7. 8. 9. 10. THRI 1. 2. 3. 4.	.747 (419-561) .746 (341-457) .742 (343-462) .728 (386-530) .722 (510-706) EE-POINT FGS N 289 (793) 245 (770) 239 (697) 233 (660)	1993-94 2011-12 2010-11 1986-87 2001-02 IADE 1998-99 2013-14 1999-00 2000-01	6. 7. 8. 9. 10. REB 1. 2.	1241 1227 1225 1221 1206 OUNDS PER GAI 55.7 (1059/19) 54.0 (918/17)	1995-96 2007-08 1999-00 1979-80 2000-01 ME 1976-77 1974-75	5. 6. 7. 8. 9. 10. STE 1. 2. 3.	111 109 107 105 101 96 95 ALS 389 386 354	1999-00 2004-05 2000-01 2005-06 1992-93 1996-97 2003-04 1981-82 1998-99 1999-00
7. 8. 9.	1915 (828) 1887 (762) 1885 (817) 1880 (817)	1979-80 1995-96 1982-83 1999-00 2002-03	5. 6. 7. 8. 9. 10. THRI 1. 2. 3. 4. 5.	.747 (419-561) .746 (341-457) .742 (343-462) .728 (386-530) .722 (510-706) EE-POINT FGS N 289 (793) 245 (770) 239 (697) 233 (660) 223 (619)	1993-94 2011-12 2010-11 1986-87 2001-02 IADE 1998-99 2013-14 1999-00 2000-01 1997-98	6. 7. 8. 9. 10. REB 1. 2. 3. 4.	1241 1227 1225 1221 1206 OUNDS PER GAI 55.7 (1059/19) 54.0 (918/17) 51.4 (874/17) 48.8 (1221/25)	1995-96 2007-08 1999-00 1979-80 2000-01 ME 1976-77 1974-75 1975-76 1975-76 1979-80	5. 6. 7. 8. 9. 10. STE 1. 2. 3. 4.	111 109 107 105 101 96 95 ALS 389 386 354 351	1999-00 2004-05 2000-01 2005-06 1992-93 1996-97 2003-04 1981-82 1998-99 1999-00 1997-98
7. 8. 9.	1915 (828) 1887 (762) 1885 (817) 1880 (817)	1979-80 1995-96 1982-83 1999-00 2002-03	5. 6. 7. 8. 9. 10. THRI 1. 2. 3. 4. 5. 6. 7.	.747 (419-561) .746 (341-457) .742 (343-462) .728 (386-530) .722 (510-706) EE-POINT FGS N 289 (793) 245 (770) 239 (697) 233 (660)	1993-94 2011-12 2010-11 1986-87 2001-02 IADE 1998-99 2013-14 1999-00 2000-01 1997-98 2001-02 2009-10	6. 7. 8. 9. 10. REB 1. 2. 3. 4. 5. 6. 7.	1241 1227 1225 1221 1206 55.7 (1059/19) 54.0 (918/17) 54.4 (874/17) 48.8 (1221/25) 44.4 (1244/28) 43.8 (1139/26) 43.6 (829/19)	1995-96 2007-08 1999-00 1979-80 2000-01 ME 1976-77 1974-75 1975-76 1979-80 1996-97 1978-79 1977-78	5. 6. 7. 8. 9. 10. STE 1. 2. 3. 4. 5.	111 109 107 105 101 96 95 ALS 389 386 354 354 351 330	1999-00 2004-05 2000-01 2005-06 1992-93 1996-97 2003-04 1981-82 1998-99 1998-99 1999-00 1997-98 1995-96
7. 8. 9.	1915 (828) 1887 (762) 1885 (817) 1880 (817)	1979-80 1995-96 1982-83 1999-00 2002-03	5. 6. 7. 8. 9. 10. THRI 1. 2. 3. 4. 5. 6. 7. 8.	747 (419-561) 746 (341-457) 742 (343-462) 728 (386-530) 722 (510-706) EE-POINT FGS N 289 (793) 245 (770) 233 (660) 233 (660) 213 (621) 183 (581) 183 (497)	1993-94 2011-12 2010-11 1986-87 2001-02 IADE 1998-99 2013-14 1999-00 2000-01 1997-98 2001-02 2009-10 1996-97	6. 7. 8. 9. 10. REB 1. 2. 3. 4. 5. 6. 7. 8.	1241 1227 1225 1221 1206 OUNDS PER GAI 55.7 (1059/19) 54.0 (918/7) 51.4 (874/17) 48.8 (1221/25) 44.4 (1244/28) 43.8 (1139/26) 43.6 (829/19) 43.5 (1174/27)	1995-96 2007-08 1999-00 1979-80 2000-01 ME 1976-77 1975-76 1975-76 1979-80 1996-97 1978-79 1977-78 1992-93	5. 6. 7. 8. 9. 10. STE 1. 2. 3. 4. 5. 6.	111 109 107 105 101 95 ALS 389 386 354 354 351 330 329	1999-00 2004-05 2000-01 2005-06 1992-93 1996-97 2003-04 1981-82 1998-99 1999-00 1997-98 1995-96 1982-83
7. 8. 9.	1915 (828) 1887 (762) 1885 (817) 1880 (817)	1979-80 1995-96 1982-83 1999-00 2002-03	5. 6. 7. 8. 9. 10. THRI 1. 2. 3. 4. 5. 6. 7. 8. 9.	747 (419-561) 746 (341-457) 742 (343-462) 728 (386-530) 722 (510-706) EE-POINT FGS N 289 (793) 245 (770) 239 (697) 233 (660) 223 (619) 213 (621) 183 (581) 181 (497) 178 (568)	1993-94 2011-12 2010-11 1986-87 2001-02 IADE 1998-99 2013-14 1999-00 2000-01 1997-98 2001-02 2009-10 1996-97 2002-03	6. 7. 8. 9. 10. REB 1. 2. 3. 4. 5. 6. 7. 8. 9.	1241 1227 1225 1221 1206 OUNDS PER GAI 55.7 (1059/19) 54.0 (918/17) 48.8 (1221/25) 44.4 (1244/28) 43.8 (1139/26) 43.5 (1174/27) 43.5 (1174/27) 42.2 (1139/27)	1995-96 2007-08 1999-00 1979-80 2000-01 ME 1976-77 1974-75 1975-76 1975-76 1975-76 1976-77 1977-78 1992-93 1990-91	5. 6. 7. 8. 9. 10. STE 1. 2. 3. 4. 5.	111 109 107 105 101 96 95 ALS 389 386 354 354 351 330	1999-00 2004-05 2000-01 2005-06 1992-93 1996-97 2003-04 1981-82 1998-99 1998-99 1999-00 1997-98 1995-96
7. 8. 9.	1915 (828) 1887 (762) 1885 (817) 1880 (817)	1979-80 1995-96 1982-83 1999-00 2002-03	5. 6. 7. 8. 9. 10. THRI 1. 2. 3. 4. 5. 6. 7. 8.	747 (419-561) 746 (341-457) 742 (343-462) 728 (386-530) 722 (510-706) EE-POINT FGS N 289 (793) 245 (770) 233 (660) 233 (660) 213 (621) 183 (581) 183 (497)	1993-94 2011-12 2010-11 1986-87 2001-02 IADE 1998-99 2013-14 1999-00 2000-01 1997-98 2001-02 2009-10 1996-97	6. 7. 8. 9. 10. REB 1. 2. 3. 4. 5. 6. 7. 8.	1241 1227 1225 1221 1206 OUNDS PER GAI 55.7 (1059/19) 54.0 (918/7) 51.4 (874/17) 48.8 (1221/25) 44.4 (1244/28) 43.8 (1139/26) 43.6 (829/19) 43.5 (1174/27)	1995-96 2007-08 1999-00 1979-80 2000-01 ME 1976-77 1975-76 1975-76 1979-80 1996-97 1978-79 1977-78 1992-93	5. 6. 7. 8. 9. 10. STE 1. 2. 3. 4. 5. 6. 7.	111 109 107 105 101 96 95 ALS 389 386 354 351 351 329 301 296 291	1999-00 2004-05 2000-01 2005-06 1992-93 1996-97 2003-04 1998-99 1998-99 1999-00 1997-98 1995-96 1982-83 1984-85 2002-03 1983-90
7. 8. 9.	1915 (828) 1887 (762) 1885 (817) 1880 (817)	1979-80 1995-96 1982-83 1999-00 2002-03	5. 6. 7. 8. 9. 10. THRI 1. 2. 3. 4. 5. 6. 7. 8. 9. 10.	747 (419-561) 746 (341-457) 742 (343-462) 728 (386-530) 722 (510-706) EE-POINT FGS N 289 (793) 245 (770) 239 (667) 233 (660) 213 (667) 213 (661) 213 (621) 183 (581) 181 (497) 178 (568) 177 (545)	1993-94 2011-12 2010-11 1986-87 2001-02 IADE 1998-99 2013-14 1997-98 2009-10 1997-98 2009-10 1996-97 2002-03 2008-09	6. 7. 8. 9. 10. REB 1. 2. 3. 4. 5. 6. 7. 8. 9. 10.	1241 1227 1225 1221 1206 55.7 (1059/19) 54.0 (918/17) 54.4 (874/17) 48.8 (1221/25) 44.4 (1244/28) 43.6 (829/19) 43.6 (829/19) 43.6 (819/19) 43.6 (819/19) 43.6 (819/19) 43.6 (819/19) 43.6 (819/19) 43.6 (819/19) 43.6 (819/19) 43.6 (819/19) 43.6 (1139/27)	1995-96 2007-08 1999-00 1979-80 2000-01 WE 1976-77 1974-75 1975-76 1976-76 1979-80 1996-97 1979-80 1996-97 1977-78 1992-93 1990-91 1994-95	5. 6. 7. 8. 9. 10. STE 1. 2. 3. 4. 5. 6. 7. 8.	111 109 107 105 101 95 ALS 389 386 354 354 330 329 301 2296	1999-00 2004-05 2000-01 2005-06 1992-93 1996-97 2003-04 1998-99 1998-99 1999-00 1997-98 1995-96 1982-83 1984-85 2002-03
7. 8. 9.	1915 (828) 1887 (762) 1885 (817) 1880 (817)	1979-80 1995-96 1982-83 1999-00 2002-03	5. 6. 7. 8. 9. 10. THRI 1. 2. 3. 4. 5. 6. 7. 8. 9. 10. THRI	747 (419-561) 746 (341-457) 742 (343-462) 728 (386-530) 722 (510-706) EE-POINT FGS N 289 (793) 245 (770) 233 (660) 213 (660) 213 (661) 213 (621) 188 (581) 181 (497) 178 (568) 177 (545) EE-PT FGS ATTEN	1993-94 2011-12 2010-11 1986-87 2001-02 IADE 1998-99 2013-14 1999-00 2000-01 1997-98 2001-02 2009-10 1996-97 2002-03 2008-09 IPTED	6. 7. 8. 9. 10. REB 1. 2. 3. 4. 5. 6. 7. 8. 9. 10. REB	1241 1227 1225 1221 1206 OUNDS PER GAI 55.7 (1059/19) 54.0 (918/17) 51.4 (874/17) 51.4 (874/17) 48.8 (1221/25) 44.4 (1244/28) 43.6 (129/19) 43.5 (1174/27) 42.2 (1139/27) 42.0 (1133/27) OUND DEFENSE	1995-96 2007-08 1999-00 1979-80 2000-01 ME 1976-77 1974-75 1975-76 1975-76 1979-80 1996-97 1978-79 1996-97 1977-78 1992-93 1990-91 1994-95	5. 6. 7. 8. 9. 10. STE 1. 2. 3. 4. 5. 6. 7. 8.	111 109 107 105 101 96 95 ALS 389 386 354 351 351 329 301 296 291	1999-00 2004-05 2000-01 2005-06 1992-93 1996-97 2003-04 1998-99 1998-99 1999-00 1997-98 1995-96 1982-83 1984-85 2002-03 1983-90
7. 8. 9.	1915 (828) 1887 (762) 1885 (817) 1880 (817)	1979-80 1995-96 1982-83 1999-00 2002-03	5. 6. 7. 8. 9. 10. THRI 1. 2. 3. 4. 5. 6. 7. 8. 9. 10.	747 (419-561) 746 (341-457) 742 (343-462) 728 (386-530) 722 (510-706) EE-POINT FGS N 289 (793) 245 (770) 239 (667) 233 (660) 213 (667) 213 (661) 213 (621) 183 (581) 181 (497) 178 (568) 177 (545)	1993-94 2011-12 2010-11 1986-87 2001-02 IADE 1998-99 2013-14 1997-98 2009-10 1997-98 2009-10 1996-97 2002-03 2008-09	6. 7. 8. 9. 10. REB 1. 2. 3. 4. 5. 6. 7. 8. 9. 10. REB 1.	1241 1227 1225 1221 1206 OUNDS PER GAI 55.7 (1059/19) 54.0 (918/17) 51.4 (874/17) 48.8 (1221/25) 44.4 (1244/28) 43.8 (1139/26) 43.5 (1174/27) 42.2 (1139/27) 42.0 (1133/27) OUND DEFENSE 30.6 (858/28)	1995-96 2007-08 1999-00 1979-80 2000-01 ME 1976-77 1974-75 1975-76 1977-76 1979-80 1976-77 1978-79 1976-77 1978-79 1976-73 1980-91 1984-95	5. 6. 7. 8. 9. 10. STE 1. 2. 3. 4. 5. 6. 7. 8.	111 109 107 105 101 96 95 ALS 389 386 354 351 351 329 301 296 291	1999-00 2004-05 2000-01 2005-06 1992-93 1996-97 2003-04 1998-99 1998-99 1999-00 1997-98 1995-96 1982-83 1984-85 2002-03 1983-90
7. 8. 9.	1915 (828) 1887 (762) 1885 (817) 1880 (817)	1979-80 1995-96 1982-83 1999-00 2002-03	5. 6. 7. 8. 9. 10. THRI 1. 2. 3. 4. 5. 6. 7. 8. 9. 10. THRI 1. 2. 3. 3.	747 (419-661) 746 (341-457) 742 (343-462) 728 (386-530) 722 (510-706) EE-POINT FGS N 289 (793) 245 (770) 239 (607) 233 (660) 223 (619) 213 (621) 183 (581) 181 (497) 178 (568) 177 (545) EE-PT FGS ATTEN 793 (289)	1993-94 2010-11 1986-87 2001-02 IADE 1998-99 2013-14 1999-90 2000-01 1997-92 2009-10 1996-97 2002-03 2008-09 IPTED 1998-99 2013-14 1999-90	6. 7. 8. 9. 10. REB 1. 2. 3. 4. 5. 6. 7. 8. 9. 10. REB 1. 2.	1241 1227 1225 1221 1206 55.7 (1059/19) 54.0 (918/17) 54.4 (874/17) 54.4 (874/17) 48.8 (1221/25) 44.4 (1244/28) 43.6 (829/19) 43.6 (829/19) 43.6 (1139/27) 42.0 (1139/27) 42.0 (1139/27) 0UND DEFENSE 30.6 (858/28) 32.0 (859/28)	1995-96 2007-08 1999-00 1979-80 2000-01 1976-77 1974-75 1976-76 1976-77 1978-79 1978-79 1996-97 1978-78 1992-93 1990-91 1994-95	5. 6. 7. 8. 9. 10. STE 1. 2. 3. 4. 5. 6. 7. 8.	111 109 107 105 101 96 95 ALS 389 386 354 351 351 329 301 296 291	1999-00 2004-05 2000-01 2005-06 1992-93 1996-97 2003-04 1998-99 1998-99 1999-00 1997-98 1995-96 1982-83 1984-85 2002-03 1983-90
7. 8. 9.	1915 (828) 1887 (762) 1885 (817) 1880 (817)	1979-80 1995-96 1982-83 1999-00 2002-03	5. 6. 7. 8. 9. 10. THRI 1. 2. 3. 4. 5. 6. 7. 8. 9. 10. THRI 1. 2. 3. 4. 5. 4. 3. 4.	747 (419-561) 746 (341-457) 728 (343-462) 728 (386-530) 722 (510-706) EE-POINT FGS N 289 (793) 245 (770) 233 (660) 223 (660) 223 (660) 223 (6619) 223 (6619) 223 (6619) 223 (658) 181 (497) 177 (545) EE-PT FGS ATTEIN 793 (289) 770 (245) 660 (233)	1993-94 2010-11 2010-11 1986-87 2001-02 IADE 1998-99 2013-14 1999-00 2000-01 1996-97 2002-03 2009-10 1996-97 2002-03 2008-09 IPTED 1988-99 2013-14 1999-00 2013-14	6. 7. 8. 9. 10. REB 1. 2. 3. 4. 5. 6. 7. 8. 9. 10. REB 1. 2. 3. 4. 5. 3. 4. 3. 4.	1241 1227 1225 1221 1206 OUNDS PER GAI 55.7 (1059/19) 54.0 (918/17) 54.4 (874/17) 48.8 (1221/25) 44.4 (1244/28) 43.6 (829/19) 43.5 (829/19) 43.5 (1174/27) 42.2 (1139/27) 42.0 (1133/27) OUND DEFENSE 30.6 (858/28) 32.0 (897/28) 32.2 (901/28) 33.7 (1011/30)	1995-96 2007-08 1999-00 1979-80 2000-01 1976-77 1974-75 1975-76 1976-77 1974-75 1975-70 1996-97 1978-70 1996-97 1978-78 1992-93 1994-95	5. 6. 7. 8. 9. 10. STE 1. 2. 3. 4. 5. 6. 7. 8.	111 109 107 105 101 96 95 ALS 389 386 354 351 351 329 301 296 291	1999-00 2004-05 2000-01 2005-06 1992-93 1996-97 2003-04 1998-99 1998-99 1999-00 1997-98 1995-96 1982-83 1984-85 2002-03 1983-90
7. 8. 9.	1915 (828) 1887 (762) 1885 (817) 1880 (817)	1979-80 1995-96 1982-83 1999-00 2002-03	5. 6. 7. 8. 9. 10. THRI 1. 2. 3. 4. 5. 6. 7. 8. 9. 10. THRI 1. 2. 3. 4. 5.	747 (419-561) 746 (341-457) 742 (343-462) 728 (386-530) 722 (510-706) EE-POINT FGS N 289 (793) 245 (770) 233 (660) 233 (660) 213 (621) 183 (581) 181 (497) 178 (568) 177 (545) EE-PT FGS ATTEN 793 (289) 7770 (245) 697 (233) 660 (233) 621 (213)	1993-94 2011-12 2010-11 1986-87 2001-02 IADE 1998-99 2013-14 1997-98 2001-02 2009-01 1997-98 2001-02 2009-10 1998-99 2013-14 1999-00 2001-02	6. 7. 8. 9. 10. REB 1. 2. 3. 4. 5. 6. 7. 8. 9. 10. REB 1. 2. 3. 4. 5.	1241 1227 1225 1221 1206 OUNDS PER GAI 55.7 (1059/19) 54.0 (918/17) 51.4 (874/17) 44.8 (1221/25) 44.4 (1244/28) 43.8 (1221/25) 44.4 (1244/28) 43.6 (829/19) 43.5 (1174/27) 42.2 (1139/27) 42.0 (1133/27) OUND DEFENSE 30.6 (858/28) 32.0 (957/28) 32.2 (901/28) 33.7 (1011/30) 34.2 (1027/30)	1995-96 2007-08 1999-00 1979-80 2000-01 1978-80 2000-01 1978-80 1976-77 1978-79 1975-76 1975-76 1975-76 1975-78 1992-93 1990-91 1994-95 1987-88 1986-87 1988-89 2011-12 2010-11	5. 6. 7. 8. 9. 10. STE 1. 2. 3. 4. 5. 6. 7. 8.	111 109 107 105 101 96 95 ALS 389 386 354 351 351 329 301 296 291	1999-00 2004-05 2000-01 2005-06 1992-93 1996-97 2003-04 1998-99 1998-99 1999-00 1997-98 1995-96 1982-83 1984-85 2002-03 1983-90
7. 8. 9.	1915 (828) 1887 (762) 1885 (817) 1880 (817)	1979-80 1995-96 1982-83 1999-00 2002-03	5. 6. 7. 8. 9. 10. THRI 1. 2. 3. 4. 5. 6. 7. 8. 9. 10. THRI 1. 2. 3. 4. 5. 6. 7. 8. 9. 10.	747 (419-561) 746 (341-457) 742 (343-462) 728 (386-530) 722 (510-706) EE-POINT FGS N 289 (793) 245 (770) 233 (660) 223 (660) 223 (661) 223 (661) 223 (661) 223 (651) 181 (497) 178 (568) 177 (545) EE-PT FGS ATTEIN 793 (289) 770 (245) 697 (239) 660 (233) 621 (213) 619 (223)	1993-94 2011-12 2010-11 1986-87 2001-02 IADE 1998-99 2013-14 1999-00 2000-01 2009-01 1996-97 2002-03 2008-09 IPTED 1998-99 2013-14 1999-90 2013-14 1999-90 2013-14	6. 7. 8. 9. 10. REB 1. 2. 3. 4. 5. 6. 7. 8. 9. 10. REB 1. 2. 3. 4. 5. 6. 7. 8. 9. 10.	1241 1227 1225 1221 1206 OUNDS PER GAI 55.7 (1059/19) 54.0 (918/17) 51.4 (874/17) 48.8 (1221/25) 44.4 (1244/28) 43.8 (1139/26) 43.5 (1174/27) 42.2 (1139/27) 42.0 (1133/27) OUND DEFENSE 30.6 (858/28) 32.0 (897/28) 32.2 (901/28) 33.7 (1011/30) 34.2 (1027/30) 34.3 (994/29)	1995-96 2007-08 1999-00 1979-80 2000-01 ME 1976-77 1974-75 1975-76 1979-80 1976-77 1978-79 1976-77 1978-79 1976-77 1978-79 1976-73 1990-91 1994-95	5. 6. 7. 8. 9. 10. STE 1. 2. 3. 4. 5. 6. 7. 8.	111 109 107 105 101 96 95 ALS 389 386 354 351 351 329 301 296 291	1999-00 2004-05 2000-01 2005-06 1992-93 1996-97 2003-04 1998-99 1998-99 1999-00 1997-98 1995-96 1982-83 1984-85 2002-03 1983-90
7. 8. 9.	1915 (828) 1887 (762) 1885 (817) 1880 (817)	1979-80 1995-96 1982-83 1999-00 2002-03	5. 6. 7. 8. 9. 10. THRI 1. 2. 3. 4. 5. 6. 7. 8. 9. 10. THRI 1. 2. 3. 4. 5. 6. 7. 8. 9. 7.	747 (419-561) 746 (341-457) 742 (343-462) 728 (386-530) 722 (510-706) EE-POINT FGS IV 289 (973) 245 (770) 233 (660) 233 (660) 233 (660) 233 (661) 213 (621) 183 (581) 181 (497) 178 (568) 177 (545) EE-PT FGS ATTEN 793 (289) 770 (245) 697 (239) 661 (233) 621 (213) 619 (223) 581 (163)	1993-94 2011-12 2010-11 1986-87 2010-02 IADE 1998-99 2013-14 1999-00 2000-01 1996-99 2009-10 1996-99 2013-14 1999-00 2008-09 IPTED 2008-09 2013-14 1999-99 2013-14	6. 7. 8. 9. 10. REB 1. 2. 3. 4. 5. 6. 7. 8. 9. 10. REB 1. 2. 3. 4. 5. 6. 7. 8. 9. 10.	1241 1227 1225 1221 1206 55.7 (1059/19) 54.0 (918/17) 54.4 (874/17) 48.8 (1221/25) 44.4 (1244/28) 43.6 (829/19) 43.6 (829/19) 43.6 (859/28) 30.6 (858/28) 30.6 (858/28) 30.6 (858/28) 32.0 (997/28) 32.2 (901/28) 33.7 (1011/30) 34.2 (1027/30) 34.8 (974/28)	1955-96 2007-08 1999-00 1979-80 2000-01 1977-80 2000-01 1976-77 1977-75 1975-76 1976-77 1978-79 1978-79 1996-97 1978-78 1992-93 1990-91 1994-95 1987-88 1986-87 1988-89 2011-12 2010-11 2003-04 2004-05	5. 6. 7. 8. 9. 10. STE 1. 2. 3. 4. 5. 6. 7. 8.	111 109 107 105 101 96 95 ALS 389 386 354 351 351 329 301 296 291	1999-00 2004-05 2000-01 2005-06 1992-93 1996-97 2003-04 1998-99 1998-99 1999-00 1997-98 1995-96 1982-83 1984-85 2002-03 1983-90
7. 8. 9. 10.	1915 (828) 1887 (762) 1885 (817) 1880 (817) 1880 (817) 1867 (856)	1979-96 1995-96 1982-83 1999-00 2002-03 1997-98	5. 6. 7. 8. 9. 10. THRI 1. 2. 3. 4. 5. 6. 7. 8. 9. 10. THRI 1. 2. 3. 4. 5. 6. 7. 8. 9. 10.	747 (419-561) 746 (341-457) 742 (343-462) 728 (386-530) 722 (510-706) EE-POINT FGS N 289 (793) 245 (770) 233 (660) 213 (660) 213 (661) 213 (661) 213 (651) 181 (497) 178 (568) 177 (545) EE-PT FGS ATTEN 793 (289) 770 (245) 697 (239) 660 (233) 619 (223) 619 (223) 581 (183) 568 (178)	1993-94 2011-12 2010-11 1986-87 2001-02 IADE 1998-09 2013-14 1999-00 2000-01 1997-98 2001-02 2009-10 1996-99 2013-04 1998-99 2013-04 1999-99 2013-04 1999-99 2013-04 1999-99 2013-04 1999-99 2019-04 2000-01 2000-01 2000-01 2002-03	6. 7. 8. 9. 10. REB 1. 2. 3. 4. 5. 6. 7. 8. 9. 10. REB 1. 2. 3. 4. 5. 6. 7. 8. 9. 10.	1241 1227 1225 1221 1206 OUNDS PER GAI 55.7 (1059/19) 54.0 (918/17) 51.4 (874/17) 51.4 (874/17) 44.8 (1221/25) 44.4 (1244/28) 43.5 (1174/27) 42.5 (1174/27) 42.6 (1133/27) OUND DEFENSE 30.6 (858/28) 32.0 (897/28) 32.2 (901/28) 33.7 (1011/30) 34.3 (994/29) 34.8 (974/28) 35.0 (1190/34)	1995-96 2007-08 1999-00 1979-80 2000-01 ME 1976-77 1976-77 1976-77 1976-77 1978-79 1996-97 1976-78 1992-93 1990-91 1994-95 1987-88 1986-87 1988-89 2011-11 2003-04 2002-03	5. 6. 7. 8. 9. 10. STE 1. 2. 3. 4. 5. 6. 7. 8.	111 109 107 105 101 96 95 ALS 389 386 354 351 351 329 301 296 291	1999-00 2004-05 2000-01 2005-06 1992-93 1996-97 2003-04 1998-99 1998-99 1999-00 1997-98 1995-96 1982-83 1984-85 2002-03 1983-90
7. 8. 9. 10.	1915 (828) 1887 (762) 1885 (817) 1880 (817)	1979-96 1982-83 1999-00 2002-03 1997-98	5. 6. 7. 8. 9. 10. THRI 1. 2. 3. 4. 5. 6. 7. 8. 9. 10. THRI 1. 2. 3. 4. 5. 6. 7. 8. 9. 10.	747 (419-561) 746 (341-457) 742 (343-462) 728 (386-530) 722 (510-706) EE-POINT FGS IV 289 (973) 245 (770) 233 (660) 233 (660) 233 (660) 233 (661) 213 (621) 183 (581) 181 (497) 178 (568) 177 (545) EE-PT FGS ATTEN 793 (289) 770 (245) 697 (239) 661 (233) 621 (213) 619 (223) 581 (163)	1993-94 2011-12 2010-11 1986-87 2010-02 IADE 1998-99 2013-14 1999-00 2000-01 1996-99 2009-10 1996-99 2013-14 1999-00 2008-09 IPTED 2008-09 2013-14 1999-99 2013-14	6. 7. 8. 9. 10. REB 1. 2. 3. 4. 5. 6. 7. 8. 9. 10. REB 1. 2. 3. 4. 5. 6. 7. 8. 9. 10.	1241 1227 1225 1221 1206 55.7 (1059/19) 54.0 (918/17) 54.4 (874/17) 48.8 (1221/25) 44.4 (1244/28) 43.6 (829/19) 43.6 (829/19) 43.6 (859/28) 30.6 (858/28) 30.6 (858/28) 30.6 (858/28) 32.0 (997/28) 32.2 (901/28) 33.7 (1011/30) 34.2 (1027/30) 34.8 (974/28)	1955-96 2007-08 1999-00 1979-80 2000-01 1977-80 2000-01 1976-77 1977-75 1975-76 1976-77 1978-79 1978-79 1996-97 1978-78 1992-93 1990-91 1994-95 1987-88 1986-87 1988-89 2011-12 2010-11 2003-04 2004-05	5. 6. 7. 8. 9. 10. STE 1. 2. 3. 4. 5. 6. 7. 8.	111 109 107 105 101 96 95 ALS 389 386 354 351 351 329 301 296 291	1999-00 2004-05 2000-01 2005-06 1992-93 1996-97 2003-04 1998-99 1998-99 1999-00 1997-98 1995-96 1982-83 1984-85 2002-03 1983-90

FIELD-GOAL PERCENTAGE .470 (939/1996)

.460 (985/2142)

.458 (856/1867)

.455 (652/1433)

.451 (696/1544)

.449 (1015/2262)

.447 (666/1491)

.441 (705/1599)

1980-81

1998-99

1997-98

1986-87

1988-89

1981-82

1987-88

2003-04

1998-99 1.

1981-82 3.

1997-98

2013-14 4.

1999-00 6.

1980-81 7.

2000-01

2002-03 9.

2.

5.

8.

2005-06 team set a school record for three-point percentage.

POINTS

1.

2. 2511

3.

4 2377

5. 2355

6. 2341

7.

8. 2262

2852

2426

2294

R	<u>ы</u>	NDIVIDUAL SINGLE-GAME RECORDS					
PO	INTS						
1. 2.	45 42	Kathy Lightfoot vs. Southern Colorado Becky Hammon at UNLV	Jan. 5, 1982 Feb. 25, 1999				
۷.	42	Becky Hammon vs. San Jose State	Feb. 20, 1997			1 Alexandre	
4.	41	Sara Hunter vs. San Francisco (30T)	Nov. 13, 2007				
5.	40	Teresa James vs. BYU (20T)	Feb. 12, 1994	16			
FIE	LD GO	ALS MADE					
1.	21	Kathy Lightfoot vs. Southern Colorado (26)	Jan. 5, 1982	8			
2. 3.	17 15	Jane Lange at Utah State (23) Becky Hammon at Hawai'i (23)	Feb. 21, 1983 Feb. 15, 1997	19		E S O REDORADO	
4.	14	Sara Hunter vs. San Francisco (35)	Nov. 13, 2007	25		S/ / Withthe	
	14	Melissa Dennett at UNLV (17)	Jan. 22, 2004				11.12
	14 14	Becky Hammon at BYU (20) Becky Hammon vs. San Jose State (27)	Feb. 12, 1998 Feb. 20, 1997	ω,	34		6.65
	14	Dametra Johnson vs. BYU (20)	Feb. 23, 1990		1.000		1122
	14 14	Jodi Robers at Creighton (22)	Feb. 18, 1989		4		n_{L}
	14	Jodi Robers at Regis (21) Kathy Lightfoot at Arizona State (20)	Dec. 17, 1988 Dec. 4, 1981			Card Provide Contractor	6 M M
	14	Kathy Lightfoot at California (22)	Nov. 21, 1981		-		1672
	14	Karen Bonney vs. Wichita State (24)	Jan. 4, 1979			n 2007-08, Sara Hunter set the school record for three-poin ied Becky Hammon for most three-point makes in a contes	
FIE	LD GO	AL ATTEMPTS		beca	me just f	the fifth player in school history to score more than 40 poir	nts in a con-
1.	35	Sara Hunter vs. San Francisco (30T) (14)	Nov. 13, 2007	test	in the sa	me game, a triple-overtime game against the University of	San Francisco.
2. 3.	30 28	Karen Bonney vs. Phillips (11) Shannon Monahan at Portland (OT) (8)	Jan. 5, 1979 Jan. 8, 1990		BOUN		N. 00 4000
4.	27	Becky Hammon vs. San Jose State (14)	Feb. 20, 1997	1.	22 22	Jane Lange vs. Washington State (N) Janie Schieffelin vs. Denver	Nov. 26, 1982 Jan. 4, 1980
	27	Dametra Johnson at Metro State (13)	Dec. 16, 1989	3.	21	Jennifer Halbach vs. Sam Houston State (N)	Nov. 29, 1986
FIF	I D-GO	AL PERCENTAGE (minimum 10 attempts)		4.	20	Jennifer Halbach at Texas-San Antonio	Jan. 20, 1988
1.	1.000	Lindsay Thomas vs. Tennessee-Martin (11-11)	Dec. 21, 2004		20 20	Jennifer Halbach at BYU Janie Schieffelin at Wichita State	Feb. 12, 1987 Jan. 4, 1979
2.	.900	Melissa Dennett vs. Wyoming (9-10)	Jan. 28, 2005				
3. 4.	.867 .846	Sam Martin vs. South Dakota Mines (13-15) Ashley Augspurger at Holy Cross (11-13)	Jan. 4, 2013 Jan. 9, 2003			VE REBOUNDS	Dec. 18. 1993
	.846	Jodi Robers vs. Eastern Illinois (N) (11-13)	Dec. 12, 1987	1. 2.	11 10	Teresa James at Pepperdine Keleigh Logan vs. Baylor	Dec. 18, 1993 Dec. 12, 1992
ED	сс тис	ROWS MADE		3.	9	Shannon Randles vs. Wyoming	Feb. 6, 1997
гn 1.	17	Dametra Johnson vs. New Mexico State (20)	Feb. 4, 1989	4.	8 8	Chatilla van Grinsven vs. Texas A&M C.C. Marilyn Moulton vs. Oklahoma Panhandle State	Nov. 28, 2010 Dec. 17, 2006
2.	16	Becky Hammon vs. Southwest Missouri State (NCAA) (17)	Mar. 14, 1999		8	Marilyn Moulton vs. Idaho	Nov. 24, 2006
	16 16	Becky Hammon vs. Cal State Northridge (NCAA) (20)	Mar. 12, 1999 Feb. 8, 1998		8	Melissa Dennett at San Jose State	Dec. 10, 2005
5.	14	Becky Hammon vs. New Mexico (17) Dametra Johnson vs. Boise State (17)	Dec. 18, 1990		8 8	Melissa Dennett vs. Utah Shannon Monahan at BYU	Feb. 26, 2005 Feb. 23, 1991
	14	Jodi Robers vs. Southern Utah (15)	Jan. 20, 1989		8	Cindy Hoppe at San Diego	Dec. 31, 1990
ED	сс тис	ROW ATTEMPTS			8	Cynthia Salery at Colorado	Dec. 30, 1989
1.	20	Becky Hammon vs. Cal State Northridge (NCAA) (16)	Mar. 12, 1999		8	Debbie Isaac at Pepperdine	Jan. 5, 1988
	20	Dametra Johnson vs. New Mexico State (17)	Feb. 4, 1989		SISTS		
3.	17 17	Becky Hammon vs. Southwest Missouri State (NCAA) (16) Becky Hammon vs. New Mexico (16)	Mar. 14, 1999 Feb. 8, 1998	1. 2.	15	Dee Dee Dominguez vs. Long Beach State	Dec. 21, 1994
	17	Dametra Johnson vs. Boise State (17)	Dec. 18, 1989	Z.	14 14	Gritt Ryder vs. Utah State Jasai Ferrucho at BYU	Jan. 15, 2014 Feb. 14, 2004
				4.	13	Dee Dee Dominguez vs. Pepperdine	Jan. 7, 1995
1.	1.000	ROW PERCENTAGE (minimum 10 attempts) Britney Minor vs New Mexico State (10-10)	Dec. 29, 2007	5.	11 11	LaDeyah Forte vs. South Dakota Mines Jasai Ferrucho at Air Force	Jan. 4, 2013 Mar. 4, 2004
1.	1.000	Becky Hammon vs. San Jose State (11-11)	Feb. 21, 1998		11	Mary Jo Berenato vs. Idaho State (N)	Nov. 21, 1983
	1.000	Becky Hammon at San Jose State (10-10)	Jan. 22, 1998		11	Deb Spickler at Colorado	Dec. 19, 1981
	1.000 1.000	Becky Hammon vs. Fresno State (10-10) Holli Omori vs. Southern Utah (12-12)	Feb. 3, 1996 Jan. 20, 1989		11 11	Deb Spickler vs. Denver Deb Spickler at Denver	Jan. 4, 1980 Nov. 3, 1978
	1.000	Karen Hosek vs. Hawai'i (10-10)	Feb. 6, 1984				101.0, 1010
	1.000	Sherry Neely at Colorado (10-10)	Dec. 7, 1983	BL 1.	DCKEE 10) SHOTS	Dec 10 1000
тн	REE-PO	DINT FIELD GOALS MADE (since 1988)		1. 2.	10 7	Teresa James vs. Baylor Meghan Heimstra vs. Wyoming	Dec. 12, 1992 Mar. 6, 2013
1.	8	Kim Mestdagh at North Dakota (14)	Nov. 21, 2010	3.	6	Meghan Heimstra vs. Montana State	Nov. 11, 2012
	8 8	Sara Hunter vs. San Francisco (30T) (20) Becky Hammon vs. San Jose State (17)	Nov. 13, 2007 Feb. 20, 1997	5.	6 5	Marilyn Moulton vs. Idaho Sam Martin vs. Nevada	Nov. 24, 2006 Jan. 29, 2014
	8	Becky Hammon vs. Idaho State (17)	Jan. 5, 1996	J.	5	Meghan Heimstra at Fresno State	Feb. 27, 2014
5.	7	13 tied; most recently			5	Meghan Heimstra vs. Tulsa	Nov. 17, 2011
		AJ Newton vs. San Diego State (10)	Feb. 1, 2014		5 5	Chatilla van Grinsven vs. Air Force Meghan Heimstra vs. Wyoming	Feb. 9, 2010 Jan. 5, 2010
тн	RFF-PI	DINT FIELD GOALS ATTEMPTED (since 1988	8)		5	Marilyn Moulton vs. BYU	Mar. 2, 2006
1.	20	Sara Hunter vs. Utah (7)	Mar. 5, 2008		5	Msur Tor-Agbidye vs. Air Force	Mar. 5, 2005
2.	17 17	Kim Mestdagh vs. UNLV (OT) (5) Becky Hammon vs. San Jose State (8)	Jan. 20, 2010 Feb. 20, 1997		5 5	Lindsay Thomas vs. Denver Melissa Dennett vs. Peoperdine	Jan. 4, 2005 Nov. 30, 2004
3.	16	Sara Hunter vs. San Francisco (8)	Nov. 13, 2007		5	Teresa James at UTEP	Mar. 4, 1993
4.	15	Becky Hammon at UNLV (7)	Feb. 25, 1999	ет		since 1980)	
	15	Becky Hammon vs. Idaho State (8)	Jan. 5, 1996	3 1 1.	10	Cynthia Salery at BYU	Feb. 10, 1990
					10	Pam Smith vs. Wichita State	Nov. 24, 1984
тн	RFF-P	DINT FIELD GOAL PERCENTAGE (minimum (S attempts)	3.	9 9	Katie Cronin vs. Eastern Washington Becky Hammon vs. New Mexico	Dec. 30, 1997 Jan. 11, 1996
1.	1.000	Heather Haanen vs. Maryland (N) (NCAA) (6-6)	Mar. 17, 2001		9	Becky Hammon vs. Weber State	Jan. 6, 1996
2.	.857	AJ Newton vs. San José State (6-7) Jacque Johnson vs. Valparaiso (6-7)	Jan. 18, 2014		9 9	Teresa James vs. Wyoming (OT) Deb Spickler vs. Northern Colorado (N)	Mar. 5, 1994 Jan. 5, 1981
	.857 .857	Jacque Jonnson Vs. valparaiso (6-7) Becky Hammon at BYU (6-7)	Nov. 13, 1998 Feb. 12, 1998		9	Bregitta Meek vs. Colorado College	Dec. 12, 1980
	.857	Rhonda Bainum vs. BYU (6-7)	Feb. 9, 1995			-	
	.857	Shauna Stone vs. BYU (OT) (6-7)	Jan. 25, 1991				

POI	NTS			FREE-THROW PERCENTAGE (min. 10 attempts)
1.	121	vs. Colorado School of Mines (121-39)	Dec. 7, 1979	1. 1.000 at New Mexico (10-10) Feb. 8, 2006
2.	118	vs. Southern Colorado (118-54)	Jan. 5, 1982	1.000 vs. Utah (16-16) Mar. 3, 1989
3.	110	vs. Stony Brook (110-68)	Dec. 28, 2002	1.000 at Wyoming (13-13) Mar. 2, 1985
4.	108	vs. Iona (108-59)	Nov. 26, 2004	4950 vs. Colorado (19-20) Nov. 28, 2001
	108	vs. San Jose State (108-56)	Feb. 21, 1998	5938 at North Dakota (15-16) Nov. 21, 2010
				.938 at BYU (15-16) Feb. 12, 1987
FFV	VFST	POINTS SCORED		
1.	28	at Utah (28-68)	Feb. 2, 2008	THREE-POINT FIELD GOALS MADE (since 1988)
2.	31	at Idaho (31-42)	Dec. 18, 2007	1. 19 vs. San Diego State (35) Feb. 1, 2014
3.	32	vs. Utah (32-49)	Feb. 15, 1975	2. 14 at Utah State (28) Feb. 12, 2014
4.	35	at Utah (35-89)	Feb. 4, 1988	14 vs. Texas Southern (21) Nov. 27, 2010
5.	36	at TCU (36-86)	Jan. 6, 2007	14 vs. Maryland (N) (NCAA) (24) Mar. 17, 2001
		. ,		14 at Texas Christain (32) Jan. 14, 1999
CICI		OALS MADE		
1.	51	vs. Southern Colorado (80)	Jan. 5, 1982	THREE-POINT FIELD-GOALS ATTEMPTED (since 1988)
1.	51	vs. Colorado School of Mines (95)	Dec. 7, 1979	1. 39 vs. Minnesota (12) Nov. 30, 2013
3.	46	at UTEP (20T) (96)	Feb. 9, 1980	2. 36 at Oakland (10) Dec. 30, 201
4.	45	vs. Air Force (78)	Feb. 23, 1983	3. 35 vs. San Diego State (19) Feb. 1, 2014
5.	44	at Colorado School of Mines (84)	Jan. 15, 1980	35 vs. South Dakota Mines (9) Dec. 14, 2013
•.				4. 34 vs. UCLA (N) (NCAA) (11) Mar. 20, 1999
FEV	UFOT			34 vs. Arizona (11) Dec. 27, 1998
		FIELD GOALS MADE	D. 40.0007	
1.	8	at Idaho (47)	Dec. 18, 2007	
2.	10	at Utah (49)	Feb. 2, 2008	THREE-POINT FIELD GOAL PERCENTAGE (min. 10 attempts)
3.	12	vs. Northern Iowa (48)	Nov. 12, 2010	1800 at Fresno State (8-10) Feb. 10, 1996
	12	at San Diego State (44)	Jan. 30, 2010	2692 vs. Northern Colorado (9-13) Dec. 18, 2005
	12	at TCU (60)	Jan. 6, 2007	3. .688 vs. BYU (11-16) Mar. 4, 1989 4. .667 vs. Texas Southern (14-21) Nov. 27, 2010
				4667 vs. Texas Southern (14-21) Nov. 27, 2010 .667 vs. Air Force (10-15) Jan. 28, 1999
FIE	LD G	OALS ATTEMPTED		.007 VS. All FOICE (10-13) Jall. 20, 1333
1.	107	vs. Denver (43)	Jan. 9, 1975	
2.	99	vs. Colorado (37)	Dec. 3, 1976	REBOUNDS
3.	96	at UTEP (20T) (46)	Feb. 9, 1980	1. 75 vs. Northern Colorado Mar. 4, 1978
4.	95	vs. Colorado School of Mines (51)	Dec. 7, 1979	2. 74 vs. Denver Jan. 9, 1975
5.	92	at Southern Colorado (42)	Jan. 15, 1982	3. 72 vs. Western Sate Dec. 12, 1981
	92	vs. New Mexico State (24)	Feb. 25, 1977	4. 71 at Southern Colorado Jan. 15, 1982
				5. 70 at Southern Colorado Dec. 2, 1978
FEV	VEST	FIELD GOALS ATTEMPTED		
1.	31	at New Mexico State (18)	Feb. 28, 1987	OFFENSIVE REBOUNDS (since 1987)
2.	34	vs. Utah (18)	Feb. 20, 1988	1. 28 vs. Pennsylvania Nov. 25, 1994
	34	vs. Utah (14)	Jan. 29, 1987	28 at Colorado Dec. 30, 1989
4.	36	vs. Utah (14)	Feb. 7, 1976	3. 27 vs. San Diego State Mar. 1, 2001
5.	38	vs. Stephen F. Austin (N) (15)	Nov. 28, 1986	27 at Pepperdine Dec. 18, 1993
				27 vs. Southern Colorado Jan. 4, 1993
FIEI	D_C	OAL PERCENTAGE (min. 25 made)		
1.			lon 5 1000	ASSISTS
2.		vs. Southern Colorado (51-80) vs. Stony Brook (40-63)	Jan. 5, 1982 Dec. 28, 2002	1. 33 vs. Stony Brook Dec. 28, 2002
2. 3.		vs. New Mexico (26-41)	Feb. 9, 1984	2. 31 vs. San Diego State Feb. 1, 2014
4.		at New Mexico (32-52)	Feb. 8, 1986	31 vs. San José State Jan. 8, 2014
5.		vs. Idaho State (39-64)	Dec. 7, 1996	31 vs. Pepperdine Jan. 7, 1995
0.	.000		500.1,1000	5. 30 at Utah State Feb. 21, 1983
1.01	UFOT			
		FIELD-GOAL PERCENTAGE		
1.		at Idaho (8-47)	Dec. 18, 2007	BLOCKED SHOTS
2.		at TCU (12-60)	Jan. 6, 2007	1. 11 vs. Idaho Nov. 24, 2006
3.		at Utah (10-49)	Feb. 2, 2008	11 vs. Texas Southern Nov. 21, 2003
4. 5.		vs. New Mexico State (19-87) vs. UTEP (13-59)	Jan. 16, 1976 Feb. 6, 1993	11 vs. Baylor Dec. 12, 1992 4. 10 vs. Nevada Jan. 29, 2013
J.		at Northern Colorado (17-76)	Feb. 19, 1975	10 vs. Cal State Sacramento Nov. 29, 1996
	.624		100.18,18/0	10 vs. UTEP Jan. 15, 1994
FP -		DOWO MADE		341.10,1004
		IROWS MADE	lag 00 1000	STEAL S
1.	42	vs. Southern Utah (53)	Jan. 20, 1989	STEALS
2. 3.	38 34	vs. Southwest Missouri State (NCAA) (48) vs. Denver (41)	Mar. 14, 1999 Dec. 8, 2013	1. 30 vs. New Mexico (N) Dec. 4, 1983 <
3. 4.	34 33	vs. UC Irvine (44)	Nov. 26, 2005	24 vs. Eastern Washington Dec. 30, 1997
4.	33	vs. Texas Christian (41)	Dec. 11, 1993	24 vs. Southern Colorado Jan. 4, 1993
	00	vs. lexas offisian (41)	066. 11, 1999	24 vs. Denver Feb. 19, 1982
				24 vs. Weber State (N) Dec. 5, 1980
		FREE THROWS MADE		
1.	0	at Fresno State (2)	Feb. 27, 2013	
~	0	at Denver (3)	Jan. 3, 1978	
2.	1	at Wyoming	Feb. 19, 1998	
	1	vs. Alabama (N) vs. Biola (N)	Dec. 2, 1994 Dec. 8, 1984	and the second
	1	at Arizona at New Mexico State	Feb. 12, 1976 Jan. 25, 1975	
		at NOW WORLD DIato	Jan. 23, 19/3	
EDF	с ти	ROWS ATTEMPTED		
			lan 00 1000	
1. 2.	53 48	vs. Southern Utah (42) vs. Southwest Missouri State (NCAA) (38)	Jan. 20, 1989 Mar. 14, 1999	A summer a
2. 3.	48 46	vs. Pacific (30)	Dec. 4, 2007	
3. 4.	40 45	at Wyoming (29)	Feb. 21, 1981	C
ч. 5.	44	vs. UC Irvine (33)	Nov. 26, 2005	
			,0	Janie Schieffelin scored 24 points as the CSU women's basketball team set the team
				single-game record for points scored with a 121-39 victory over the Colorado School
				of Mines in 1978-79.

TEAM SINGLE-GAME RECORDS

6



CAREER 1,000-POINT SCORERS

1. BECKY H	HAMMON ((1995-9	39) - 2,	740 F																			
					TOTA	L		3-PTS	S					REB	OUND	S							
Year	GP-GS	Min	Avg	FG	FGA	Pct	3FG	FGA	Pct	FT	FTA	Pct	Off	Def	Tot	Avg	PF-F0	Α	TO	Blk	Stl	Pts	Avg
1995-96	31-24	917	29.6	200	424	.472	88	206	.427	106	131	.809	21	76	97	3.1	76-0	101	117	4	72	594	19.2
1996-97	28-28	908	32.4	219	476	.460	83	209	.397	97	125	.776	17	94	111	4.0	62-2	102	109	4	47	618	22.1
1997-98	30-30	1009	33.6	238	468	.509	80	199	.402	148	167	.886	19	97	116	3.9	71-2	161	131	2	98	704	23.5
1998-99	36-36	1251	34.8	261	526	.496	114	274	.416	188	218	.862	16	122	138	3.8	63-0	174	135	5	98	824	22.9
TOTAL	125-118	4085	32.7	918	1894	.485	365	888	.411	539	641	.841	73	389	462	3.7	272-4	538	492	15	315	2740	21.9

2. KATIE C	RONIN (19	95-99)	- 1,881	1 POIN	JTS																		
					TOTAL	-		3-PTS	S					REB	OUND	S							
Year	GP-GS	Min	Avg	FG	FGA	Pct	3FG	FGA	Pct	FT	FTA	Pct	Off	Def	Tot	Avg	PF-F0	Α	TO	Blk	Stl	Pts	Avg
1995-96	31-31	900	29.0	137	299	.458	27	75	.360	52	76	.684	53	137	190	6.1	88-1	51	76	10	52	353	11.4
1996-97	28-28	879	31.4	167	384	.435	46	136	.338	71	87	.816	35	126	161	5.8	85-3	54	99	13	58	451	16.1
1997-98	30-30	983	32.8	188	395	.476	56	146	.384	113	150	.753	62	185	247	8.2	92-2	96	107	18	58	545	18.2
1998-99	36-36	1081	30.0	185	392	.472	54	153	.353	108	136	.794	70	189	259	7.2	101-1	98	102	20	64	532	14.8
TOTAL	125-125	3843	30.7	677	1470	.461	183	510	.359	344	449	.766	220	637	857	6.9	366-7	299	384	61	232	1881	15.1

TERESA	JAMES (1	992-96	ŝ]- 1,8₄	48 PO	INTS																		
					TOTAL	L		3-PTS	S					REB	OUND	S							
Year	GP-GS	Min	Avg	FG	FGA	Pct	3FG	FGA	Pct	FT	FTA	Pct	Off	Def	Tot	Avg	PF-F0	Α	TO	Blk	Stl	Pts	Avg
1992-93	27-24	769	28.5	115	274	.420	4	29	.138	75	101	.743	57	141	198	7.3	66-0	29	47	48	25	309	11.4
1993-94	29-29	1025	35.3	219	488	.449	6	19	.316	137	180	.761	87	191	278	9.6	56-0	62	66	47	59	581	20.0
1994-95	27-26	825	30.6	177	413	.429	13	34	.382	92	132	.697	57	154	211	7.8	54-1	48	61	35	40	459	17.0
1995-96	31-31	1032	33.3	194	442	.439	10	30	.333	101	140	.721	64	185	249	8.0	57-0	66	54	34	34	499	16.1
TOTAL	114-110	3651	32.0	705	1617	.436	33	112	.295	405	553	.732	265	671	936	8.2	233-1	205	228	164	158	1848	16.2

4. KIM ME	STDAGH (a	2008-1	2) - 1,8	676 PI	DINTS																		
					TOTAL	L		3-PTS	S					REB	OUND	S							
Year	GP-GS	Min	Avg	FG	FGA	Pct	3FG	FGA	Pct	FT	FTA	Pct	Off	Def	Tot	Avg	PF-F0	Α	TO	Blk	Stl	Pts	Avg
2008-09	31-14	674	21.7	84	211	.398	51	159	.321	12	25	.480	25	83	108	3.5	59-1	41	44	11	36	231	7.5
2009-10	30-28	974	32.5	166	398	.417	89	240	.371	68	84	.810	50	113	163	5.4	72-1	63	83	7	63	489	16.3
2010-11	30-30	953	31.8	170	390	.436	81	213	.380	92	105	.876	33	132	165	5.5	88-2	77	110	3	57	513	17.1
2011-12	30-28	982	32.7	149	375	.397	69	211	.327	76	91	.835	27	121	148	4.9	69-2	120	108	7	77	443	14.8
TOTAL	121-100	3583	29.6	569	1374	.414	290	823	.352	248	305	.813	135	449	584	4.8	288-6	301	345	28	233	1676	13.9

5. JODI RC	BERS (198	35-89) ·	1,596	6 POIN	ITS																		
					TOTAL	-		3-PTS	3					REB	OUND	S							
Year	GP-GS	Min	Avg	FG	FGA	Pct	3FG	FGA	Pct	FT	FTA	Pct	Off	Def	Tot	Avg	PF-F0	Α	TO	Blk	Stl	Pts	Avg
1985-86	28-16	686	24.5	109	231	.472				42	63	.667			103	3.7	42-0	40	88	5	13	260	9.3
1986-87	28-28	798	28.5	114	213	.535	1	3	.333	102	118	.864	31	78	123	4.4	50-0	64	86	8	24	331	11.8
1987-88	28-28	960	34.3	187	345	.542	1	5	.200	95	111	.856	54	85	144	5.1	52-1	81	102	8	21	470	16.8
1988-89	28-28	1044	37.3	211	358	.589	1	4	.250	112	123	.911	58	121	179	6.4	56-1	120	109	3	32	535	19.1
TOTAL	112-100	3488	31.1	621	1147	.541	3	12	.250	351	415	.846	143	284	549	4.9	200-2	305	385	24	90	1596	14.3

6. SAM M/	ARTIN (20	10-14) -	1,547	POIN	TS																		
					TOTA	L		3-PTS	S					REB	OUND	S							
Year	GP-GS	Min	Avg	FG	FGA	Pct	3FG	FGA	Pct	FT	FTA	Pct	Off	Def	Tot	Avg	PF-F0	Α	TO	Blk	Sti	Pts	Avg
2010-11	30-29	933	31.1	157	286	.549	9	15	.600	66	81	.815	71	125	196	6.5	75-1	51	73	35	19	389	13.0
2011-12	30-29	861	28.7	148	278	.532	15	43	.349	82	91	.901	65	109	174	5.8	77-2	37	61	30	21	393	13.1
2012-13	30-30	1014	33.8	150	346	.434	37	102	.363	47	57	.825	56	146	202	6.7	63-0	46	58	41	27	384	12.8
2013-14	33-33	934	28.3	153	314	.487	21	86	.244	54	60	.900	51	130	181	5.5	80-3	31	34	50	23	381	11.5
TOTAL	123-121	3742	30.4	608	1224	.497	82	246	.333	249	289	.862	243	510	753	6.1	295-6	165	226	156	90	1547	12.6

7. ASHLEY A	AUGSPUR	GER (19	999-03	3) - 1,4	177 PO	INTS																	
					TOTAL	-		3-PTS	S					REB	OUND	S							
Year	GP-GS	Min	Avg	FG	FGA	Pct	3FG	FGA	Pct	FT	FTA	Pct	Off	Def	Tot	Avg	PF-F0	Α	TO	Blk	Stl	Pts	Avg
1999-2000	25-15	760	30.4	110	241	.456	30	94	.319	56	82	.683	34	110	144	5.8	72-1	40	66	20	45	306	12.2
2000-01	32-31	951	29.7	114	266	.429	54	132	.409	68	86	.791	38	111	149	4.7	99-4	58	78	10	30	350	10.9
2001-02	31-31	930	30.0	118	315	.375	43	133	.323	102	129	.791	41	128	169	5.5	75-1	49	77	22	47	381	12.3
2002-03	34-34	1008	29.6	154	338	.456	45	132	.341	87	126	.690	49	107	156	4.6	96-4	103	90	14	40	440	12.9
TOTAL	122-111	3649	29.9	496	1160	.428	172	491	.350	313	423	.740	162	456	618	5.1	342-10	250	311	66	162	1477	12.1

8. ANGIE GO	ORTON (1	998-2C	102) - 1	1,397	POINTS	3																	
					TOTA	L		3-PTS	S					REB	OUND	S							
Year	GP-GS	Min	Avg	FG	FGA	Pct	3FG	FGA	Pct	FT	FTA	Pct	Off	Def	Tot	Avg	PF-F0	Α	TO	Blk	Stl	Pts	Avg
1998-99	36-5	922	25.6	97	198	.490	6	23	.261	53	79	.671	55	105	160	4.4	75-1	40	52	13	49	253	7.0
1999-2000	33-33	1027	31.1	145	276	.525	5	28	.179	104	129	.806	65	115	180	5.5	80-3	125	128	10	97	399	12.1
2000-01	32-32	980	30.6	104	240	.433	9	45	.200	105	120	.875	39	75	114	3.6	63-2	109	80	17	70	322	10.1
2001-02	30-30	962	32.1	146	280	.521	11	34	.324	120	140	.857	53	122	175	5.8	61-0	82	80	28	45	423	14.1
TOTAL	131-100	3891	29.7	492	994	.495	31	130	.239	382	468	.816	212	417	629	4.8	279-6	356	340	68	261	1397	10.7

9. HEATHER	R HAANEI	N (1997	'-2001) - 1,3	94 POI	NTS																	
					TOTA	L		3-PTS	5					REB	OUND	s							
Year	GP-GS	Min	Avg	FG	FGA	Pct	3FG	FGA	Pct	FT	FTA	Pct	Off	Def	Tot	Avg	PF-F0	Α	TO	Blk	Stl	Pts	Avg
1997-98	30-0	586	19.5	87	195	.446	32	90	.356	67	106	.632	30	65	95	3.2	40-0	33	40	5	27	273	9.1
1998-99	35-31	821	23.5	119	295	.403	49	144	.340	70	97	.722	50	106	156	4.5	62-2	33	76	8	33	357	10.2
1999-2000	33-33	894	27.1	137	337	.407	41	136	.301	103	158	.652	52	86	138	4.2	72-1	31	91	9	29	418	12.7
2000-01	32-32	842	26.3	118	289	.408	51	141	.362	59	82	.720	38	99	137	4.3	53-0	24	52	11	23	346	10.8
TOTAL	130-96	3143	24.2	461	1116	.413	173	511	.339	299	443	.675	170	356	526	4.1	227-3	121	259	33	109	1394	10.7

CAREER 1,000-POINT SCORERS

10. JANIE	SCHIEFFEL	JN (197	8-82) -	1,35	6 POIN	TS																	
					TOTAI	_		3-PT	3					REB	OUNDS	3							
Year	GP-GS	Min	Avg	FG	FGA	Pct	3FG	FGA	Pct	FT	FTA	Pct	Off	Def	Tot	Avg	PF-F0	Α	TO	Blk	Stl	Pts	Avg
1978-79	26-15	620	23.9	107	284	.377				30	65	.469			264	10.2	65-1	10	22	14	6	244	9.4
1979-80	25-21	709	28.4	144	332	.434				65	88	.739			273	10.9	81-7	21	54	33	30	353	14.1
1980-81	30-29	928	30.9	157	310	.506				91	125	.728			248	8.3	76-3	14	46	10	25	405	13.5
1981-82	32-32	922	28.8	135	319	.423				84	125	.672			242	7.6	67-0	28	51	9	44	354	11.1
TOTAL	113-97	3179	28.1	543	1245	.436				270	403	.670			1027	9.1	289-11	73	173	66	232	1356	12.0

11. HOSEK	-KREUZER	(1981-	B5) - 1,	335 F	POINTS																		
					TOTAI	_		3-PTS	3					REB	OUND	S							
Year	GP-GS	Min	Avg	FG	FGA	Pct	3FG	FGA	Pct	FT	FTA	Pct	Off	Def	Tot	Avg	PF-F0	Α	TO	Blk	Stl	Pts	Avg
1981-82	31-21	660	22.0	105	287	.366				89	130	.685			159	5.1	112-8	39	78	2	48	299	9.65
1982-83	27-25	679	25.2	100	240	.417	0	0	.000	73	104	.702			195	7.22	80-4	53	75	4	58	273	10.1
1983-84	26-26	835	32.1	174	388	.449	0	0	.000	125	166	.753			177	6.8	78-6	73	104	9	59	473	18.2
1984-85	21-20	610	29.1	104	209	.498	0	0	.000	82	112	.732			109	5.2	67-3	47	79	3	65	290	13.8
TOTAL	105-92	2784	26.5	483	1124	.430	0	0	.000	369	512	.721			640	6.1	337-21	212	336	18	230	1335	12.7

12. MELISS	6A DENNE	ETT (200)2-06)	- 1,20	2 POIN	JTS																	
					TOTA	L		3-PT	S					REB	OUND	S							
Year	GP-GS	Min	Avg	FG	FGA	Pct	3FG	FGA	Pct	FT	FTA	Pct	Off	Def	Tot	Avg	PF-F0	Α	TO	Blk	Stl	Pts	Avg
2002-03	10-0	26	2.6	7	9	.778	0	0	.000	4	6	.667	4	5	9	0.9	3-0	1	1	2	1	18	1.8
2003-04	29-29	769	26.5	144	284	.507	0	0	.000	77	119	.647	74	113	187	6.4	62-1	22	72	36	20	365	12.6
2004-05	28-28	781	27.9	152	281	.541	0	0	.000	102	142	.718	79	146	225	8.0	46-0	31	81	31	22	406	14.5
2005-06	29-28	882	30.4	163	324	.503	0	0	.000	87	129	.674	92	159	251	8.7	62-2	56	97	38	17	413	14.2
TOTAL	96-85	2458	25.6	466	898	.519	0	0	.000	270	396	.682	249	423	672	7.0	173-3	110	251	107	60	1202	12.5

13. SARA I	HUNTER (2	2004-0	oj-1,2	UU PI	TOTAL			3-PTS	6					REB	OUND	S							
Year	GP-GS	Min	Avg	FG	FGA	Pct	3FG	FGA	Pct	FT	FTA	Pct	Off	Def	Tot	Avg	PF-F0	Α	TO	Blk	Stl	Pts	Avg
2004-05	28-17	728	26.0	73	213	.343	47	119	.395	26	39	.667	21	67	88	3.1	47-1	85	70	1	20	219	7.8
2005-06	29-29	1021	35.2	97	282	.344	63	168	.375	27	28	.964	15	77	92	3.2	53-0	56	63	3	37	284	9.8
2006-07	29-29	1104	38.1	134	385	.348	57	160	.356	39	45	.867	24	101	125	4.3	59-1	68	53	1	37	364	12.6
2007-08	32-32	999	31.2	117	366	.320	71	183	.388	28	34	.824	8	80	88	2.8	52-0	39	60	4	25	333	10.4
TOTAL	118-107	3852	32.6	421	1246	.338	238	630	.378	120	146	.822	68	325	393	3.3	211-2	248	246	9	119	1200	10.2

14. LINDS/	AY THOMA	4S (200	2-06) -	1,187	POINT	S																	
					TOTA	L		3-PTS	S					REB	OUND	S							
Year	GP-GS	Min	Avg	FG	FGA	Pct	3FG	FGA	Pct	FT	FTA	Pct	Off	Def	Tot	Avg	PF-F0	Α	TO	Blk	Stl	Pts	Avg
2002-03	34-7	434	12.8	75	147	.510	0	2	.000	47	67	.701	43	67	110	3.2	53-0	7	40	5	12	197	5.8
2003-04	29-28	779	26.9	140	270	.519	2	8	.250	67	98	.684	84	125	209	7.2	82-3	16	59	22	20	349	12.0
2004-05	28-27	765	27.3	154	288	.535	2	7	.286	39	58	.672	82	136	218	7.8	77-1	18	64	38	20	349	12.5
2005-06	29-29	862	29.7	123	267	.461	5	15	.333	41	47	.872	56	139	195	6.7	91-4	42	95	18	22	292	10.1
TOTAL	120-91	2840	23.7	492	972	.506	9	32	.281	194	270	.719	265	467	732	6.1	303-8	83	258	83	74	1187	9.9

15. JANE L	ANGE (19	79-83)	- 1,174	POIN	TS																		
					TOTAL	_		3-PTS	3					REB	OUNDS	S							
Year	GP-GS	Min	Avg	FG	FGA	Pct	3FG	FGA	Pct	FT	FTA	Pct	Off	Def	Tot	Avg	PF-F0	Α	TO	Blk	Stl	Pts	Avg
1979-80	12-2	127	10.6	23	70	.329				15	21	.714			49	4.1	31-1	3	9	3	8	61	5.1
1980-81	31-31	885	28.6	195	373	.523				41	73	.562			240	7.7	83-4	9	54	10	27	431	13.9
1981-82	31-27	736	23.7	150	361	.416				28	48	.583			189	6.1	96-6	11	44	23	45	328	10.6
1982-83	27-26	818	30.3	155	402	.386	0	0	.000	44	80	.550			272	10.07	86-6	14	53	15	53	354	13.1
TOTAL	101-86	2566	25.4	523	1206	.434	0	0	.000	128	222	.577			750	7.4	296-17	37	160	51	133	1174	11.6

16. VANES	ISA ESPINO	DZA (20	001-06) - 1,0	79 POI	NTS																	
					TOTA	L		3-PT	S					REB	OUND	S							
Year	GP-GS	Min	Avg	FG	FGA	Pct	3FG	FGA	Pct	FT	FTA	Pct	Off	Def	Tot	Avg	PF-F0	Α	TO	Blk	Stl	Pts	Avg
2001-02	5-1	50	10.0	1	9	.111	0	1	.000	0	0	.000	1	3	4	0.8	5-0	4	9	0	1	2	0.4
2002-03	33-5	582	17.6	39	115	.339	11	36	.306	30	36	.833	13	40	53	1.6	69-4	91	48	1	37	119	3.6
2003-04	29-27	969	33.4	128	302	.424	51	112	.455	68	84	.810	13	68	81	2.8	63-2	84	82	1	51	375	12.9
2004-05	28-28	818	29.2	104	297	.350	36	94	.383	44	60	.733	14	61	75	2.7	46-0	87	71	0	40	288	10.3
2005-06	26-25	859	33.0	97	255	.380	40	90	.444	61	73	.836	7	57	64	2.5	59-1	84	61	0	35	295	11.3
TOTAL	121-86	3278	27.1	369	978	.377	138	333	.414	203	253	.802	48	229	277	2.3	242-7	350	271	2	164	1079	8.9

17. SHERR	Y NEELY (1981-85	5) - 1,03	37 PC	NTS																		
					TOTA	L		3-PTS	S					REB	OUND	S							
Year	GP-GS	Min	Avg	FG	FGA	Pct	3FG	FGA	Pct	FT	FTA	Pct	Off	Def	Tot	Avg	PF-F0	Α	TO	Blk	Stl	Pts	Avg
1981-82	30-1	357	11.9	50	98	.510				25	51	.490			100	3.3	59-1	13	40	8	11	125	4.2
1982-83	27-11	540	20.0	91	191	.476	0	0	.000	44	76	.579			164	6.07	76-4	19	62	10	19	226	8.4
1984-85	27-27	783	29.0	133	224	.594	0	0	.000	74	109	.679			228	8.4	101-9	28	69	19	29	340	12.6
1985-86	27-26	768	28.4	132	305	.433	0	2	.000	82	122	.672			206	7.6	82-4	30	97	10	23	346	12.8
TOTAL	111-65	2448	22.1	406	818	.496	0	2	.000	225	358	.629			698	6.3	318-18	90	268	47	82	1037	9.3

MISCEL	LANEIOUS	RECORDS

HOME ATTEN		
Year	Games	Total
2013-14	16	23,411
2012-13	15	16,757
2011-12	13	16,544
2010-11	15	16,841
2009-10	14	16,745
2008-09	16	22,150
2007-08	14	16,423
2006-07	14	18,200
2005-06	14	19,896
2004-05	16	31,708
2003-04	16	28,249
2002-03	18	44,089
2001-02	16	45,320
2000-01	14	32,240
1999-00	17	43,524
1998-99	17	80,999
1997-98	13	29,688
1996-97	11	20,632
1995-96	13	32,436
1994-95	13	9,764
1993-94	12	6,054
1992-93	13	3,648
1991-92	14	3,508
1990-91	13	3,016
1989-90	12	2,579

2002-03	18	44,089
2001-02	16	45,320
2000-01	14	32,240
1999-00	17	43,524
1998-99	17	80,999
1997-98	13	29,688
1996-97	11	20,632
1995-96	13	32,436
1994-95	13	9,764
1993-94	12	6,054
1992-93	13	3,648
1991-92	14	3,508
1990-91	13	3,016
1989-90	12	2,579
1988-89	17	3,307
MODV ADENA	DECODO	6

251

232

215

195 9

10

10

				9	1996-97	
MORY	ARENA REC	ORDS		9	1995-96	
			Record	8	2000-01	
				8	1997-98	U
				8	1980-81	0
			8-7	0	1300-01	
			10-3	LOME C	OURT WIN STRE	We
2010-	-11		10-5			163
2009-	-10			Wins	Season(s)	
2008-	-09			21	1998-99	
2007-	-08			18	2002-04	
2006-	-07		6-8	14	1995-97	
				13	2013-14	
				10	1981-82	
				9	2001-02	
				8	1999-00	
				7	2012-13	
				7	1988-89	N
						14
				6	2009-10	
			17-0	6	1997-98	
1997-	-98		11-2	6	1994-95	
1996-	-97			6	1982-84	
1995-	-96			5	2010-11	
				5	2003-04	
				5	2000-01	
				5	1983-84	
				5	1979-80	
				ľ	1010 00	
			8-5	DECT OF	ASON WIN PERC	
						ENTAGE
1988-	-89		10-6	Pct.	Year	
				.917	1998-99	
SEAS	ON VICTORIE	S		.839	1995-96	
	Year		Wins	.800	1997-98	
1.			33	.781	2000-01	
2				.774	2001-02	
2. 3.				.756	2013-14	
υ.				.750	1996-97	
-				.742	1981-82	
5.				.697	1999-00	
			24	.667	1974-75	
7.						
				.617	2002-03	
	1981-82			.586	2003-04	
10.	1996-97			.548	1980-81	
				.536	2004-05	
номя	WINNING P	FRCENTAGE		.519	1994-95	
	'ear	Record	Winning Pct.	.519	1982-83	
	998-99	17-0	1.000	.517	1993-94	
				L .		
	002-03	17-1	.944	100-PO	NT SCORING GAM	AES (16-0)
	001-02	15-1	.938	Score	Season	10-0)
	981-82	13-1	.929			0-1
	995-96	12-1	.923	121-39	1979-80	Colorado
6. 2	013-14	14-2	.875	118-54	1981-82	So
7.1	974-75	7-1	.875	110-68	2002-03	
	000-01	12-2	.857	108-59	2004-05	
	997-98	11-2	.846	108-56	1997-98	
	999-00	16-4	.800	106-42	1992-93	So
				105-82	2000-01	00
AII-11	me Total	348-201	.634	105-63	1981-82	Colorado V
				102-30	2001-02	S
	IME WIN ST					
Wins	Sease		Ended By	102-65	2000-01	E
19	1998-	-99	SMŰ	102-75	1996-97	
10	1009	00	California	102-69	1999-2000	



feated (17-0) in Moby Arena and won a team-record 33 games.

2013-14

1995-96

1996-97

Wyom Stanfo Tula Ш Ti UC Santa Barb U 101-60

2013-14

San José State

WIN STREAKS eason(s) Ended Michi Boston Coll San Diego St Southern U New Mex 1 Τı Montana S New Mexico St Wyom U Fresno St Creigh Pepperd Creigh H New Mex WIN PERCENTAGE Rec 3 2 2 2 2 2 2 2 1 21 17

lona Semi Baylor

2000

2000 USC

2000

Semi

San Jose State

St. Bonaventure

Sacramento State Eastern Michigan

Davidson

Vermont

Southern Colorado

Colorado Women's College

Colorado School of Mi

Southern Colora

	101-60			San José State
	101-68			Wyoming
	100-75	5 2013 9 1995		Utah State UTEP
	100-48	1990	-90	UIEP
-	LARGE	ST MARGIN C		
	Margin			Opp./Score
	82	1979-80		hool of Mines/121-39
	72	2001-02		amento State/102-30
	72	1974-75		Denver/93-21
	65	1998-99		Air Force/97-32
	64	1992-93		ern Colorado/106-42
	64	1981-82		ern Colorado/118-54
_	60	2013-14		Air Force/88-28
And in case of the local division of the loc	52	1997-98	3 Sa	an Jose State/108-56
1.11	51	1997-98	3	Air Force/97-46
19	51	1995-96		UTEP/100-49
1 1100	49	2004-05		lona/108-59
	47	1981-82		hern Colorado/92-45
Concession in the local division in the loca	46	2004-05		nessee-Martin/95-49
	44	2001-02		Air Force/84-40
	42	2002-03		Stony Brook/110-68
were unde-	42	1989-90		Pan American/80-38
am-record	42	1981-82		do Women's/105-63
	41	2004-05		Pan American/77-36
Wyoming	41	2013-14		an José State/101-60
Stanford	40	2002-03 1997-98	5	Air Force/89-49
Tulane	40	1997-98	5	UNLV/90-50
Utah	LADOR	ST HOME CR	owne	
Tulsa		ttendance	Opponent	Year
Santa Barbara		,875	Wyoming	1999
Utah	2. 8	,741	Southwest I	Missouri St. 1999
	3. 8	,471	Cal St. Nort	
		,622	Wyoming	1996
Ended By		,136	SMU	1999
Michigan	6. 7	,048	UConn	2004
loston College		,749	Notre Dame	
an Diego State		,230	Utah	2000
Southern Utah		,738	UNLV	1999
New Mexico		533	Rutgers	1998
USC				
Tulsa	NCAA I	HISTORY		
IVIOITIATTA State	Year	Opponent	Result	Location
Mexico State	1996	Nebraska	W, 66-62	Stanford, Calif.
Wyoming	1996	Stanford	L, 63-94	Stanford, Calif.
Utah	1998	Drake	W, 81-75	
Fresno State	1998	Purdue CS Northridge SW Mo. St.	L, 63-77	West Lafayette, Ind.
Creighton	1999	CS Northridge	W, 71-59	Fort Collins, Colo.
Pepperdine	1999	SW Mo. St.	W, 86-70	Fort Collins, Colo.
Creighton Utah	1999	UCLA	L, 68-77	Los Angeles, Calif.
Utah	2001	UCLA Maryland	W, 83-69	Storrs, Conn.
New Mexico	2001	CONNECTION	L, 44-09	Storrs, Conn.
NOW WORLD	2002	Tulane	L, 69-73	Stanford, Calif.
	0011			
Record		5-5 in the NC 4-1 in the firs		m
33-3		1-3 in the sec		
26-5		0-1 in the Sw		
24-6	000 13	0.1 11 116 0 1	001 10	
25-7	WNIT	HISTORY		
24-7	Presea			
25-8	Year	Opponent	Result	Location
21-7	2002	San Francisco		
23-9	2002	USC	L, 58-59	Fort Collins, Colo.
23-10	1998	Valparaiso	W, 94-71	Fort Collins, Colo.
12-6	1998	Oregon	W, 72-70	
21-13	1998	Florida	W, 80-65	
17-12	Final	Rutgers	W, 71-60	
17-14		Ū.		
15-13	CSU is	5-1 in the Pre	eseason WNI	Т
14-13	CSU w	as 1998 Prese	ason WNIT (Champion
14-13 15-14				
15-14	Postse	ason		
	Year	Opponent	Result	Location
•	2014	Southern Uta	h L, 56-71	Fort Collins, Colo.
Opponent	2004	Creighton	L, 68-79 W, 87-74	Fort Collins, Colo.
hool of Mines	2003	Montana St.	W, 87-74	Fort Collins, Colo.
hern Colorado	2003	Wyoming	W, 73-64	Fort Collins, Colo.
Stony Brook	2003	Missouri	W, 62-61	Fort Collins, Colo.
lona	Semi	Baylor	I 69-78	Waco Texas

F Champion
Location
Fort Collins, Colo.
Waco, Texas
Fort Collins, Colo.
Fort Collins, Colo.
Fort Collins, Colo.
Madison, Wisc.

CSU is 6-4 in the Postseason WNIT

Long Beach St. W, 65-63

Arizona St.

Wisconsin

L, 69-78

W, 66-54

W, 66-56

L, 60-78

California | 102-69

1998-99





Ashley Augspurger, in 2003, was the last CSU women's basketball player to be selected as a member of the Kodak all-America team.

KODAK ALI - AMERICA

ALL-AMILINGA		6
Ashley Augspurger	Honorable Mention	2
		2
		1
Katie Cronin	Honorable Mention	
Katie Cronin	Honorable Mention	C
Becky Hammon	Honorable Mention	2
		1
Teresa James	Honorable Mention	1
L-AMERICA		1
Becky Hammon	First Team	1
	Ashley Augspurger Angie Gorton Becky Hammon Katie Cronin Katie Cronin Becky Hammon Teresa James	Ashley Augspurger Honorable Mention Angie Gorton Honorable Mention Becky Hammon First Team Katie Cronin Honorable Mention Katie Cronin Honorable Mention Becky Hammon

1997	Becky Hammon Honorable Mention	
	Becky Hammon Honorable Mention	
1999	Becky Hammon First Team	

USBWA ALL-AMERICA

1999		Becky	Hammon
ALL-REG	GION		
1001		1/ athu	Lightfoot

1981	
1980	Janie Schieffelin

ALL-DISTRICT

2003	Ashley Augspurger
2002	Angie Gorton
1999	Katie Cronin
	Becky Hammon
1998	
	Becky Hammon
1997	
1996	
1980	Janie Schieffelin

ACADEMIC ALL-AMERICA

2003	Ashley Augspurger	Honorable Mention
2006	Lindsay Thomas	Second Team
2005	Lindsay Thomas	Third Team
2004	Lindsay Thomas	Second Team
2003	Shannon Strecker	Second Team
1982	Janie Schieffelin	Fourth Team
1981	Kathy Lightfoot	Fourth Team

ACADEMIC ALL-DISTRICT

2014	Caitlin Duffy
2006	Lindsay Thomas
2004	Lindsay Thomas
2003	Ashley Augspurger
	Shannon Strecker
1994	Teresa James
1993	Teresa James
1981	Kathy Lightfoot

NCAA POSTGRADUATE SCHOLARSHIP

1996

WBCA ACADEMIC TOP 25 HONOR ROLL

2013-14Rank: 22; GPA: 3.399

DISTRICT COACH OF THE YEAR

2014	Ryun Williams
1996	Greg Williams

CONFERENCE COACH OF THE YEAR

2014	Ryun Williams	Mountain West
2002	Tom Collen	Mountain West
1999	Tom CollenWAC Mo	ountain Division

CONFERENCE PLAYER OF THE YEAR

002	Angie Gorton	MWC Defensive
999	Becky HammonV	VAC Mountain Division
998	Becky HammonV	VAC Mountain Division
	Heather Haanen W	AC Mtn. Div. Freshman
997	Becky Hammon	WAC Pacific Division
996	Becky Hammon	WAC Freshman

SIXTH PLAYER OF THE YEAR

2013-14	Caitlin Duffy
2011-12	Meghan Heimstra

F

FRESHMAN OF THE YEA	R
2013-14	Ellen Nystrom (co-winner)

ALL-DEFENSIVE TEAM

ALL-DLI LINGIVL ILAIN	
2013-14	Ellen Nystrom
2012-13	Meghan Heimstra
1998-99	Roxanne Manning
1997-98	Sara Farmer
1995-96	Dee Dee Dominguez
1994-95	Dee Dee Dominguez

ALL-FRESHMAN TEAM

2013-14 Ellen Nystrom	
Elin Gustavsson	

ALL-NEWCOMER TEAM

1999-00	Ashley Augspurger
1998-99	Roxanne Manning
1997-98	
1996-97	Jacque Johnson
1995-96	
	Becky Hammon

	ALL-COM	IFERENCE	
	2013-14	Sam Martin	MW, Second Team
		AJ Newton	MW, Second Team
		Ellen Nystrom	MW, Second Team
L		Gritt Ryder	MW, Second Team
L	2012-13		
L			Honorable Mention
L	2011-12	Kim Mestdagh	MW, First Team
L		Sam Martin	MW, Second Team
L	2010-11	Kim Mestdagh	MW, Second Team
١.		Sam Martin	MW, Third Team
Ŀ	2009-10	Kim Mestdagh	MW, Second Team
L	2007-08	Sara Hunter	MW, Third Team
	2006-07	Sara Hunter	MW, Third Team
L	2005-06	Melissa Dennett	MW, Third Team
	2004-05	Melissa Dennett	MW, Second Team
		Lindsay Thomas	MW, Third Team
	2003-04		MW, Second Tea
		Melissa Dennett	MW, Third Team
L			MW, Third Team
L			MW, Honorable Mention
		Jasai Ferrucho	MW, Honorable Mention
	2002-03		MW, First Team
			MW, Second Team
			MW, Third Team
t			MW, Honorable Mention
t	2001-02		MW, Second Team
n			MW, First Team
	2000-01		MW, First Team
			MW, Second Team
e			MW, Honorable Mention
n			MW, First Team
n	1998-99		WAC Mountain, First Team
n		Becky Hammon	WAC Mountain, First Team
1			AC Mountain, Second Team
n	1997-98		WAC Mountain, First Team
			WAC Mountain, First Team
	1996-97	Katie Cronin	WAC Pacific, First Team
y a			WAC Pacific, First Team
a	1995-96	Becky Hammon	WAC First Team
			WAC First Team
)			WAC Honorable Mention
1	1001.05		WAC Honorable Mention
	1994-95		WAC First Team
n	1000.04		WAC Honorable Mention WAC First Team
a	1993-94		
g	1000.00		WAC Honorable Mention
r	1992-93		WAC Honorable Mention
z			WAC Honorable Mention
z	1000 00		HCAC, First Team
			HCAC, First Team
	1907-00		HCAC, First Team
n	1096-97		HCAC, Honorable Mention
n	100-07		HCAC, Honorable Mention
	1085-86		HCAC, Honorable Mention
			er HCAC, Second Team
r			HCAC, Second ream
g	1082-83	Karen Hosek	
n	1002 00		
n	1981-82		IAIAW, First Team
n			IAIAW, First Team
n		i any Lightroot	



Teresa James, a member of the CSU Athletic Hall of Fame class of 2008, was CSU's first women's basketball All-American in 1996.



AWARD WINNERS

ACADEMIC	ALL-CONFERENCE
2013-14	Caitlin Duffy
	Gabby Frykbo Elin Gustavsson
	Emilie Hesseldal
	Emily Johnson Sam Martin
	Hanne Mestdagh
	AJ Newton
	Alicia Nichols
	Ellen Nystrom Gritt Ryder
	Hayley Thompson
2012-13	Caitlin Duffy LaDeyah Forte
	Emily Johnson
	Sam Martin
	Alicia Nichols Kara Spotton
	Hayley Thompson
2011-12	Taylor Varsho
2011-12	Kelly Hartig Sam Martin
	Hanne Mestdagh
	Kim Mestdagh Kara Spotton
	Hayley Thompson
2010-11	Bonnie Barbee
	Sara Hemmings
	Sam Martin Kim Mestdagh
	Hayley Thompson
2009-10	Bonnie Barbee
2008-09	Sara Hemmings Bonnie Barbee
2000 00	Kandy Beemer
	Kim Mestdagh
	Devran Tanacan Natalie van den Adel
	Chatilla van Grinsven
2007-08	Bonnie Barbee
	Kandy Beemer Kelly Rae Finely
	Sara Hunter
	Emily Neal
	Elle Queen Lauren Young
2006-07	Sara Hunter
	Marilyn Moulton
2005-06	Emily Neal Sara Hunter
	Liz Kramer
	Marilyn Moulto Lindsay Thomas
2004-05	Liz Kramer
	Marilyn Moulton Lindsay Thomas
	Annika Walseth
2003-04	Joy Jenkins
	Marilyn Moulton Lindsay Thomas
2002-03	Ashley Augspurger
	Joy Jenkins
	Shannon Strecker Lindsay Thomas
	Ashley Venekamp
2001-02	Ashley Augspurger
	Angie Gorton Joy Jenkins
	Lisa Narkiewicz
	Shannon Strecker
2000-01	Ashley Venekamp Ashley Augspurger
	Elizabeth English
	Angie Gorton
	Heather Haanen Joy Jenkins
	Lisa Narkiewicz
1000.00	Shannon Strecker
1999-00	Ashley Augspurger Elizabeth English
	Angie Gorton
	Heather Haanen
	Jacque Johnson Roxanne Manning
	Lisa Narkiewicz
1009.00	Shannon Strecker
1998-99	Heather Haanen
86	2014-15 COLORADO STATE WON

Vanessa Espinoza......Dec. 5, 2005

Lindsay Thomas..... Nov. 29, 2004 Melissa Dennett Nov. 22, 2004 Vanessa Espinoza Feb. 23, 2004 Lindsay Thomas..... Jan. 12, 2004 Melissa Dennett Dec. 15, 2003 Joy Jenkins Feb. 17, 2003



Heather Haanen was named MVP of the 2001 Mountain West Conference tournament.

1995-96	Brenda Brunner	Heather Haanen Feb. 21, 2000
	Robin Hamilton	Ashley Augspurger Dec. 13, 1999
	Teresa James	Jacque Johnson Nov. 28, 1999
	Wendy Wormal	Becky Hammon Feb. 28, 1999
1994-95	Teresa James	Becky Hammon Feb. 15, 1999
1993-94	Teresa James	Katie Cronin Feb. 8, 1999
	Sara Meadows	Becky Hammon Feb. 1, 1999
	Wendy Wormal	Katie Cronin Dec. 28, 1998
1992-93	Sara Meadows	Becky Hammon Dec. 20, 1998
1991-92	Sara Meadows	Becky Hammon Nov, 23, 1998
		Jacque Johnson Nov. 16, 1998
MW SCHOLAR-ATHLETE		Katie Cronin Feb. 9, 1998
2013-14	Caitlin Duffy	Becky Hammon Dec. 16, 1997
	Emily Johnson	Becky Hammon Dec. 8, 1997
	AJ Newton	Becky Hammon Nov. 24, 1997
	Gritt Ryder	Becky Hammon Feb. 24, 1997
2012-13	Caitlin Duffy	Becky Hammon Jan. 12, 1997
	Emily Johnson	Becky HammonDec. 9, 1996
2011-12	Hanne Mestdagh	Katie Cronin Nov. 26, 1996
	Kara Spotton	Becky Hammon Feb. 19, 1996
	Ashley Wiens	Becky HammonJan. 8, 1996
2010-11	Bonnie Barbee	Becky Hammon Dec. 11, 1996
	Sara Hemmings	Teresa James Nov. 27, 1996
	Sam Martin	Kamie Siddoway Nov. 29, 1994
2009-10	Bonnie Barbee	Teresa James Feb. 14, 1994
	Sara Hemmings	Teresa James Jan. 10, 1994
2008-09	Bonnie Barbee	
	Kandy Beemer	CONFERENCE ALL-TOURNAMENT
2007-08	Bonnie Barbee	2014 Gritt Ryder
	Kandy Beemer	Elin Gustavsson
	Kelly Rae Finley	2008Sara Hunter

2007-08	Bonnie Barbee	2014 Gritt Ryder
	Kandy Beemer	Elin Gustavsson
	Kelly Rae Finley	2008Sara Hunter
	Lauren Young	2002Angie Gorton
	-	2001 Heather Haanen, MVP
CONFERENCE PLAYERS O	F THE WEEK	Lisa Narkiewicz
Sam Martin	Dec. 9, 2013	1999Becky Hammon
Kim Mestdagh	Feb. 13, 2012	1998Becky Hammon
Kim Mestdagh	Nov. 16, 2010	1996 Becky Hammon, MVP
Kim Mestdagh	Nov. 30, 2010	1994Teresa James
Kim Mestdagh	Jan. 25, 2010	Misty Smith

VIRGINIA K. FRANK AWARD

Melissa Dennett	Jan. 24, 2005	VIRGINIA K. FRANK AWARD
Lindsay Thomas	Dec. 27, 2004	2003Ashley Augspurger
Lindsay Thomas	Nov. 29, 2004	1998Becky Hammon
Melissa Dennett	Nov. 22, 2004	1996Teresa James
Vanessa Espinoza	Feb. 23, 2004	1985 Karen Hosek-Kreuzer
Lindsav Thomas	Jan. 12, 2004	1983Deb Spickler
Melissa Dennett	Dec. 15, 2003	1978 Cindy Wittebort

Ashley Augspurger..... Jan. 13, 2003 MENCIMER MEMORIAL AWARD

Angie Gorton	
Ashley AugspurgerJan. 8, 2001 Heather HaanenNov. 27, 2000	1984 Elaine Psenicka

ALL-TIME ALPHABETICAL ROSTER



					ALL-IIIVIE AL	PHABEIIGAL RUSI	ER 🥨
Α		Vanessa Espinoza (5)	2001-06	Malena Magpie (24)	1998-99		
Donna Abernathy	1974-76			Amber Makeever (15)	2010-13	<u>s</u>	
Morgan Ackley (20)	2008-09	<u>F</u>		Mandy Makeever (21)	2010-13	Diane Saba (50)	1983-84
Jan Allen	1976-77	Sara Farmer (12)	1993-98	Roxanne Manning (15)	1997-00	Cynthia Salery (3)	1989-90
Holly Anderson (23,42,50		Alisa Ferrell (11)	1988-89	Sam Martin (12)	2010-14	Ashley Samuelson (23)	2005-06
Alana Arias (34)	2014-Present	Jasai Ferrucho (11, 21)	2000-04	Nya Mason (42)	2006-07	Tawanna Sanders (24,40)	1982-85
Karen Atler	1975-76	Kelly Rae Finley (22)	2005-08	Rene Mares	1976-78	Cassie Sandoval (25)	1988-89
Ashley Augspurger (00)	1999-03	Vicki Fischer (32)	1983-86	Brynn Markle (34)	1993-95	Janie Schieffelin (50)	1978-82
Stine Austgulen (2)	2013-Present	LaDeyah Forte (1)	2011-13	Cathy Marshall	1975-78	Sharon Schmidt (42)	1987-89
Kim Austin (42)	1994-98	Justine (Square) France (1		Sherri McClary (40)	1978-81	Portery Scott (31)	1996-97
-		Jennie Friun (25)	1985-86	Lori McClusky (24)	1985-87	Casie Shepherd (30)	2004-06
<u>B</u>		Gabby Frykbo (14)	2013-14	Kim McCoy	1976-77	Jane Short (14)	1982-85
Rhonda Bainum (25,42)	1991-95	-		Farah McDill (20)	1997-01	Kamie Siddoway (31)	1994-96
Patti Baldi	1974-77	G		Aubrey McFadyen (30)	1996-97	Zoi Simmons (23)	2007-11
Kerry Ballotti (42)	1983-84	Jenny Gallagher (21)	1993-94	Ashley McFarland (33)	2006-07	Lindsay Smith (33)	1994-95
Naomi Bancroft (22)	2005-06	Jodi Garbison (21)	1991-92	Pat McLaughlin	1977-78	Misty Smith (33)	1992-94
Bonnie Barbee (2)	2007-11	Janell Goldsberry (34)	1979-81	Sara Meadows (10,43)	1990-94	Pam Smith (34)	1981-85
Heidi Barron (4,5,35)	1987-89	Becky Golob (24)	1979-80	Bregitta Meek (30)	1979-83	Katie Smock (44)	1996-97
Karen Barth (22)	1985-86	Angie Gorton (12,14)	1998-02	Hanne Mestdagh (4,5)	2011-Present	Deb Spickler (10,12)	1978-82
Kandy Beemer (15)	2007-09	Elin Gustavsson (22)	2013-Present	Kim Mestdagh (5)	2008-12	Kara Spotton (20)	2011-14
Chelly Belanger (24)	1980-81	Jolene Guthard (24)	1995-97	Shelly Metzger (24)	1990-92	Shauna Stone (12)	1987-91
Mary Jo Berenato (24,30)				Melanie Mills (24)	1981-82	Shannon Strecker (50)	1999-03
Rae Ann Blakey	1974-77	H	1007.01	Britney Minor (13)	2007-09	Beth Supensky (42)	1984-86
Karen Bonney (32)	1978-80	Heather Haanen (44,45)	1997-01	Veronika Mirkovic (15)		-	
Katie Borton (22)	1999-03	Jennifer Halbach (23,40)	1984-88	Carrie Moebius	1976-78	T	0000.00
Adrienne Boyd (12)	1998-02	Robin Hamilton (11)	1993-96	Shannon Monahan (21,		Devran Tanacan (1,34)	2008-09
Bambi Brasher	1975-77	Myanne Hamm (21)	2014-Present	Marilyn Moulton (51)	2003-07	Marsha Tate (41)	1997-01
Janet Brown	1976-77	Becky Hammon (25) Colleen Hart (22)	1995-99	Kelly Jo Mullaney (3)	2006-07	Lindsay Thomas (45)	2002-06
Regina Brown	1978-79		1986-87	м		Shante Thomas (15,50)	1990-91 2010-14
Sara Brown (23) Brondo Brunner (20)	2003-04	Kelly Hartig (13) Doniene Hedges	2010-12	N	1999-03	Hayley Thompson (3)	2010-14
Brenda Brunner (30)	1993-96		1976-80	Lisa Narkiewicz (23) Emily Neal (21)		Janelle Tidyman (22)	
Lisa Brunner Jan Buck	1974-77 1978-79	Meghan Heimstra (11) Sara Hemmings (3,22)	2008-13 2009-11	Sherry Neely (20)	2006-08 1981-85	Bernadette Tillis (1,10) Msur Tor-Agbidye (43)	1989-91 2002-05
Jennifer Buford (22)	1978-79	Mary Henry (44)	1991-92	AJ Newton (0)	2013-Present	Lori Trollinger (21,25)	1986-88
Jenniner Buloru (22)	1990-99	Emilie Hesseldal (4)	2013-Present	Alicia Nichols (24)	2013-Flesell 2012-14	Hannah Tvrdy (10)	2014-Present
c		Kittie Hook	1977-78	Molly Nohr (20)	2012-14	nailliail Tviuy (10)	2014-FIESEIII
<u>C</u> Jan Caldwell	1974-75	Cindy Hoppe (24,34)	1987-92	Ellen Nystrom (13)	2003-07 2013-Present	U	
Cassie Calwell (32)	1999-00	Karen Hosek-Kreuzer (22)		Liten Nysuoni (13)	2013-1163611	Amaka Uzomah (3)	2007-09
Jackie Campbell (24)	1999-03	Morgan Hunt (23)	2011-13	0		Alliana Uzullali (3)	2007-03
Debbie Carson (12,14)	1991-93	Sara Hunter (4)	2004-08	Kylee O'Dwyer (31)	2003-05	v	
Janice Charles (15,32)	1985-87	Marcia Hutchinson	1977-78	Tammy Olsen (52)	1983-84	Natalie van den Adel (10)	2008-10
Carlyn Chavez (14)	2011-13	Interola Platoninoon	10/1/10	Holli Omori (3,10,43)	1986-89	Sarah Van Diepen (32,42)	1990-91
Alison Cheney (21)	2008-09	1		Kris Osterberg (22,43,4		Heidi Van Engen (44)	1993-95
Linda Chittum	1977-79	Debbie Isaac (44,45)	1987-91	Katrina Ottesen (22)	2012-13	Chatilla van Grinsven (1)	2008-11
Erin Cooke (54)	2009-10	Debbie 13446 (44,45)	1307 31	Nati ina Ottosofi (22)	2012 13	Taylor Varsho (13)	2012-13
Juanise Cornell (35)	2006-09	J		Р		Ashley Venekamp (3)	2001-04
Lori Coulter	1979-80	Teresa James (45)	1992-96	Jamie Patrick (14)	2014-Present	noney vonokamp (o)	2001 04
Joyce Cousseins (5)	2005-06	Joy Jenkins (33)	2000-04	Deb Pelekoudas (10)	1982-86	w	
Gina Crawley (14)	1988-89	Dametra Johnson (32)	1988-90	Ronda Peterson	1974-76	Annika Walseth (21)	2003-05
Mary Ann Creadon	1974-75	Emily Johnson (10)	2012-14	Zenarae Pieters (50)	1993-98	Dee Walsh	1974-76
Katie Cronin (33)	1995-99	Jacque Johnson (10)	1996-00	Lori Pivonka (12)	1978-80	Jill Watkins (20,30)	1996-99
Diana Crowl	1977-78			Meixandra Porter (32)	2009-11	Ruth Welke	1976-77
Penny Curry (14)	1980-81	к		Kathy Price (14)	1981-82	Victoria Wells (1)	2013-Present
2	51	Chantel Kennedy (24)	2009-11	Lara Price (43)	1985-86	Nina Whalen	1976-77
D		Stephanie Kindreich (15)	2000-01	Sydney Price (11)	2004-06	Keyora Wharry	2014-Present
Kirstin Daly (00,11)	1989-93	Barb Koenig (24)	1992-93	Carla Pruitt (20)	1991-92	Kate Whiteside (11)	1998-01
Tangie Daniels (12)	1982-86	Janice Kollath	1974-76	Elaine Psenicka (44,45)	1980-84	Leslie Whiting (40)	1981-82
Rosanne Dellenbach	1978-79	Liz Kramer (15)	2004-06			Ashley Wiens (2)	2011-12
Melissa Dennett (32)		Michaela Kristula	1975-76	Q		Brianna Willhite (33)	2004-06
Lynn DePass	1976-77	Katie Krusick (14,22)	1987-91	Pat Quayle	1974-76	Val Willhoit (21)	2002-03
Darla DeRuiter (52)	1984-86	Lisa Kunkel	1978-79	Elle Queen (11)	2007-Present	Laura Williams	1979-80
Amy Diesburg (32)	1991-93					Zerphayne Willis	1975-79
Sharla Dix (14)	1979-80	L		R		Nikki Wilson (10)	1994-95
Dee Dee Dominguez (20)	1992-96	Jane Lange (52)	1979-83	Shannon Randles (32)	1995-99	Cindy Wittebort (35)	1974-78
Caitlin Duffy (33)	2012-14	Amy Largent (30,40)	1991-92	Jean Rasner	1974-78	Da'Love Woods (20)	2002-03
,		Lindsay Laur (11)	2006-07	Carine Reimink (32)	2007-09	Wendy Wormal (22)	1991-96
E		Kathy Lightfoot (42)	1980-82	Becky Rhoades	1975-76		
Sarah Eckhoff (15)	1991-93	Christie Lindblom (32)	1980-83	Renee Rich (34,50)	1984-88	Y	
Janice Ede (50)	1987-89	Keleigh Logan (11,32,51)		Raysha Ritter (10)	2006-07	Lauren Young (5)	2007-08
Deb Ekborg (30)		Traci Lounsbury (24)	1983-84	Jodi Robers (33)	1985-89		
	1977-79	Traci Lourisbury (24)					
Sue Ellis (22)	1977-79 1976-80	Mary Lovenstein (54)	1983-84	Tanya Robinson (11,21,	45) 1989-91	Ζ	
				Tanya Robinson (11,21, Debbie Rubner	45) 1989-91 1974-75	Z Raquel Zenon (32)	1994-95
Sue Ellis (22)	1976-80	Mary Lovenstein (54)	1983-84		,		1994-95
Sue Ellis (22) Taylor Ely (23)	1976-80 2014-Present	Mary Lovenstein (54)	1983-84	Debbie Rubner	1974-75		1994-95



ALL-TIME COACHING RECORDS

				ſ	Conferenc	e			Overall			
Year	Coach	W	L	Pct.	Pts.	Opp.	Finish	W	L	Pct.	Pts.	Opp.
1974-75	Kathleen Wallace	-	-	-	-	-	-	11	6	.647	956	834
1975-76	Paul Havenar	-	-	-	-	-	-	3	14	.176	815	1,009
1976-77	Paul Havenar	0	13	.000	724	925	14th	3	16	.158	1,128	1,361
1977-78	Ann Matlock	2	11	.154	837	1058	13th	6	13	.316	1,270	1,431
1978-79	Ann Matlock	1	12	.077	820	1062	14th	7	19	.269	1,615	1,792
1979-80	Ann Matlock	2	8	.200	765	913	-	11	14	.440	1,967	2,016
1980-81	Ann Matlock	5	5	.500	726	714	-	17	14	.548	2,341	2.236
1981-82	Ann Matlock	6	4	.600	728	691	-	23	9	.719	2,512	2,127
1982-83	Ann Matlock	5	6	.455	773	794	3rd	14	13	.519	1,862	1,926
1983-84	Lee Swayze	4	6	.400	602	642	4th	12	15	.444	1,764	1,816
1984-85	Lee Swayze	4	8	.333	762	856	5th	13	15	.464	1,805	1,811
1985-86	Lee Swayze	4	8	.333	715	855	4th	7	21	.333	1,596	1,951
1986-87	Brian Berger	3	9	.250	682	770	6th	9	19	.321	1,706	1,830
1987-88	Brian Berger	3	7	.300	569	663	5th	13	15	.464	1,717	1,817
1988-89	Brian Berger	3	7	.300	681	715	T4th	13	15	.464	1,857	1,857
1989-90	Brian Berger							9	6	.600	942	854
	Jan Martin*	3	7	.300	729	740	4th	3	10	.231	908	962
1990-91	Greg Williams	4	8	.333	739	903	5th	11	16	.407	1,688	1,862
1991-92	Greg Williams	3	11	.214	969	1143	7th	8	19	.296	1,916	2,143
1992-93	Greg Williams	4	10	.286	881	970	T6th	13	14	.481	1,850	1,834
1993-94	Greg Williams	5	9	.357	885	937	T5th	15	14	.517	1,914	1,857
1994-95	Greg Williams	6	8	.429	827	903	4th	14	13	.519	1,777	1,803
1995-96	Greg Williams	12	2	.857	1,044	867	T1st	26	5	.839	2,248	1,963
1996-97	Greg Williams	12	4	.750	1,128	979	2nd-P	21	7	.750	2,078	1,782
1997-98	Tom Collen	11	3	.786	1,122	888	1st-M	24	6	.800	2,426	2,003
1998-99	Tom Collen	14	0	1.000	1,156	820	1st-M	33	3	.917	2,856	2,254
1999-00	Tom Collen	9	5	.643	986	901	T3rd	23	10	.697	2,355	2,083
2000-01	Tom Collen	10	4	.714	958	849	2nd	25	7	.781	2,294	2,023
2001-02	Tom Collen	12	2	.857	925	812	1st	24	7	.774	2,207	1,870
2002-03	Chris Denker	8	6	.571	914	830	T3rd	21	13	.618	2,262	2,078
2003-04	Chris Denker	8	6	.571	915	840	4th	17	12	.586	1,927	1,754
2004-05	Chris Denker	6	8	.429	822	861	6th	15	13	.536	1,811	1,694
2005-06	Jen Warden	2	14	.125	990	1190	8th	9	20	.310	1,888	2,118
2006-07	Jen Warden	3	13	.188	889	1100	8th	8	21	.276	1,710	1,938
2007-08	Jen Warden	0	16	.000	782	1,095	9th	4	28	.125	1,729	2,189
2008-09	Kristen Holt	4	12	.250	948	1,054	8th	10	21	.323	1,833	2,014
2009-10	Kristen Holt	5	11	.313	948	1,040	8th	13	17	.433	1,811	1,894
2010-11	Kristen Holt	7	9	.438	923	1,020	4th	14	16	.467	1,812	1,898
2011-12	Kristen Holt	9	5	.643	886	803	3rd	13	17	.433	1,812	1,803
2012-13	Ryun Williams	7	9	.438	898	940	6th	11	19	.367	1,688	1,784
2013-14	Ryun Williams	15	3	.833	1,313	1,026	1st	25	8	.758	2,377	2,061
Total	12 Coaches	221	289	.433	32,961	34,169		571	560	.505	75,030	74,332

*Jan Martin served as interim coach the last 13 games of 1990. P - Pacific Division of WAC; M - Mountain Division of WAC



COMPOSITE COA	CHING REC	ORDS				
Coach	Yrs	Years	Games	W	L	Pct.
Kathleen Wallace	1974-75	1	17	11	6	.667
Paul Havenar	1975-77	2	36	6	30	.167
Ann Matlock	1977-83	6	160	78	82	.488
Lee Swayze	1983-86	3	83	32	51	.386
Brian Berger	1986-90	3.5	99	44	55	.444
Jan Martin	1990	0.5	13	3	10	.231
Greg Williams	1990-97	7	196	108	88	.551
Tom Collen	1997-02	5	162	129	33	.796
Chris Denker	2003-05	3	91	53	38	.582
Jen Warden	2005-08	3	90	21	69	.233
Kristen Holt	2008-12	4	121	50	71	.413
Ryun Williams	2012-	2	63	36	27	.571
Total		40	1,131	571	560	.505



In his seven seasons (1990-97) on the Rams' sideline, Greg Williams coached more games (196) than any coach in CSU history. Tom Collen won nearly 80 percent of his games as coach of Colorado State and led the Rams to the 1999 NCAA Sweet 16. Kathleen Wallace

First head coach in program history Record: 11-6 (.647) One season: 1974-75

1974-75 (11-6)

1314 10	(11.0)	
01-09	Denver W, 93-21	11-17
01-17	Utah State L, 49-56	11-18
01-18	Weber State W, 52-46	12-05
01-24	at New Mexico W, 55-52	12-09
01-25	at New Mexico State L, 49-52	01-10
01-29	at Wyoming W, 69-46	01-20
01-31	Colorado W, 74-53	01-21
02-06	at Colorado W, 81-42	01-26
02-14	at BYU L, 53-60	01-27
02-15	at Utah L, 32-49	01-28
02-19	at Northern Colorado L, 45-72	02-03
02-21	Arizona State W, 46-40	02-04
02-22	Arizona W, 57-46	02-10
02-28	Northern Colorado W, 64-53	02-11
03-01	Wyoming W, 40-39	02-17
03-05	#Utah W, 52-46	02-18
03-07	#Utah State L, 45-61	02-25
# IAIAW	Regionals, Flagstaff, Ariz.	03-02

Paul Havenar



Second head coach in program history Record: 6-30 (.167) Two seasons: 1975-77

1075 76 (0 14)

19/5-/	b (3-14)	12-0
11-20	Colorado L, 38-53	12-0
12-12	Wyoming L, 40-50	12-1
01-15	New Mexico L, 47-69	01-0
01-16	New Mexico State L, 44-61	01-0
01-17	UTEP W, 55-51	01-0
01-23	at Colorado L, 48-85	01-0
01-28	at Colorado L, 41-70	01-1
02-06	BYU L, 54-58	01-1
02-07	Utah L, 37-44	01-1
02-09	Northern Colorado L, 59-61	01-2
02-12	at Arizona L, 39-56	01-2
02-13	at Arizona State L, 51-57	02-0
02-14	at Northern Arizona W, 70-52	02-0
02-20	at Northern Colorado L, 54-63	02-0
02-21	at Wyoming W, 48-38	02-1
02-27	at Utah State L, 43-78	02-1
02-28	at Weber State L, 47-63	02-1

1976-77 (3-16, 0-13 IAIAW)

12-03	at Colorado L, 79-90	02-2
12-10	at Northern Colorado L, 74-87	^ Wie
12-18	at Wyoming W, 70-58	
01-05	Phillips L, 48-82	1979
01-06	Graceland W, 74-63	11-13
01-07	Oklahoma W, 59-56	11-16
01-14	*Colorado L, 40-62	11-17
01-28	*at BYU L, 54-79	11-27
01-29	*at Utah L, 46-83	12-0
02-03	*Arizona L, 70-82	12-04
02-04	*Arizona State L, 49-79	12-07
02-05	*Northern Arizona L, 49-56	12-10
02-11	*Northern Colorado L, 56-73	12-29
02-12	*WyomingL, 52-55	12-30
02-18	*Utah State L, 64-65	01-04
02-19	*Weber State L, 64-74	01-1
02-24	*at New Mexico L, 69-86	01-12
02-25	*at New Mexico St L, 63-77	01-14
02-26	*at UTEP L, 48-54	01-15
		01-1



Third head coach in program history Record: 78-82 (.488) Six seasons: 1977-83

1977-78 (6-13, 2-11 JAIAW)

19/1-/0	(0-13, Z-11 IAIAW)	
11-17	at Colorado	L, 62-86
11-18	at Denver	W, 81-58
12-05	at Wyoming	W, 87-75
12-09	Rocky Mtn. College	W, 69-67
01-10	at Denver	W, 76-70
01-20	*UTEP	L, 67-71 (ot)
01-21	*New Mexico State	L, 69-89
01-26	Northern Colorado	L, 58-67
01-27	*Northern Arizona	W, 71-58
01-28	*Arizona State	L, 61-86
02-03	*Arizona	L, 44-71
02-04	*New Mexico	L, 50-85
02-10	*at BYU	
02-11	*at Utah	L, 52-81
02-17	*Weber State	L, 88-92
02-18	*Utah State	L, 51-91
02-25	*Wyoming	L, 74-89
03-02	*Colorado	
03-04	*Northern Colorado	L, 68-83

1978-79 (7-19, 1-12 IAIAW) 11-0

11-03	at Denver L, 54-55
11-14	Denver L, 70-72
11-17	Colorado L, 60-83
11-27	Northern Colorado W, 71-49
11-30	Western Wyoming W, 82-40
12-02	at Southern Colorado L, 48-49
12-09	at Colorado Mines W, 72-29
12-15	Texas A&M L, 54-65
01-03	^Nebraska-OmahaL, 41-80
01-04	^at Wichita State W, 78-74
01-05	^Phillips L, 51-64
01-09	Colorado Mines W, 65-49
01-13	*at Colorado L, 55-97
01-15	Southern Colorado W, 58-41
01-19	*at Northern Colorado L, 54-60
01-26	*at New Mexico State L, 53-73
01-27	*at UTEP W, 63-55
02-02	*Arizona State L, 76-77
02-03	*Northern Arizona L, 77-82
02-09	*New Mexico L, 49-78
02-10	*Arizona L, 73-78
02-16	*Utah L, 67-71
02-17	*BYU L, 72-101
02-23	*at Utah State L, 59-99
02-24	*at Weber State L, 51-97
02-28	*Wyoming L, 62-74
^ Wichit	a State Tournament, Wichita, KS

1979-80 (11-14, 2-8 IAIAW) 1-1

11-13	Air Force	L, 83-94
11-16	at Colorado	L, 48-112
11-17	South Dakota	W, 63-51
11-27	at Colorado College	W, 70-67
12-01	at Northern Colorado	W, 86-63
12-04	Colorado College	W, 95-82
12-07	Colorado Mines	W, 121-39
12-10	at Air Force	L, 79-84
12-29	^Montana	W, 72-66 (ot)
12-30	^at Montana State	L, 67-77
01-04	Denver	W, 90-72
01-10	*UTEP	W, 81-72
01-12	*New Mexico	L, 61-79
01-14	lowa	L, 67-74
01-15	at Colorado Mines	W, 99-64
01-18	*at Utah	L, 78-87
01-19	*at BYU	L, 67-138
01-25	*at Wyoming	L, 83-93
02-08	*at New Mexico	L, 65-81
02-09	*at UTEPI	, 104-115 (2ot)
02-15	*BYU	
02-16	*Utah	L, 66-77

YEAR-BY-YEAR RESULTS

02-23	*Wyoming L, 74-88
02-29	Utah State L, 75-84
03-01	Northern Colorado W, 89-74
^Monta	na St. Christmas Tourn., Bozeman, MT

1980-81 (17-14, 5-5 IAIAW)

1980-81	(17-14, 5-5 IAIAW)		
11-18	at Air Force W, 82-71		
11-22	at Colorado College W, 86-76		
11-25	Northern Colorado W, 93-59		
11-28	Eastern Washington L, 64-71		
11-29	Colo. Women's Coll W, 86-69		
12-04	^Oregon State L, 71-96		
12-05	^Weber StateL, 64-88		
12-06 12-09	^Cal State L.A W, 93-71		
12-09	Winnipeg		
12-12	Colorado College W, 70-64 Baylor L, 67-75		
12-19	Colorado I 77-04		
01-05	ColoradoL, 77-94 !Northern ColoradoW, 84-56		
01-05	lat Wyoming		
01-10	*UTEP L, 62-66		
01-13	Southern Colorado W, 86-71		
01-17	*Wyoming. W. 86-59		
01-22	*at Utah L, 71-85		
01-23	*at BYU L, 80-104		
01-27	at Colo. Women's L, 69-80		
01-30	\$Ohio State L, 66-67		
01-31	\$National College. L. 67-72		
02-03	Southern Colorado W, 83-70		
02-07	at Denver W, 80-66		
02-13	*at UTEP W, 75-51		
02-14	*at New Mexico W, 66-61		
02-21	*at Wyoming W, 69-54 *New Mexico W, 66-58		
02-24	*New Mexico W, 66-58		
02-25	*Utah L, 73-79		
02-28	*BYU L, 78-97		
03-05	#New Mexico State L, 66-67		
	te, Berkeley, CA; !Wyoming Invite,		
Laramie,	WY; \$Central Missouri State Invite, War-		
rensburg	, MO; #AIAW Regionals, Las Cruces, NM		
1981-82	(23-9, 6-4 IAIAW)		
1981-82 11-19	• (23-9, 6-4 IAIAW) ^North Texas State W, 78-63		
1981-82 11-19 11-20	(23-9, 6-4 IAIAW) ^North Texas State		
1981-82 11-19 11-20 11-21	(23-9, 6-4 IAIAW) ^North Texas State		
1981-82 11-19 11-20 11-21 11-28	(23-9, 6-4 IAIAW) ^North Texas State		
1981-82 11-19 11-20 11-21	(23-9, 6-4 IAIAW) ^North Texas State		
1981-82 11-19 11-20 11-21 11-28 12-04	(23-9, 6-4 IAIAW) ^North Texas State		
1981-82 11-19 11-20 11-21 11-28 12-04 12-05	(23-9, 6-4 IAIAW) ^North Texas State W, 78-63 ^at Utah State W, 92-77 ^California L, 79-87 Colorado Women's W, 105-63 %Arizona State L, 80-94 %CI Irvine W, 77-68 (ot) %Cal State Fullerton L, 59-70 Åir Force W, 82-69		
1981-82 11-19 11-20 11-21 11-28 12-04 12-05 12-06	(23-9, 6-4 IAIAW) ^North Texas State W, 78-63 ^at Utah State W, 92-77 ^California L, 79-87 Colorado Women's W, 105-63 %Arizona State L, 80-94 %CI Irvine W, 77-68 (ot) %Cal State Fullerton L, 59-70 Åir Force W, 82-69		
1981-82 11-19 11-20 11-21 11-28 12-04 12-05 12-06 12-08	(23-9, 6-4 IAIAW) ^North Texas State		
1981-82 11-19 11-20 11-21 11-28 12-04 12-05 12-06 12-08 12-11	(23-9, 6-4 IAIAW) ^North Texas State W, 78-63 ^at Utah State W, 92-77 ^California L, 79-87 Colorado Women's W, 105-63 %Arizona State L, 80-94 %UC Invine W, 77-68 (ot) %Cal State Fullerton L, 59-70 Air Force W, 82-78 %Uersaka W, 89-78 Western State W, 83-68 at Colorado L, 76-79		
1981-82 11-19 11-20 11-21 11-28 12-04 12-05 12-06 12-08 12-11 12-12 12-19 01-01	(23-9, 6-4 IAIAW) ^North Texas State W, 78-63 ^at Utah State W, 92-77 ^Calfornia L, 79-87 Colorado Women's W, 105-63 %Arizona State L, 80-94 %UC Irvine W, 77-68 (ot) %Cal State Fullerton L, 59-70 Air Force W, 82-69 Nebraska W, 89-78 Western State W, 83-68 at Colorado L, 76-79 Montana State W, 84-68		
1981-82 11-19 11-20 11-21 11-28 12-04 12-05 12-06 12-08 12-11 12-12 12-12 12-19 01-01 01-02	(23-9, 6-4 IAIAW) ^North Texas State W, 78-63 ^at Utah State W, 92-77 ^California L, 79-87 Colorado Women's W, 105-63 %Artona State L, 80-94 %Cal State Fullerton L, 59-70 Air Force W, 82-69 Nebraska W, 89-78 Western State W, 89-76 Mostana State W, 68-61 at Olorado L, 76-79 Montana State W, 68-61 at Wyoming L, 68-61		
1981-82 11-19 11-20 11-21 12-04 12-05 12-06 12-08 12-11 12-12 12-19 01-01 01-02 01-05	(23-9, 6-4 IAIAW) ^North Texas State W, 78-63 ^at Utah State W, 92-77 ^California L, 79-87 Colorado Women's W, 105-63 %Arizona State L, 80-94 %UC Invine W, 77-68 (ot) %Cal State Fullerton L, 59-70 %Lastare Fullerton L, 59-70 western State W, 82-69 Nebraska W, 89-78 Western State L, 68-70 Montana State W, 68-61 *at Wyoming L, 68-81 Southern Colorado W, 118-54		
1981-82 11-19 11-20 11-21 12-04 12-05 12-06 12-08 12-11 12-12 12-19 01-01 01-02 01-05 01-07	(23-9, 6-4 IAIAW) ^North Texas State W, 78-63 ^at Utah State W, 92-77 ^California L, 79-87 Colorado Women's W, 105-63 %Arizona State L, 80-94 %Cal Invine W, 77-68 (ot) %Cal State Fullerton L, 59-70 Air Force W, 82-68 Air Force W, 82-68 Air Force W, 82-68 Air Colorado L, 76-79 Montana State W, 68-61 *at Woyming L, 68-81 Southern Colorado W, 118-54 *BVU W, 88-86		
1981-82 11-19 11-20 11-21 11-28 12-04 12-05 12-06 12-08 12-11 12-12 12-19 01-01 01-02 01-05 01-07 01-09	(23-9, 6-4 IAIAW) ^North Texas State W, 78-63 ^At Utah State W 92-77 ^California L, 79-87 Colorado Women's W, 105-63 %Artona State L, 80-94 %UC Irvine W, 77-68 (ot) %Cal State Fullerton L, 59-70 Air Force W, 82-69 Nebraska W, 89-78 Western State W, 89-76 Montana State W, 68-61 *at Wyoming L, 68-61 *at Wyoming L, 68-61 *at Wyuming W, 88-80 *BYU W, 88-80		
1981-82 11-19 11-20 11-21 11-28 12-04 12-05 12-06 12-06 12-08 12-11 12-12 12-12 12-19 01-01 01-02 01-05 01-07 01-09 01-13	(23-9, 6-4 IAIAW) ^North Texas State W, 78-63 ^at Utah State W, 92-77 ^California L, 79-87 Colorado Women's W, 105-63 %Arizona State L, 80-94 %UC Irvine W, 77-68 (ot) %Cal State Fullerton L, 59-70 Air Force W, 82-78 Western State W, 83-68 at Colorado L, 76-79 Montana State W, 68-61 *at Wyoming L, 68-81 Southern Colorado W, 118-54 *BYU W, 88-80 *Utah W, 79-66		
1981-82 11-19 11-20 11-21 11-28 12-04 12-05 12-08 12-11 12-12 12-19 01-01 01-02 01-05 01-07 01-07 01-03 01-13 01-15	(23-9, 6-4 IAIAW) ^North Texas State W, 78-63 ^at Utah State W, 92-77 ^California L, 79-87 Colorado Women's W, 105-63 %Anizona State L, 80-94 %UC Irvine W, 77-68 (ot) %Cal State Fullerton L, 59-70 %Ir Force W, 82-68 Air Force W, 82-68 4 Colorado L, 76-79 Montana State W, 68-61 * at Woyming L, 68-81 Southern Colorado W, 118-54 *BYU W, 88-80 *Utah W, 79-66 at Southern Colorado W, 74-63 at Southern Colorado W, 74-63		
1981-82 11-19 11-20 11-21 12-05 12-06 12-08 12-11 12-12 12-12 12-19 01-01 01-02 01-05 01-07 01-09 01-15 01-16	(23-9, 6-4 IAIAW) ^North Texas State W, 78-63 ^at Utah State W 92-77 ^California L, 79-87 Colorado Women's W, 105-63 %Artona State L, 80-94 %UC Irvine W, 77-68 (ot) %Cal State Fullerton L, 59-70 Air Force W, 82-69 Nebraska W, 89-76 Western State W, 88-76 Wostern State W, 68-61 *at Wyoming L, 68-61 *at Wyoming L, 68-61 *Utah W, 74-63 Southern Colorado W, 714-53 *Utah W, 74-63 at Southern Colorado W, 74-63 at Southern Colorado W, 74-63 at Southern Colorado W, 92-45 at Colorado College W, 60-61		
1981-82 11-19 11-20 11-21 12-06 12-06 12-08 12-11 12-12 12-19 01-01 01-02 01-02 01-07 01-07 01-09 01-13 01-16 01-28	(23-9, 6-4 IAIAW) ^North Texas State W, 78-63 ^at Utah State W, 92-77 ^California L, 79-87 Colorado Women's W, 105-63 %Arizona State L, 80-94 %Cal State Fullerton L, 59-70 Air Force W, 82-69 Nestars State W, 89-78 Western State W, 89-78 Western State W, 89-78 Western State W, 88-78 Southern Colorado L, 76-79 Montana State W, 88-80 * at Wyoming L, 68-81 Southern Colorado W, 74-63 at Northern Colorado W, 74-66 at Northern Colorado W, 24-45 at Colorado College W, 66-88 at Colorado W, 82-45		
1981-82 11-19 11-20 11-21 12-04 12-05 12-06 12-06 12-08 12-11 12-12 12-19 01-01 01-02 01-05 01-07 01-07 01-07 01-13 01-15 01-16 01-28 01-30	(23-9, 6-4 IAIAW) ^North Texas State W, 78-63 ^at Utah State W, 92-77 ^California L, 79-87 Colorado Women's W, 105-63 %Arizona State L, 80-94 %UC Irvine W, 77-68 (ot) %Cal State Fullerton L, 59-70 År Force W, 82-69 Nebraska W, 89-78 Western State W, 83-68 at Colorado L, 76-79 Montana State W, 68-61 *at Woyoming L, 68-81 Southern Colorado W, 79-66 at Southern Colorado W, 92-45 at Southern Colorado W, 92-45 at Southern Colorado W, 92-45 at Colorado College W, 66-38 *at New Mexico W, 83-58 *at New Mexico W, 83-58		
1981-82 11-19 11-20 11-21 12-04 12-05 12-06 12-08 12-11 12-12 12-19 01-01 01-02 01-05 01-07 01-09 01-15 01-15 01-16 01-28 01-30 02-05	(23-9, 6-4 IAIAW) ^North Texas State W, 78-63 ^At Utah State W 92-77 ^California L, 79-87 Colorado Women's W, 105-63 %Arizona State L, 80-94 %UC Irvine W, 77-68 (ot) %Cal State Fulleton L, 59-70 Air Force W, 82-69 Nebraska W, 89-76 Western State W, 88-76 Wostern State W, 88-76 Southern Colorado L, 76-79 Montana State W, 68-61 *at Wyoming L, 68-61 *at Wyoming K, 68-61 *at Wyoming K, 88-80 *Utah W, 77-66 at Southern Colorado W, 74-63 at Southern Colorado W, 92-45 at Colorado College W, 63-58 *at Utah W, 93-56		
1981-82 11-19 11-20 11-21 12-04 12-06 12-06 12-08 12-11 12-12 12-19 01-01 01-02 01-05 01-07 01-09 01-13 01-16 01-28 01-305 02-06	(23-9, 6-4 IAIAW) ^North Texas State W, 78-63 ^at Utah State W, 92-77 ^California L, 79-87 Colorado Women's W, 105-63 %Arizona State L, 80-94 %Cal State Fullerton L, 59-70 Ar Force W, 82-69 Nestern State W, 89-78 Western State W, 89-78 Western State W, 89-78 Mortnan State W, 68-61 *at Wyoming L, 68-61 *at Wyoming L, 68-61 *utah W, 79-66 at Northern Colorado W, 92-45 at Colorado College W, 66-38 *at New Mexico W, 88-58 *at New Mexico W, 83-55 *at New Mexico W, 83-55 *at UTEP W, 75-70 *at Utah L, 59-74 *at Utah L, 59-74		
1981-82 11-19 11-20 11-21 11-28 12-04 12-05 12-08 12-11 12-12 01-01 01-02 01-05 01-07 01-07 01-07 01-07 01-13 01-15 01-16 01-28 01-30 02-05 02-09	(23-9, 6-4 IAIAW) ^North Texas State W, 78-63 ^at Utah State W, 92-77 ^California L, 79-87 Colorado Women's W, 105-63 %Arizona State L, 80-94 %UC Invine W, 77-68 (ot) %Cal State Fullerton L, 59-70 Air Force W, 82-69 Nestars State W, 89-78 Western State W, 83-68 4 Colorado L, 76-79 Montana State W, 68-61 *at Wyoming L, 68-81 Southern Colorado W, 79-66 at Northern Colorado W, 92-45 at Colorado College W, 66-38 *at Wy Mexico W, 83-58 *at UTEP W, 75-70 *at Utah L, 59-74 *at BVU L, 67-88 Utah State W, 77-86		
1981-82 11-19 11-20 11-21 11-28 12-04 12-06 12-08 12-11 12-12 12-12 01-01 01-02 01-05 01-05 01-07 01-09 01-13 01-16 01-28 01-30 02-05 02-06 02-01	(23-9, 6-4 IAIAW) ^North Texas State W, 78-63 ^At Utah State W 92-77 ^California L, 79-87 Colorado Women's W, 105-63 %Arizona State L, 80-94 %UC Irvine W, 77-68 (ot) %Cal State Fullerton L, 59-70 Air Force W, 82-69 Nebraska W, 89-76 Western State W, 89-76 Wostern State W, 68-61 *at Wyoming L, 68-61 *at Wyoming L, 68-61 *Utah W, 74-63 Southern Colorado W, 74-63 at Colorado College W, 82-69 *Utah W, 79-66 at Colorado College W, 63-58 *at Uter W, 83-58 *at Uter W, 74-63 *at Uter W, 75-70 *at Uter W, 75-70 *at Uter W, 75-70 *at BYU L, 67-788 Utah State W, 78-55 *UTEP W, 82-55		
1981-82 11-19 11-20 11-21 11-28 12-04 12-05 12-08 12-11 12-12 01-01 01-02 01-05 01-07 01-07 01-07 01-07 01-13 01-15 01-16 01-28 01-30 02-05 02-09	(23-9, 6-4 IAIAW) ^North Texas State W, 78-63 ^At Utah State. W, 92-77 ^California L, 79-87 Colorado Women's W, 105-63 %Arizona State L, 80-94 %UC Irvine W, 77-68 (ot) %Cal State Fullerton L, 59-70 Air Force W, 82-69 Nebraska W, 89-78 Western State W, 80-76 Montana State W, 68-61 at Wooring L, 68-61 sat Colorado W, 74-63 Southern Colorado W, 74-63 at Southern Colorado W, 74-63 at Colorado College W, 63-58 * at Nyuming L, 68-61 * Thern Colorado W, 74-63 at Colorado College W, 68-61 * BYU W, 88-80 * Utah Southern Colorado W, 74-63 at Colorado College W, 68-58 * at New Mexico W, 83-58 * at UTEP W, 75-70 * at UTEP W, 78-56 Utah		
1981-82 11-19 11-20 11-21 12-06 12-08 12-04 12-08 12-04 12-08 12-12 12-08 12-12 12-08 01-01 01-05 01-05 01-05 01-05 01-07 01-09 01-03 01-15 01-18 01-28 01-30 02-05 02-09 02-11 02-13 02-13	(23-9, 6-4 IAIAW) ^North Texas State W, 78-63 ^At Utah State. W, 92-77 ^California L, 79-87 Colorado Women's W, 105-63 %Arizona State L, 80-94 %UC Irvine W, 77-68 (ot) %Cal State Fullerton L, 59-70 Air Force W, 82-69 Nebraska W, 89-78 Western State W, 80-76 Montana State W, 68-61 at Wooring L, 68-61 sat Colorado W, 74-63 Southern Colorado W, 74-63 at Southern Colorado W, 74-63 at Colorado College W, 63-58 * at Nyuming L, 68-61 * Thern Colorado W, 74-63 at Colorado College W, 68-61 * BYU W, 88-80 * Utah Southern Colorado W, 74-63 at Colorado College W, 68-58 * at New Mexico W, 83-58 * at UTEP W, 75-70 * at UTEP W, 78-56 Utah		
1981-82 11-19 11-20 11-21 12-06 12-06 12-08 12-01 12-08 12-12 12-12 12-19 01-02 01-02 01-02 01-02 01-02 01-03 01-13 01-15 01-16 01-28 01-30 02-06 02-09 02-11 02-13	(23-9, 6-4 IAIAW) ^North Texas State W, 78-63 ^At Utah State. W, 92-77 ^California L, 79-87 Colorado Women's W, 105-63 %Arizona State L, 80-94 %UC Irvine W, 77-68 (ot) %Cal State Fullerton L, 59-70 Air Force W, 82-69 Nebraska W, 89-78 Western State W, 80-76 Montana State W, 68-61 at Wooring L, 68-61 sat Colorado W, 74-63 Southern Colorado W, 74-63 at Southern Colorado W, 74-63 at Colorado College W, 63-58 * at Nyuming L, 68-61 * Thern Colorado W, 74-63 at Colorado College W, 68-61 * BYU W, 88-80 * Utah Southern Colorado W, 74-63 at Colorado College W, 68-58 * at New Mexico W, 83-58 * at UTEP W, 75-70 * at UTEP W, 78-56 Utah		
1981-82 11-19 11-20 11-21 12-04 12-04 12-05 12-04 12-08 12-01 12-08 12-01 12-08 01-07 01-02 01-05 01-07 01-03 01-05 01-06 01-08 01-03 02-05 02-06 02-09 02-01 02-11 02-13 02-13 02-13 02-23	(23-9, 6-4 IAIAW) ^North Texas State W, 78-63 ^At Utah State. W, 92-77 ^California L, 79-87 Colorado Women's W, 105-63 %Arizona State L, 80-94 %UC Irvine W, 77-68 (ot) %Cal State Fullerton L, 59-70 Air Force W, 82-69 Nebraska W, 89-78 Western State W, 80-76 Montana State W, 68-61 at Wooring L, 68-61 sat Colorado W, 74-63 Southern Colorado W, 74-63 at Southern Colorado W, 74-63 at Colorado College W, 63-58 * at Nyuming L, 68-61 * Thern Colorado W, 74-63 at Colorado College W, 68-61 * BYU W, 88-80 * Utah Southern Colorado W, 74-63 at Colorado College W, 68-58 * at New Mexico W, 83-58 * at UTEP W, 75-70 * at UTEP W, 78-56 Utah		
1981-82 11-19 11-20 11-21 12-04 12-05 12-08 12-04 12-08 12-04 12-08 12-01 12-08 12-09 01-02 01-02 01-02 01-02 01-02 01-02 01-02 01-03 01-15 01-03 01-05 01-03 01-05 01-03 00-03 000-03 00000000	(23-9, 6-4 IAIAW) ^North Texas State W, 78-63 ^at Utah State W, 92-77 ^California L, 79-87 Colorado Women's W, 105-63 %Arizona State L, 80-94 %Cal State Fullerton L, 59-70 Air Force W, 82-69 Nestern State W, 89-78 Western State W, 89-78 Western State W, 89-78 Western State W, 88-78 Southern Colorado L, 76-79 Montana State W, 68-61 *at Wyoming L, 68-81 Southern Colorado W, 74-63 at Northern Colorado W, 74-66 at Northern Colorado W, 82-45 *at UTEP W, 75-70 *at UTEP W, 75-70 *at BYU L, 67-78 *at BYU L, 67-78 *at Utah L, 59-74 *at BYU L, 67-88 *at New Mexico L, 57-70 *at BYU L, 67-88 Utah State W, 78-55 <td ''<="" td=""><td></td></td>	<td></td>	

03-14 #Utah State..... W, 89-75 ^Utah State Invite, Logan, UT; %Cal. Invite,

Berkeley, CA; #IAIAW Regionals, Boulder, CO

1982-83 (14-13, 5-6 HCAC) 1

11-19	^California W, 76-74
11-20	^at Colorado L, 49-78
11-26	\$Washington State W, 64-48

YEAR-BY-YEAR RESULTS

11-27	\$at Idaho L, 71-93	01-12
12-02	at Colorado L, 56-90	01-19
12-03	Weber State L, 73-94	01-23
12-08	Colorado L, 60-72	01-25
12-31	%Western Oregon W, 74-71	01-26
01-01	%at Chico State W, 61-53	02-02
01-02	%Portland State L, 54-70	02-07
01-12	Utah State W, 78-57	02-09
01-20	*BYU L, 61-89	02-14
01-22	*Utah W, 77-71	02-21
01-28	Northern Colorado W, 70-63	02-23
02-03	at Air Force L, 71-73	03-02
02-05	*Wyoming W, 65-54	03-07
02-08	Baylor W, 67-66	03-09
02-10	*New Mexico State W, 68-67	!Oreg
02-12	*New Mexico W, 70-57	State
02-17	*at BYU L, 62-79	
02-19	*at Utah L, 71-85	1985
02-21	*at Utah State L, 81-84	11-22
02-23	Air Force W, 95-74	11-29
03-01	at Northern Colorado W, 70-56	11-30
03-05	*at Wyoming W, 85-65	12-04
03-10	*at New Mexico L, 61-68	12-11
03-12	*at New Mexico State L, 72-75	12-19
^AVIA La	ady Buff Invite, Boulder, CO; \$Idaho Invite,	12-21

Moscow, ID; %Chico State Invite, Chico, CA

Lee Swayze



Record: 32-51 (.386) Three seasons: 1983-86

1983-84 (12-15 4-6 HCAC)

01-2
02-0
02-0
02-0
02-0
02-1
02-1
02-2
02-2
03-0
03-0
03-0
^Pizz
1986
11-2
11-2
12-0
12-0
12-1
12-1
12-1
12-2
01-0

1984-85 (13-15, 4-8 HCAC)

11-24	Wichita State W, 60-48	01-09
11-29	lat Oregon State L, 58-77	01-10
11-30	!BYU L, 55-76	01-12
12-01	South Dakota L, 65-66	01-14
12-05	Colorado W, 61-56	01-27
12-07	^BYU L, 61-76	01-29
12-08	^Biola W, 73-38	01-31
12-15	Weber State W, 71-55	02-05
12-18	Montana State W, 75-53	02-07
12-29	Nebraska-Omaha W, 71-58	02-10
12-30	UNLV L, 50-60	02-12
01-03	at West Texas State L, 58-75	02-14
01-05	at Oklahoma City L, 63-68	02-21
01-10	Washington State W, 70-42	02-26

12	Mesa College W, 81-60	Ĺ
19	Air Force W, 71-47	
23	*at Utah State L, 71-79	
25	*at Utah L, 46-73	
26	*at BYU L, 63-99	
02	*Wyoming W, 59-57	
07	*New Mexico State L, 57-60	
09	*New Mexico W, 70-56	
14	*Utah L, 68-80	
21	*BYU L, 66-84	
23	*Utah State W, 76-69	
02	*at Wyoming W, 51-47	
07	*at New Mexico L, 65-71	
09	*at New Mexico StL, 70-81(ot)	
egon	State Invite, Corvallis, OR; ^Arizona	
te Dia	al Classic, Tempe, AZ	

1985-86 (7-21.4-8 HCAC)

1202-00	(1-21,4-01			01-0
11-22				01-0
11-29	^Florida Sta	ate	L, 53-68	01-1
11-30	^at Wichita	State	L, 52-71	01-1
12-04	at Air Force		L, 68-71	01-1
12-11	at Colorado		L, 61-89	01-2
12-19				01-2
12-21	West Texas	State	L, 58-80	01-3
01-02	Oregon Sta	te	W, 54-42	02-0
01-07	at Weber St	tate	L, 56-58	02-0
01-09				02-1
01-11		olorado		02-1
01-16	at Nebraska	1-Omaha	L, 63-72	02-1
01-18		n		02-2
01-23	*Utah State		W, 74-73	02-2
01-25				02-2
01-27		State		03-0
01-29		Arizona		^lda
02-02				Ariz
02-03		rizona		
02-06			L, 38-68	198
02-08		exico		11-2
02-15				11-2
02-18				12-0
02-20		ate		12-0
02-22				12-0
03-01		1g		12-1
03-06		CO		12-1
03-08		co State	L, 57-72	12-1
^Pizza H	ut Classic, V	Vichita, KS		12-3
	B	rian Berger		01-0



Dilali Delyei
Fifth head coach in program history
Record: 44-55 (.444)
Three seasons: 1986-89

1986-87 (9-19, 3-9 HCAC) 11-2

1980-87	(9-19, 3-9 HUAU)	UI
11-28	^Stephen F. Austin L, 48-71	02
11-29	^Sam Houston State W, 71-63	02
12-02	Air Force W, 76-59	02
12-06	Idaho State W, 60-52	02
12-10	Colorado L, 64-75	02
12-12	Wichita StateL, 73-74 (2ot)	02
12-13	Cal State Fullerton L, 53-63	02
12-20	Weber State W, 69-60	03
01-01	at Montana State L, 59-67	03
01-03	at Montana L, 46-70	03
01-05	Pennsylvania W, 85-52	^N
01-09	at Oklahoma State L, 47-65	COI
01-10	at Oklahoma L, 58-72	
01-12	at Western Michigan L, 74-84	
01-14	at Detroit L, 55-60	1
01-27	*at Wyoming L, 49-57	
01-29	*Utah L, 41-62	10
01-31	at Air Force W, 76-73	
02-05	*New Mexico State L, 54-79	2
02-07	*New Mexico W, 57-49	
02-10	*at Utah L, 60-72	19
02-12	*at BYU L, 67-84	11
02-14	*at Utah State W, 67-51	11-
02-21	*Wyoming L, 59-77	12
02-26	*at New Mexico L, 49-60	12

02-28	*at New Mexico State L,	54-62
03-05	*BYU L,	62-72
03-07	*Utah State W,	73-45
^Cowgir	I Classic, Stillwater, OK	

1987-88 (13-15, 3-7 HCAC)

1907-00	(13-13, 3-7 HCAC)	
11-27	^SMU	
11-28	^Portland State	W, 71-67
12-04	Montana State	
12-05	Western Illinois	W, 70-51
12-09	Regis	W, 71-62
12-11	\$at Northern Arizona	L, 53-57
12-12	\$Eastern Illinois	
12-17	Denver	
12-30	George Washington	L, 54-69
01-02	at Loyola Marymount	L, 56-67
01-05	at Pepperdine	L, 52-68
01-06	at Cal State LA	W, 67-57
01-09	at Colorado	L, 59-82
01-15	Portland State	W, 74-70
01-16	at Northern Colorado	W, 69-67
01-19	at SW Texas St	L, 68-76
01-20	at Texas San Antonio	L, 55-64
01-23	UTEP	W, 74-57
01-30	*Wyoming	W, 60-51
02-04	*at Utah	L, 35-89
02-06	*at BYU	L, 73-75
02-11	*New Mexico State	L, 59-60
02-13	*Creighton	
02-18	*BYU	W, 74-53
02-20	*Utah	L, 55-65
02-25	*at Creighton	L, 43-61
02-27	*at New Mexico State	L, 54-87
03-05	*at Wyoming	
	Tournament, Moscow, ID; \$No	orthern
Arizona	Tournament, Flagstaff, AZ	

1988-89 (13-15, 3-7 HCAC)

1300 03	(10 10, 0 1 110/10)
11-25	^at Kansas State L, 56-70
11-26	^Eastern Illinois L, 65-82
12-02	Portland W, 75-53
12-03	Idaho L, 60-69
12-09	\$Western Michigan L, 74-80
12-10	\$Northern Iowa W, 60-56
12-16	Cal State LA L, 52-53
12-17	at Regis W, 80-58
12-30	Colorado L, 47-74
01-03	Wisconsin-Green Bay L, 62-77
01-06	Loyola Marymount W, 55-45
01-07	Southwest Texas St W, 85-80
01-13	UTEP W, 67-60
01-14	Texas-San Antonio W, 71-57
01-17	Denver W, 64-48
01-20	Southern Utah W, 80-55
01-27	*at BYU L, 68-88
01-28	*at Utah L, 48-64
02-03	*Creighton W, 80-59
02-04	*New Mexico State L, 71-73
02-08	Northern Colorado W, 53-45
02-11	*Wyoming W, 63-53
02-16	*at New Mexico State L, 65-74
02-18	*at Creighton L, 65-81
02-25	*at Wyoming L, 56-73
03-03	*Utah L, 68-74
03-04	*BYU W, 97-76
03-10	#Utah L, 70-80
^McCall	Pattern Tourn., Manhattan, KS; \$Wis-
consin-G	Green Bay Tourn., Green Bay, WI

Jan Martin

Interim head coach for final 13 games of 1990 Record: 3-10 (.300) One season: 1990

1989-90 (12-16, 3-7 HCAC)

1-24	^Moorhead State V	V,	93-56
1-25	^at Montana State V	V,	64-61
2-01	Pepperdine	L,	50-55
2-02	Weber State V	V,	55-54

12-07	Idaho State L, 50-55	02-01
12-09	Missouri-Kansas City W, 54-48	02-06
12-16	at Metro State W, 74-58	02-08
12-18	Boise State L, 51-54	02-13
12-30	at Colorado L, 61-91	02-15
01-02	at Santa Clara W, 65-60	02-20
01-04	at San Francisco L, 45-53	02-22
01-06	at Portland State L, 52-64	02-29
01-08	at Portland W, 69-65 (ot)	03-05
01-12	Denver W, 79-42	03-07
01-13	Texas-Pan American W, 80-38	03-12
01-19	%Portland State L, 72-76	^Real I
01-20	%at Mo-Kansas City L, 42-68	ment, S
01-26	*New Mexico State L, 78-80	
01-27	*Creighton W, 86-73	1992-9
02-03	*Wyoming L, 54-63	12-01
02-09	*at Utah L, 70-95	12-04
02-10	*at BYU W, 87-72	12-05
02-17	*at WyomingL, 76-81 (ot)	12-10
02-23	*BYU W, 86-64	12-12
02-24	*Utah L, 53-64	12-13
03-01	*at Creighton L, 81-82	12-21
03-03	*at New Mexico State L, 58-66	12-28
03-08	#Wyoming L, 65-78	12-30
^GranTr	ee Classic, Bozeman, MT; % Missou-	01-04

ri-Kansas City Classic, Kansas City, MO

Greg Williams

Seventh head coach in program
history
Record: 108-88 (.551)
Seven seasons: 1990-97
First head coach with a winning
record while at CSU

1990-91 (11-16, 4-8 WAC)

1330 31	(11 10, 40 1140)		02
11-23	at Weber State	L, 57-75	02-
11-24	at Idaho State	L, 57-69	02-
11-27	at Air Force	L, 66-75	02-
12-01	^Florida	W, 69-65	02-
12-02	^at Louisville	L, 65-75	03-
12-07	Montana State	W, 63-55	03-
12-08	Portland	W, 68-61	03-
12-15	at Denver	W, 62-54	^In
12-16	Oklahoma State	L, 61-78	Tou
12-18	Metro State	W, 83-47	
12-29	Northern Iowa	L, 49-53	199
12-31	at San Diego	L, 48-58	11-
01-02	at Loyola Marymount	L, 56-69	11-
01-05	Colorado	W, 57-51	12-
01-11	*at Creighton	L, 57-84	12-
01-13	Southern Colorado	W, 88-74	12-
01-19	*at Wyoming	L, 52-70	12-
01-25	*BYU	W, 80-75 (ot)	12-
01-26	*Utah	L, 49-87	12-
01-31	*at San Diego State	L, 50-73	12-
02-02	*at UTEP	W, 69-64 (ot)	12-
02-09	*Creighton	L, 60-113	01-
02-16	*Wyoming	L, 64-71	01-
02-22	*at Utah	L, 51-66	01-
02-23	*at BYU		01-
02-28	*San Diego St	W, 73-69 (ot)	01-
03-02	*UTEP	W, 74-57	01-
^Derby	City Classic, Louisville, KY		01-

Derby City Classic, Louisville, KY

1991-92 (8-19, 3-11 WAC)

	(0.10, 0.11 1110)	02
11-22	Arizona L, 77-79	02-
11-24	Denver W, 84-83	02-
11-26	at Colorado L, 50-77	02-
11-29	^at Boise State L, 68-87	02-
11-30	^Southern Utah W, 84-68	02-
12-06	Idaho State L, 69-73	02-
12-07	Weber State L, 68-81	03-
12-15	Northern Colorado W, 88-79	03-
12-29	at Northern Iowa L, 68-71	03-
01-04	Air Force W, 71-68	03-
01-07	at Southern Colorado W, 83-73	^UI
01-11	San Diego L, 72-76	\$Pe
01-16	*Utah L, 70-87	Tou
01-18	*BYU L, 77-83	
01-23	*at New Mexico W, 83-57	199
01-25	*at San Diego State L, 62-101	11-

02-01	*Wyoming L, 60-78	11
02-06	*UTEP W, 72-65	11
02-08	*Creighton L, 73-99	12
02-13	*at BYU L, 78-90	12
02-15	*at Utah L, 52-78	12
02-20 02-22	*San Diego State L, 74-82 *New Mexico W, 93-52	12
02-22	*at Wyoming L, 57-117	01
02-29	*at Creighton L, 57-117	01
03-07	*at UTEP L, 59-73	01
03-12	#BYU L, 65-85	01
^Real Da	airy Classic, Boise, ID; # WAC Tourna-	01
ment, Sa	It Lake City, UT	01
1000 00		01
	(13-14, 4-10 WAC)	01
12-01 12-04	Northern Colorado W, 91-62 ^Ohio L, 53-58	02
12-05	^Austin Peay W, 77-70	02
12-10	Colorado L, 69-90	02
12-12	Baylor W, 81-79	02
12-13	Loyola Marymount W, 82-70	02
12-21	Toledo W, 85-80	02
12-28	at UC Santa Barbara L, 66-74	02
12-30 01-04	at Cal St. Northridge W, 67-52 Southern Colorado W, 106-42	03
01-04	at Idaho State W, 66-52	03
01-09	at Weber State	^(
01-16	*at Wyoming L, 69-83	\$[
01-22	*BYU L, 61-74	To
01-23	*Utah L, 54-81	
01-28	*at San Diego State L, 59-82	19
01-30	*at Fresno State W, 71-65	11
02-04 02-06	*New Mexico W, 73-48 *UTEP L, 41-54	11
02-13	*Wyoming	12
02-19	*at Utah L, 55-71	12
02-20	*at BYU L, 71-84	12
02-25	*Fresno State W, 76-60	12
02-27	*San Diego State L, 60-64	12
03-04	*at UTEP L, 48-72	12
03-06 03-10	*at New Mexico L, 73-74 #at Utah L, 48-62	01
	Tournament, Bloomington, IN; # WAC	01
	ient, Salt Lake City, UT	01
		01
	(15-14, 5-9 WAC)	01
11-26	Southern Utah	01
11-30 12-03	at Colorado L, 55-75 ^Tennessee Tech W, 65-51	01
12-03	^VillanovaL, 63-67	02
12-09	CU-Colorado Springs	02
12-11	Texas Christian W, 92-69	02
12-18	\$at Pepperdine W, 59-53	02
12-19	\$Virginia TechL, 69-73	02
12-28	at Northern Arizona W, 71-61	02
12-30 01-07	at Southern Utah L, 70-82 Weber State W, 70-54	02
01-08	Idaho State	03
01-13	*New Mexico W, 59-54	03
01-15	*UTEP L, 60-71	03
01-20	*at BYU L, 77-86	03
01-22	*at Utah L, 50-72	03
01-27	*San Diego State L, 47-53	^(
01-29 02-04	*Fresno State L, 51-59 *at Fresno State W, 55-53	va W
02-04	*at San Diego State I 50-84	St
02-00	*at San Diego State L, 50-84 *Utah W, 78-69	Tc
02-12	*BYUL, 78-79 (20t)	fo
02-19	*at Wyoming L, 78-82	
02-25	*at New Mexico W, 74-47	19
02-27	*at UTEP W, 61-58	11
03-05 03-09	*WyomingL, 67-70 (ot) #at UtahW, 69-57	11
03-09	#BYU	11
	#San Diego State L, 47-51	12
VUNLV 7	'-Up Desert Classic, Las Vegas, NV:	12
	dine Tournament, Malibu, CA; # WAC	12
Tournam	ient, Salt Lake City, UT	12
100/-05	(14-13, 6-8 WAC)	12
1007 00	^Pennsylvania	12

-25 ^Pennsylvania W, 69-50

YEAR-BY-YEAR RESULTS

11-26	^Tulane	
11-28	Northern Arizona	W, 87-75
12-02	\$Alabama	L, 62-74
12-03	\$at UC Irvine	
12-21	Long Beach State	
12-28	at Santa Clara	L, 70-82
12-30	at Sacramento St	W, 81-63
01-03	at Weber State	L, 68-90
01-05	at Idaho State	W, 75-71
01-07	Pepperdine	W, 82-70
01-12	*at New Mexico	
01-14	*at UTEP	L, 52-73
01-20	*Wyoming	
01-26	*Fresno State	L, 54-57
01-28	*San Diego State	L, 46-56
02-02	*at San Diego State	L, 51-73
02-04	*at Fresno State	W, 49-48
02-09	*BYU	W, 83-70
02-11	*Utah	L, 59-76
02-16	*at Utah	L, 48-62
02-18	*at BYU	L, 63-92
02-23	*UTEP	W, 66-52
02-25	*New Mexico	W, 65-58
03-02	*at Wyoming	L, 61-71
03-04	Cal Poly	W, 83-62
03-08	#UTEP	L, 53-59
^Coors	Rocky Mountain Invite, Ft. Co	llins, CO;
\$Disney	/land Tournament, Irvine, CA;	# WAC
Tournan	ment, Albuquerque, NM	

1995-96 (26-5, 12-2 WAC)

11-24	^Brown	W, 85-72		
11-25	^Texas Tech	L, 79-91		
12-01	\$at Nevada			
12-02	\$Northwestern State			
12-08	%Louisville	W, 74-65		
12-09	%at George Wash	L, 67-72		
12-18	Santa Clara			
12-29	&at St. John's			
12-30	&James Madison	W, 62-50		
01-03	Rice	W, 73-66		
01-05	Idaho State	W, 82-59		
01-06	Weber State			
01-11	*New Mexico			
01-13	*UTEP			
01-20	*at Wyoming			
01-25	*at Utah			
01-27	*at BYUW			
02-01	*San Diego State			
02-03	*Fresno State	W, 83-68		
02-08	*at San Diego State			
02-10	*at Fresno State	W, 67-46		
02-15	*BYU			
02-17	*Utah	W, 78-74		
02-22	*at New Mexico			
02-24	*at UTEP			
03-03	*Wyoming			
03-06	#UTEP			
03-08	#San Diego State			
03-09	#New Mexico			
03-17	!Nebraska			
03-18	!Stanford			
^Coors F	locky Mountain Invite, Ft. Col	llins; \$Ne-		
vada Hol	iday Inn Classic, Reno, NV; %	6 George		
	Washington Invite, Washington, D.C.; & Red			
Storm Christmas Invite, Jamaica, NY;; # WAC				
	ent, Albuquerque, NM; !NCA/	A,Stan-		
ford, CA				
1996-97	(21-7, 12-4 WAC)			

11-22	at Washington State	W, 84-63
11-24	at Eastern Wash	L, 67-70
11-29	^Sacramento State	W, 75-59
11-30	^Davidson	W, 102-75
12-03	Minnesota	W, 78-60
12-06	\$Fresno Pacific	W, 90-60
12-07	\$Idaho State	W, 97-53
12-13	%Southern California	W, 67-64
12-14	%at UC Irvine	W, 77-65
12-28	&Rhode Island	W, 77-60
12-29	&at Tulane	L, 72-105

YEAR-BY-YEAR RESULTS

01-02	*at Air Force W, 64-55	12-3
01-04	*at UNLV W, 68-52	01-0
01-11	*at Wyoming W, 75-61	01-0
01-16	*Hawai'i W, 84-73	01-1
01-18	*San Diego State L, 53-70	01-1
01-23	*at Fresno State W, 66-61	01-1
01-25	*at San Jose State W, 88-62	01-2
01-30	*UNLV W, 89-55	01-2
02-01	*Air Force W, 61-46	01-3
02-06	*Wyoming L, 65-66	02-0
02-08	*at UtahW, 79-68 (3 ot)	02-0
02-13	*at San Diego State L, 53-61	02-1
02-15	*at Hawai'i W, 71-64	02-1
02-20	*San Jose State W, 80-55	02-2
02-22	*Fresno State W, 73-62	02-2
02-27	*Utah L, 59-68	02-2
03-05	#SMU L,64-69	03-0
^Coors	Rocky Mountain Invite, Ft. Collins, Colo.;	03-0

\$Cal Poly Tournament, San Luis Obispo, Calif.; %UCI-Marriott Classic, Irvine, CA; &Tulane Doubletree Classic, New Orleans, La.; # WAC Tournament, Las Vegas, Nev.

Tom Collen

Eighth head coach in program history Record: 129-33 (.797) Five seasons: 1997-2002 Winningest coach in program history

1997-98 (24-6, 11-3 WAC)

11-21	Washington State W, 83-71	11-26
11-25	at Minnesota W, 76-58	11-27
11-28	^Georgia State W, 94-70	12-01
11-29	^Akron W, 93-68	12-04
12-05	\$Butler W, 73-71	12-06
12-06	\$at Indiana W, 75-63	12-12
12-12	%Ohio W, 93-81	12-19
12-13	%Georgia Southern W, 95-81	12-21
12-28	UC Santa Barbara L, 98-105	12-29
12-30	Eastern Washington W, 75-43	01-07
01-01	*Air Force W, 97-59	01-10
01-03	*UNLV W, 90-50	01-15
01-08	*at New Mexico W, 66-63	01-20
01-10	*at UTEP L, 62-69	01-22
01-15	*BYU W, 81-75	01-26
01-18	*Utah L, 68-69	01-29
01-22	at San Jose State W, 70-56	02-03
01-24	*Wyoming W, 99-67	02-05
01-29	*at UNLV W, 91-75	02-11
01-31	*at Air Force W, 97-46	02-17
02-05	*UTEP W, 85-55	02-19
02-08	*New Mexico W, 83-72	02-24
02-12	*at BYU W, 88-78	02-26
02-14	*at Utah L, 53-67	03-02
02-19	*at Wyoming W, 62-43	03-04
02-21	San Jose State W, 108-56	03-08
03-04	#SMUW, 67-64 (ot)	03-10
03-06	#New Mexico L, 60-76	03-16
03-14	!Drake W, 81-75	03-18
03-16	!at Purdue L, 63-77	03-22
^Coors	Rocky Mountain Invite, Ft. Collins,	03-25

^Coors Rocky Mountain Invite, Ft. Collins, CO; \$IU Full-O-Pepp Classic, Bloomington, IN; %Hatter Classic, Deland, FL; # WAC Tournament,

Las Vegas, NV; INCAA, West Lafayette, IN

1998-99 (33-3, 14-0 WAC)

11-13	^Valparaiso W, 97-71	11-1
11-16	^at Oregon W, 72-70	11-1
11-19	^Florida W, 80-65	11-2
11-20	^Rutgers W, 71-60	11-2
11-23	at Oregon State W, 79-61	11-2
11-25	at Portland State W, 84-70	11-2
11-27	\$Furman W, 96-70	12-0
11-28	\$LaSalleW, 95-47	12-0
12-03	at Utah W, 70-69	12-1
12-05	at Weber State W, 72-65	12-1
12-18	at Santa Clara W, 66-65	12-2
12-20	%Wake Forest W, 84-69	01-0
12-21	%at California L, 75-80	01-0
12-27	Arizona W, 80-70	01-1
		1

12-31	Radford W, 81-43	01-1
01-02	WiscGreen Bay W, 83-69	01-2
01-07	*Tulsa W, 87-54	01-2
01-10	*Rice W, 63-45	01-2
01-14	*at TCU W, 89-76	02-0
01-16	*at SMU W, 74-67	02-0
01-23	*at Wyoming W, 93-67	02-1
01-28	*Air Force W, 97-32	02-1
01-30	*UNLV W, 91-55	02-1
02-04	*at Rice W, 67-50	02-2
02-06	*at Tulsa W, 64-50	02-2
02-11	*TCU W, 89-66	03-0
02-14	*SMU W, 69-52	03-0
02-20	*Wyoming W, 101-68	03-0
02-25	*at UNLV W, 75-68	03-0
02-27	*at Air Force W, 97-70	03-
03-03	#at UNLV W, 71-67	03-
03-05	#Rice W, 70-52	03-
03-06	#SMU L, 49-65	^Ne
03-12	!Cal State Northridge W, 71-59	Μοι
03-14	!SW Missouri State W, 86-70	mer
03-20	!UCLA L, 68-77	
^Pre-Se	ason WNIT, Ft. Collins, CO and Eugene,	200
OR; \$Co	ors Rocky Mountain Invite, Ft Collins, CO;	11-1
%0aklar	nd Tribune Classic, Berkeley, CA; # WAC	11-2
Tournament, Las Vegas, NV; INCAA Tournament,		
Ft. Collir	ns, CO and Los Angeles, CA	11-2

1999-2000 (23-10, 9-5 MW) 11-1

11-19	Michigan	L, 65-69	12-
11-23	Utah	W, 58-47	12-
11-26	^Vermont	W, 102-69	12-
11-27	^California		12-
12-01	Colorado		12-
12-04	at Northern Arizona		12-
12-06	at Arizona		01-
12-12	Portland State	W, 74-38	01-
12-19	Weber State		01-
12-21	Oregon State	W, 60-51	01-
12-29	Washington	W, 92-64	01-
01-07	Santa Clara	L, 66-67	01-
01-10	at Tulsa	W, 71-68 (ot)	01-
01-15	*Wyoming	W, 86-69	01-
01-20	*at BYU	W, 63-52	02-
01-22	*at Utah	L, 52-77	02-
01-26	*Air Force	W, 91-73	02-
01-29	*New Mexico	W, 79-51	02-
02-03	*at UNLV	W, 81-79	02-
02-05	*at San Diego State	L, 58-68	02-
02-11	*at Wyoming	W, 89-48	02-
02-17	*BYU	W, 84-74	03-
02-19	*Utah	W, 57-56	03-
02-24	*at Air Force	W, 67-45	03-
02-26	*at New Mexico	L, 59-67	03-
03-02	*UNLV	L, 69-84	\$Cc
03-04	*San Diego State	L, 51-58	%0
03-08	#Wyoming	W, 79-57	Spc
03-10	#BYU	L, 69-77	# N
03-16	%Arizona State	W, 66-54	Sta
03-18	%Southern Cal	W, 66-56	
03-22	%Long Beach State	W, 65-63	
03-25	%at Wisconsin	L, 60-78	
^Coors F	Rocky Mountain Invite, Ft. (Collins, CO; #	
MW Tou	rnament, Las Vegas, NV;	%Women's	
NIT, Ft. C	Collins, CO and Madison, W	/I	

2000-01 (25-7, 10-4 MW)

17	^Idaho W, 71-60	20
8	^at Nevada W, 70-48	11
24	\$St. Bonaventure W, 105-82	11
25	\$Indiana State W, 85-57	11
27	Eastern Michigan W, 102-65	11
29	Oakland W, 78-68	12
)3	Northwestern State W, 81-49	12
)6	at Colorado W, 72-70	12
17	Tulsa L, 64-67	12
19	Northern Arizona W, 77-54	12
29	at Washington W, 66-64	12
)2	at MarquetteW, 83-82 (2ot)	12
)4	at WiscGreen Bay L, 56-69	01
13	*at Wyoming W, 76-51	01

		1 54 70
01-18	*at Utah	
01-20	*at BYU	L, 55-66
01-25	*Air Force	W, 88-53
01-27	*New Mexico	W, 65-58
02-01	*at UNLV	W, 69-62
02-03	*at San Diego State	W, 55-54
02-10	*Wyoming	W, 69-49
02-15	*BYU	
02-17	*Utah	L, 59-67
02-22	*at New Mexico	L, 68-72
02-24	*at Air Force	W, 73-44
03-01	*San Diego State	W, 81-67
03-03	*UNLV	W, 72-61
03-07	#Wyoming	W, 70-59
03-09	#New Mexico	W, 70-65
03-10	#BYU	W, 59-56
03-17	!Maryland	W, 83-69
03-19	!at Connecticut	L, 44-89
^Nevada	Tournament, Reno, NV; \$	Coors Rocky
Mountai	n Invite, Ft. Collins, CO; # N	/W Tourna-

ment, Las Vegas, NV; INCAA, Storrs, CT

2001-02 (24-7, 12-2 MW)

2001-02	(24-1, 12-2 WIVV)	
11-16	Sacramento State	W, 102-30
11-21	Notre Dame	
11-23	\$West Virginia	W, 85-74
11-24	\$Evansville	W, 82-53
11-28	Colorado	W, 81-69
12-03	Nevada	
12-09	%Florida International	L, 72-75
12-14	^Xavier	W, 65-48
12-15	^Louisville	W, 82-72
12-19	Cal State Fullerton	W, 91-55
12-28	at Eastern Michigan	W, 66-56
12-30	at Oakland	L, 71-77
01-02	Marquette	L, 52-56
01-04	Loyola Marymount	W, 71-57
01-10	*at BYU	W, 81-64
01-12	*at Utah	. W, 87-77 (3ot)
01-17	*San Diego State	W, 58-49
01-19	*UNLV	
01-25	*Wyoming	W, 57-49
01-31	*at New Mexico	L, 50-56
02-02	*at Air Force	
02-07	*Utah	W, 58-53
02-09	*BYU	W, 75-65
02-14	*at UNLV	
02-16	*at San Diego State	
02-23	*at Wyoming	W, 64-62 (ot)
02-27	*Air Force	
03-02	*New Mexico	W, 58-54
03-06	#Air Force	W, 79-68
03-08	#UNLV	L, 58-72
03-16	!Tulane	
\$Coors F	Rocky Mountain Invite, Ft	t. Collins, CO;

\$Coors R %Orange Bowl Classic, Miami, FL; ^Women's Sports Foundation Classic, Columbus, OH; # MW Tournament, Las Vegas, NV; !NCAA, Stanford, CA

Chris Denker Ninth head coach in program



2002-03 (21-13, 8-6 MW)

1-15	^San Francisco W, 76-58
1-17	^USC L, 58-59
1-29	\$Davidson W, 70-58
1-30	\$Xavier W, 68-64
2-04	Metro State W, 60-53
2-08	Stephen F. Austin W, 85-62
2-12	at Colorado L, 51-65
2-21	at Michigan L, 72-83
2-23	at Notre Dame L, 45-46
2-28	!Stony Brook W, 110-68
2-29	!UC Santa Barbara W, 55-44
1-04	at St. Mary's W, 64-46
1-09	at Holy Cross W, 73-69

01-11 01-16 01-18 01-23 01-25 02-01 02-06 02-08 02-13 02-15 02-20	at Boston College *at BYU *at Utah *New Mexico *Air Force *at Wyoming *at San Diego State *at UNLV *Utah *BYU (ESPN 2) *at Air Force	L, 56-71 L, 50-73 W, 66-53 W, 89-49 L, 64-69 (ot) L, 47-60 L, 71-90 W, 56-44 W, 71-70 (ot)
02-22	*at New Mexico	
02-28	*Wyoming	
03-05	*UNLV	
03-07	*San Diego State	W, 81-49
03-12	#Wyoming	W, 59-56
03-14	#New Mexico	L, 51-65
03-21	%Montana State	W, 87-74
03-23	%Wyoming	W, 73-64
03-27	%Missouri	W, 62-61
03-31	%at Baylor	L, 69-78
\$Coors	Rocky Mountain Invite, F	t. Collins,

CO; !womenscollegehoops.com Ram Holiday Classic, Ft. Collins, CO; #MW Tournament, Las Vegas, NV; %Women's NIT, Ft. Collins, CO; Waco, TX

2003-04 (17-12, 8-6 MW)

2003-04	(17-1Z, 0-0 WIW)	12-10
11-21	Texas Southern W, 85-51	12-18
11-24	at Stephen F. Austin W, 72-57	12-22
11-28	!Long Beach State W, 67-49	12-30
11-29	!Boston College L, 61-75	12-31
12-03	#15 Colorado L, 74-81	01-05
12-06	%#30 Oregon L, 50-62	01-07
12-11	at Denver W, 80-63	01-14
12-14	at San Francisco W, 71-63	01-18
12-21	St. Mary's W, 72-54	01-21
12-29	Notre Dame L, 59-63	01-25
01-03	LMU (Pepsi Center) W, 54-42	01-28
01-06	Montana W, 60-45	02-02
01-09	IPFW W, 78-63	02-04
01-15	*BYU W, 54-52	02-08
01-17	*Utah L, 51-55	02-15
01-22	*at UNLV L, 87-92	02-18
01-24	*at San Diego State L, 55-58	02-22
01-30	*at Wyoming L, 53-58	02-25
02-05	*New Mexico W, 72-57	03-02
02-07	*Air Force W, 83-46	03-04
02-12	*at Utah L, 57-71	03-07
02-14	*at BYU W, 72-64	03-08
02-19	*San Diego State W, 65-56	!Coor
2/21	*UNLV	\$Well
2/27	*WyomingW, 60-49	TX; #I
3/4	*at Air Force W, 75-58	
3/6	*at New Mexico L, 52-59	2006-
3/10	#Wyoming L, 61-67	11-13
3/19	\$Creighton L 68-79	11-17
! Coors	Rocky Mountain Invitational, Fort	11-19
Collins;	% Played at Rose Garden, Portland, OR;	11-24
	ournament, Denver, CO; \$ WNIT, Fort	11-25
Collins.		11-29
		10.00

Collins, CO

11/19	San Francisco W, 72-64	12-09
11/22	at Notre Dame L, 47-69	12-17
11/26	!lona W, 108-59	12-21
11/27	!UAB W, 82-57	12-29
11/30	Pepperdine W, 64-58	01-04
12/1	Texas-Pan American W, 77-36	01-06
12/4	at Colorado L, 77-83	01-11
12/12	Oregon L, 57-66	01-13
12/21	Tennessee-Martin W, 95-49	01-18
12/23	UConn L, 44-63	01-20
1/2	at Northern Colorado W, 69-59	01-25
1/4	Denver W, 67-47	02-01
1/8	at Montana W, 65-53	02-04
1/13	*at Utah L, 50-68	02-07
1/15	*at Brigham Young L, 54-74	02-10
1/20	*San Diego State W, 63-50	02-14
1/22	*UNLV W, 69-66	02-17
1/28	*WyomingW, 61-51	02-22

*at Air Force W, 63-42	
*at New Mexico L, 49-75	
*Brigham Young L, 47-59	
*at UNLV L, 58-71	
*at San Diego State W, 56-49	
*at Wyoming L, 45-68	
*Utah L, 69-77	
*New Mexico L, 63-71	
*Air Force W, 75-40	
#BYU L, 65-70	
are Rocky Mountain Invitational Fort Colline	

! Coors Rocky Mountain Invitational, Fort Collins, Colo.; # MW Tournament, Denver, Colo.





2/3

2/5

2/10

2/17

2/19

2/24 2/26

3/3 3/5

3/9

10th head coach in program history Record: 21-69 (.233) Three seasons: 2005-08

2005-06 (9-20, 2-14 MW)

	J (J-20, 2-14 WW)	0
11-22	Concordia-St. Paul W, 83-69	0
11-25	!South Dakota State L, 75-82	0
11-26	UC-Irvine W, 85-65	0
11-30	Colorado W, 86-83	0
12-04	Portland W, 70-58	0
12-07	at Denver L, 58-77	0
12-10	at San Jose State L, 66-78	0
12-18	Northern Colorado W, 81-66	0
12-22	at Duke L, 52-99	0
12-30	\$vs. Tulsa L, 65-69	0
12-31	\$ at UTSA W, 63-59	0
01-05	*San Diego State W, 68-65	0
01-07	*New Mexico L, 57-73	0
01-14	*at Utah L, 57-73	0
01-18	*UNLV L, 62-67	0
01-21	*TCU L, 63-73	0
01-25	*at WyomingL, 80-87 (ot)	0
01-28	*at BYU L, 54-70	0
02-02	*Air Force L, 60-76	1
02-04	*at San Diego State W, 68-55	#
02-08	*at New Mexico L, 51-85	5
02-15	*Utah L, 56-80	1
02-18	*at UNLV L, 57-74	9
02-22	*at TCU L, 57-83	8
02-25	*Wyoming L, 71-78	
03-02	*BYU L, 67-69	
03-04	*at Air Force L, 65-79	
03-07	# San Diego State W, 69-58	
03-08	#BYU L, 45-65	2
	Rocky Mountain Invite, Ft. Collins, CO;	1
\$Wells I	Fargo New Year's Classic, San Antonio,	1
TX; #M\	W Tournament, Denver, CO	1

2006-07 (8-21, 3-13 MW)

2000-07	(0-21, 3-13 WW)
11-13	UMKC W, 72-48
11-17	at San Francisco L, 79-84
11-19	at Pacific L, 59-71
11-24	!Idaho W, 88-68
11-25	!Western Carolina L, 60-64
11-29	at Colorado L, 51-56
12-03	Denver L, 53-65
12-06	at Northern Colorado W, 59-48
12-09	San Jose State W, 76-57
12-17	Panhandle State W, 76-64
12-21	at 6/6 Connecticut L, 58-93
12-29	at New Mexico State L 55-71
01-04	*at Air Force W, 65-56
01-06	*at TCU L, 36-86
01-11	*Utah L, 57-73
01-13	*New Mexico L, 42-73
01-18	*at BYU L, 56-69
01-20	*at San Diego State L, 66-75
01-25	*WyomingL, 66-78 (ot)
02-01	*at UNLV (The mtn.) L, 46-57
02-04	*Air Force W, 61-49
02-07	*TCU L, 67-85
02-10	*at Utah L, 49-64
02-14	*at New Mexico L, 66-77
02-17	*BYU L, 50-67
02-22	*San Diego State W, 67-56
02-01 02-04 02-07 02-10 02-14 02-17	* at UNLV (The mtn.)L, 46-5 * Air ForceW, 61-4 * TCUL, 67-8 * at UtahL, 49-6 * at UtahL, 49-6 * at New MexicoL, 66-7 * BYUL, 50-6

YEAR-BY-YEAR RESULTS

02-25	*at Wyo. (The mtn.) L, 37-7	2
03-03	*at UNLV L, 58-6	63
03-06	# Air Force L, 46-4	7
! Coors	Rocky Mountain Invitational, Fort Collins	s;
# MW Tournament, Las Vegas, NV		

2007-08 (4-28, 0-16 MW)

2007-00	
11-09	at Northern Iowa L, 58-72
11-13	San FranciscoL, 96-101 (3ot)
11-17	at UMKC L, 62-76
11-20	at Northern Colorado L, 60-70
11-23	!Navy W, 59-53
11-24	!Creighton L, 56-78
11-28	at Denver L, 52-68
12-01	Colorado L, 47-82
12-04	Pacific W, 84-77
12-08	at Weber State L, 50-61
12-18	at Idaho L, 31-42
12-21	at Portland L, 56-71
12-29	New Mexico State L, 67-77
01-09	*at UNLV L, 55-57
01-12	*BYU L, 39-60
01-19	*at TCU L, 52-70
01-23	*Air Force L, 43-56
01-26	*Wyoming L, 55-68
01-30	*at San Diego State L, 52-86
02-02	*at Utah L, 28-68
02-06	*New Mexico L, 47-74
02-09	*UNLV L, 68-76
02-13	*at BYU L, 44-59
02-20	*TCU L, 41-76
02-24	*at Air Force L, 53-62
02-27	*at Wyoming L, 46-68
03-01	*San Diego State L, 56-76
03-05	*Utah L, 58-63
03-08	*at New Mexico L, 45-76
03-11	#vs UNLV W, 68-49
03-12	#vs No. 12 Utah W, 60-52
03-14	#vs New Mexico L, 41-65
! Coors	Rocky Mountain Invitational, Fort Collins;
# MW Te	ournament, Las Vegas, NV



Kristen Holt 11th head coach in program history Record: 50-71 (.413) Four seasons: 2008-12

2008-09 (10-21, 4-12 MW) 11

11-15	at Wichita State	L 69-76 (OT)
11-19	at Colorado	
11-22	Idaho	
11-28	!Valparaiso	
11-29	!Murray State	
12-03	Denver	
12-06	Northern Colorado	
12-10	at Montana	
12-14	UNI	
12-21	at Creighton	
12-29	\$at UTSA	
12-30	\$vs. Prairie View A&M	
01-03	South Dakota	
01-07	*TCU	
01-10	*at BYU	
01-14	*at UNLV	W. 70-69
01-15	*Utah	
01-20	*at Air Force	W, 55-50
01-24	*Wyoming	L, 61-64
01-28	*New Mexico	
01-31	*San Diego State	L, 61-62
02-07	*at TCU	
02-11	*BYU	
02-14	*UNLV	W, 85-55
02-18	*at Utah	L, 45-74
02-21	*Air Force	W, 65-54
02-25	*at Wyoming	L, 62-71
02-28	*at New Mexico	L, 56-78
03-04	*San Diego State	
03-10	#vs Wyoming	W, 64-56
03-11	#vs New Mexico	L, 48-62



YEAR-BY-YEAR RESULTS

! Coors Rocky Mountain Invite, Ft. Collins, Colo.; 12-\$ Wells Fargo New Year's Classic, San Antonio, Texas; # MW Tournament, Las Vegas, Nev.

10Xd5, #	www.iouiiidiiieiii, Las veyas, wev.	12-1
	····	12-2
	(13-17 5-11 MW)	12-2
11-13	Montana W, 72-64	12-3
11-15	Wichita State W, 85-60	01-0
11-18	at Denver L, 55-68	01-0
11-22	at Valparaiso L, 58-68	01-1
11-27	!Texas State W, 66-54	01-1-
11-28	!Delaware W, 67-44	01-1
12-01	at Idaho W, 65-55	01-2
12-05	^at California (19/20) L, 78-44	01-2
12-06	^at Southern Illinois W, 62-53	01-2
12-11	Colorado W, 69-61	02-0
12-21	at Northern Colorado L, 56-65	02-0
12-30	at Texas A&M Corpus ChristiL,70-58	02-1
01-02	South Dakota W, 52-47	02-1-
01-05	*Wyoming L, 64-61	02-1
01-09	*Air Force W, 74-68	02-2
01-16	*BYU L, 67-58	02-2
01-20	*at UNLVW, 66-65 (ot)	02-2
01-23	*New Mexico W, 67-60	03-0
01-27	*at TCU L, 51-78	^ Trip
01-30	*at San Diego State L, 38-59	Mexi
02-03	*Utah L, 65-68	
02-06	*at Wyoming L, 52-69	
02-09	*Air Force W, 80-46	
02-17	*at BYU L, 54-72	
02-20	*UNLV W, 65-49	
02-23	*at New Mexico L, 50-65	1
02-27	*TCU L, 61-73	
03-03	*San Diego State L, 73-54	
03-06	*at Utah L, 52-64	2012
03-09	#New Mexico L, 54-67	11-1
! Coors I	Rocky Mountain Invitational, Fort Collins,	11-1
Colo.; ^ Colliers International Classic, Berkeley, 1		
Calif.; #	MW Tournament, Las Vegas, Nev.	11-2
1		

2010-11 (14-16, 7-9 MW)

		112
2010-11	(14-16, 7-9 MW)	12-1
11-12	Northern Iowa L, 50-74	12-5
11-18	at Florida State (16/14) L, 52-63	12-8
11-21	at North Dakota W, 68-61	12-10
11-23	Denver W, 72-56	12-20
11-27	!Texas Southern W, 80-60	12-29
11-28	!Texas A&M Corpus Christi W, 90-57	12-30
12-02	Northern Colorado W, 73-66	1-4
12-08	at Colorado L, 49-73	1-13
12-11	at Arizona State L, 56-72	1-16
12-20	South Dakota W, 68-53	1-20
12-28	at Western Carolina W, 69-53	1-23
12-30	at Winthrop L, 56-58	1-27
01-02	Pepperdine L, 43-66	1-30
01-05	*at Wyoming L, 43-83	2-2
01-12	*New Mexico W, 71-60	2-6
01-15	*at TCU L, 40-66	2-13
01-18	*UNLV W, 68-63	2-16
01-22	*at BYU L, 57-73	2-20
01-25	*at Air Force W, 64-58	2-23
01-29	*Utah W, 53-48	2-27
02-02	*at San Diego State W, 56-51	3-2
02-05	*at Wyoming L, 74-55	3-6
02-12	*at New Mexico L, 86-53	3-9
02-16	*TCU L, 61-53	3-14
02-19	*at UNLV L, 72-60	% Fo
02-23	*BYU (RV/)L, 64-55	Tour
02-26	*Air Force W, 70-49	
03-02	*at Utah L, 61-59	2013
03-05	*San Diego State W, 66-51	Nov.
03-08	#vs Air Force L, 66-63	Nov.
! Coors Rocky Mountain Invitational, Fort Collins,		
Colo.; # MW Tournament, Las Vegas, Nev.		
2011-12 (13-17, 9-5 MW)		
2011-12 (13-17, 9-5 MW)		

2011-12 (13-17, 9-5 MW)

11-11	at Northern Iowa L, 61-50	De
11-13	Arizona State L, 56-52 OT	De
11-17	at Northern Iowa L, 61-50 Arizona State L, 56-52 OT Tulsa W, 87-68	De
11-20	ColoradoL, 72-53 at DenverL, 64-61 at Montana StateL, 87-69 at Northern ColoradoL, 66-60	De
11-23	at Denver L, 64-61	De
11-29	at Montana State L, 87-69	Jai
12-02	at Northern Colorado L, 66-60	Ja

12-04	at Toledo L, 58-51	Jai
12-08	North Dakota W, 58-52	Jai
12-11	Maryville-St. Louis W, 73-35	Ja
12-20	^vs. Michigan State L, 72-45	Jai
12-21	^vs. Indiana L, 47-39	Jai
12-31	Bowling Green L, 70-57	Jai
01-04	at Cal-State Bakersfield W, 65-63	Fel
01-08	at Seattle University L, 61-43	Fel
01-11	*Air Force W, 73-39	Fel
01-14	*at TCU L, 79-71	Fel
01-17	*at Boise State W, 60-52	Fel
01-21	*Wyoming W, 62-58	Fel
01-25	*New Mexico W, 61-54	Fel
01-28	*at San Diego State L, 66-57	Fel
02-01	*UNLV	Ma
02-04	*at Air Force W, 77-39	Ma
02-11	*TCU W, 61-59	Ma
02-14	*Boise State W, 67-58	Ma
02-18	*at WyomingL, 66-62 OT	Ma
02-22	*at New Mexico L, 53-45	Ma
02-25	*San Diego State W, 68-65	^ \
02-29	*at UNLV L, 53-48	do
03-07	#Boise State L, 68-63	Ve
^ Triple Crown Caribbean Classic, Cancun,		
Mexico; # MW Tournament, Las Vegas, Nev.		

Ryun Williams

	12th head coach in program history
	Record: 36-27 (.571)
57	Two seasons: 2012-Present
1	
1.1	
N ACCOUNTS	

2012-13 (11-19 7-9 MW)

2012-13 (11-19 7-9 MW)		
11-11	Montana State L, 53-58	
11-13	Northern Colorado W, 56-43	
11-17	Seattle W, 58-55	
11-20	Toledo L, 62-66	
11-28	at Loyola Marymount L, 52-69	
12-1	at Bowling Green L, 49-71	
12-5	at Colorado L, 72-46	
12-8	at Tulsa L, 43-58	
12-16	CSU Bakersfield W, 56-54	
12-20	Denver L, 48-50	
12-29	% vs. Providence L, 53-71	
12-30	% at Fordham L, 59-64, 20T	
1-4	South Dakota Mines W, 97-53	
1-13	*San Diego State L, 44-48	
1-16	*at Air Force W, 64-44	
1-20	*at UNLV L, 50-63	
1-23	*New Mexico L, 54-68	
1-27	*Fresno State L, 58-69	
1-30	*at Boise State W, 57-56	
2-2	*at Wyoming L, 67-82	
2-6	*Nevada W, 59-50	
2-13	*at San Diego State (RV/RV) L, 44-60	
2-16	*Air Force W 67-60	
2-20	*UNLV W, 60-44	
2-23	*at New Mexico L, 56-71	
2-27	*at Fresno State L, 42-49	
3-2	*Boise State W, 72-60	
3-6	*Wyoming L, 51-65	
3-9	*at Nevada W,53-51	
3-14	# Wyoming L, 58-60	
% Fordham Holiday Classic, Bronx, N.Y.; # MW		
Tournament, Las Vegas, Nev.		
	(25-8 15-3 MW)	
	UC-Colorado Springs W (OT), 87-82	
	Colorado (17/10) I 60 50	

01:

ov. 8	UC-Colorado Springs	W (OT), 87-82
ov. 12	Colorado (17/19)	L, 63-59
ov. 16	Drake	W, 92-77
ov. 23	at Illinois State	W, 76-61
ov. 29	^ at Hawai'i	W (OT), 65-60
ov. 30	^ vs. Minnesota	Ĺ, 79-55
ec. 1	^ vs. Chattanooga	L, 59-57
ec. 5	Loyola Marymount	W, 70-68
ec. 8	at Denver	W, 86-78
ec. 14	South Dakota Mines	W, 67-47
ec. 22	Weber State	W, 59-54
an. 2	*at San Diego State	W, 64-61
an. 5	*New Mexico	W, 62-50

COMMUNICATIONS



311 McGraw Athletic Center, Fort Collins, CO 80523-0120 Office: (970) 491-5067 | Fax: (970) 491-1348 | Press Row: (970) 491-3981 www.CSURams.com

Paul Kirk, Asst	t. AD/Communications
Contact for:	Football
Office phone:	(970) 491-4672
Cell phone:	(970) 988-3482
E-mail:	Paul.Kirk@colostate.edu

Paul Kirk



Danny Mattie, Asst. Director

Basketball, Men's Golf
(970) 491-5050
(970) 217-3140
D.Mattie@colostate.edu

Danny Mattie



Danielle Marshall, Asst, Director

Contact for:Women	's Basketball, Soccer,
Track 8	k Field/Cross Country
Office phone:	(970) 491-6494
Cell phone:	(970) 980-7353
E-mail:Danielle.Ma	rshall@colostate.edu

Danielle Marshall



Nic Hallisey, Asst. Director

Contact for: Volleyball, Swimming & Diving,			
	Softball		
Office phone:	(970) 491-6127		
Cell phone:	(970) 231-4789		
E-mail:	Nic.Hallisey@colostate.edu		

Nic Hallisey

1	25	
-	a	
C 4	art Ruchanan	

Stuart Buchanan, Media Relations Asst. Contact for:Football (secondary)Women's Golf. Tennis

Office phone:	(970) 491-0472
Cell phone:	(970) 988-6304
E-mail:Stuart.Buc	hanan@colostate.edu

2014-15 STUDENT	ASSISTANTS			I	n
Mallory Baker	Austin Bengford	Craig Buchanan	Kelsey Bibik	I	n A
Samantha Doty	Sam Feldman	Nate Lake	Grant Larson	I	
Eddie Leaf	Dalton Linkus	Kyrie Hill	Derek Marshall	I	Ľ
Eric O'Neil	Karen Tejeda	Sam Ward		I	D

WELCOME! The Colorado State athletic media relations office genuinely appreciates your coverage of CSU women's basketball, and looks forward to each and every time it can welcome you to Fort Collins. Members of the office, including director Paul Kirk, assistant directors Danny Mattie, Danielle Marshall and Nic Hallisey and several student assistants, are available to assist you with your coverage. The office is happy to help you however it can

The media relations office is located on the third floor of the McGraw Athletic Center. on the west side of the main campus of Colorado State University, adjacent to Moby Arena

The following are women's basketball program media policies jointly established by Head Coach Ryun Williams and the athletic media relations office. For your own benefit, please take a few minutes to read through the policies. Violations of these policies could result in revoked credentials. Please feel free to contact Danielle Marshall via phone (970/491-6494) or e-mail (danielle.marshall@colostate.edu) at any time with questions regarding the policy.

MEDIA CREDENTIALS

· Media credentials are distributed on a season or single-game basis. Requests should be made at least one week prior to an event.

· Credentials will be left prior to the game at media will call, located at the lower (ground level) southwest entrance of Moby Arena, adjacent to the Anderson Academic & Training Center and north of the Ram Field softball complex.

PHOTOGRAPHER CREDENTIALS

· Photo credentials are issued only to accredited photographers. Passes must be displayed at all times.

· Photographer's boxes are located at both ends of the playing court, on the south side of each basket standard, opposite the team benches. Still and video photographers are allowed to be positioned in either of these boxes only.

· Photography is not allowed from any of the courtside media or donor seating along either baseline or the south side of the playing court, the team bench area, or official scorer's table

· No photography equipment (i.e., cameras, strobes) shall be attached to the backboard, goal standards or tables located courtside without specific, prior written permission.

Still photographers may not utilize flash attachments at any courtside location.

· Tripods may not be placed on or beside the playing floor, or on any table.

· Upper-level still and video photographer positions are located above the south side seating areas and in the press box overhead on the north side. Photographers are unable to use the south side location for any game that is being televised. Individuals seeking to use the north side location must be granted permission by a member of the athletic media relations staff.

PARKING

Access to the parking lot immediately west of the McGraw Center will require an "A" permit from 7:30 a.m. to 4 p.m. weekdays.

· Annual permits can be purchased through the Office of Parking Management Web site: www.colostate.edu/depts/parking.

· Event parking permits will be made available to credentialed media for home games at Moby Arena. To acquire an event parking pass contact a member of the CSU media relations staff.

VIDEO HIGHLIGHTS

 Contact Alana Curtis at Alana.Curtis@colostate.edu regarding video highlights. GAME NOTES

Game notes are available at least 48 hours prior to each game (except on days with back-to-back games) on the school's official Web site. CSURams.com. News releases also will be e-mailed to media outlets upon request

INTERVIEW GUIDELINES

· Interviews, either in person or via telephone, with members of Colorado State's women's basketball coaching staff and student athletes must be coordinated through assistant media relations director Danielle Marshall.

· Home and/or cell phone numbers will not be provided to the media, by the coaches, student-athletes, or the athletic department. Media are asked not to request an individual's personal contact information, including e-mail and cell number, but rather to contact Danielle Marshall.

 Student-athletes and coaches are available for interviews at the conclusion of selected practice sessions. Student-athlete interviews will not conflict with classes, meetings, medical treatment or practice times.

Interviews are not permitted in the locker room or training room.

No pregame interviews will be granted on game days.

· Telephone interviews should be requested at least 24 hours in advance and coordinated through Danielle Marshall. All interviews will be processed on an availability basis involving the requested interviewee.

POSTGAME GUIDELINES

· At the conclusion of every game, Colorado State coach Ryun Williams will use the NCAA-suggested 10-minute cooling period to address members of the team.

· At the conclusion of the NCAA-suggested cooling period, Williams will address the media in the Adolf Coors Family Foundation Auditorium, Room 100, in the McGraw Atheltic Center.

Colorado State's locker room is closed to the media at all times. Specific players will be brought to the press conference upon request.

The media relations office will do its best to accomodate all properly made requests.

Other than network contractual obligations, no student-athlete or coach can appear on a live postgame television or radio interview without permission obtained prior to the game from Danielle Marshall.

BROADCAST RIGHTS AND RESTRICTIONS

Colorado State, its opponent and the respective conference designate the broadcast rights for all games. CSU follows the guidelines established by the NCAA Championship Events Committee. Radio and television stations and Internet sites that have not purchased rights shall not carry any broadcast report from the arena on a live basis or any live description, footage of any game action while it is still in progress. No pregame and, or postgame live coverage shall be permitted for two hours before and one-half hour after the sporting event without the express permission of the university. Per NCAA guidelines, stations are limited to three minutes of highlights per news show. Television stations also are prohibited from selling, loaning or giving away footage to any individual or agency for useon any non-sports-news program produced or aired by the station. Games that are broadcast by television networks may have additional restrictions. Also, per NCAA regulations, footage and photos of athletes with eligibility remaining may NOT be used to commercially promote any product, service or media outlet and may not be sold, loaned to other individuals, agencies for this purpose. Disrespect of credential privileges will result in withdrawal of all future credentials.





Craig Thompson Commissioner



Javan Hedlund Associate Commissioner, Communications



From its inception in 1999, the Mountain West has been committed to excellence in intercollegiate athletics, while promoting the academic missions of its member institutions. Progressive in its approach, the MW continues to cultivate opportunities for student-athletes to compete at the highest level, while fostering academic achievement and sportsmanship. Now in its 16th year, the MW has been assertive in its involvement with the NCAA governance structure and has taken a leadership role in the overall administration of intercollegiate athletics.

Judy Willson

Associate Director of

Communications

The Mountain West has marked several achievements over its first 15 years of existence, most notably becoming the first to establish a sports television network dedicated solely to an intercollegiate athletic conference (The Mtn.). The Mountain West also was the first to experiment with the coaches' challenge in the college football instant replay system, and was the first non-automatic-gualifying BCS conference to participate in four BCS bowl games, winning three. Additionally, the Mountain West was the first conference to have a member institution with No. 1 overall picks in both the NFL and NBA drafts in the same year (Utah's Alex Smith and Andrew Bogut, respectively in 2005). With San Diego State's Stephen Strasburg claiming the No. 1 pick in the 2009 MLB Draft, the Mountain West is one of two conferences to have the No. 1 selection in each of the NFL. NBA and MLB drafts since the MW was founded in 1999. In 2011-12, the Mountain West was among the first conferences to implement a league-wide state-of-the-art basketball instant replay system.

The Mountain West is noted for its geographic diversity. Some of the most beautiful terrain and landscapes in the nation can be found within Mountain West boundaries, including the majestic Rocky Mountain range, which borders five MW institutions (Air Force, Boise State, Colorado State, New Mexico and Utah State). The high plains of Wyoming (elevation 7,220 feet – the highest Division I campus in the nation) contrast with the desert cities of Las Vegas and Reno, home to UNLV and Nevada, respectively, while Fresno State, San Diego State and San Jose State add a West coast influence with their locations in Central, Southern and Northern California. The inclusion of the Hawai'i football program extends the Mountain West footprint to the beautiful islands in the Pacific Ocean.

HISTORY

The Mountain West was conceived on May 26, 1998, when the presidents of eight institutions - Air Force, BYU, Colorado State, New Mexico, San Diego State, UNLV, Utah and Wyoming - decided to form a new NCAA Division I-A intercollegiate athletic conference. The split from a former 16-team conference re-established continuity and stability among the membership within the new league and signaled the continuation of its tradition-rich, long-standing athletic rivalries. Three of the MW's eight original members have been conference rivals since the 1960s (New Mexico, Wyoming and Colorado State), while San Diego State (1978) and Air Force (1980) were longtime members as well. UNLV and TCU entered the fold in 1996 and the Rebels continued as one of the original eight institutions that formed the MW in 1999. TCU re-joined the group with its first year of competition in the Mountain West in 2005-06. With conference realignment sweeping the nation in recent years, the MW has been proactive in addressing membership changes. Boise State University joined the Mountain West in 2011-12, followed by Fresno State and the University of Nevada on July 1, 2012. Also on July 1, 2012, the University of Hawai'i became a football-only member of the Conference. On July 1, 2013, the Mountain West further expanded when San Jose State University and Utah State University joined the Conference, bringing to 11 the number of full-time member institutions and 12 football-playing members.

When the Mountain West officially began operations on July 1, 1999, the new league had in place a seven-year contract with ESPN, giving the broadcaster exclusive national television rights to MW football and men's basketball, and three-year agreements to send the league's football champion to the Liberty Bowl and a second team to the Las Vegas Bowl. Commissioner Craig Thompson also arranged a third bowl tie-in each of the first three seasons (1999 Motor City, 2000 Silicon Valley, 2001 New Orleans) before securing a four-year deal with the Emerald Bowl in San Francisco in 2002. Entering the 2014 season, the MW has eight (8) different bowl games that in any given year will generate six (6) or seven (7) postseason opportunities for its member institutions. These include primary positions in some or all years with the Bell Helicopter Armed Forces Bowl, Famous Idaho Potato Bowl, Gildan New Mexico Bowl, R+L Carriers New Orleans Bowl, Royal Purple Las Vegas Bowl, San Diego County Credit Union Poinsettia Bowl and Hawai'i Bowl - and a secondary position with the Valley of the Sun Bowl.

An innovator in the postseason bowl structure, the MW engineered many "firsts," as league teams have participated in five inaugural bowl games (2000 Silicon Valley, 2001 New Orleans, 2002 San Francisco (Emerald), 2005 Poinsettia, 2006 New Mexico), as well as placing the first non-automatic-qualifying BCS team into a BCS bowl game with Utah's appearance in the 2005 Tostitos Fiesta Bowl.

NCAA TOURNAMENT APPEARANCES

20-WIN SEASONS

1981-82 1995-96 1996-97 1997-98 1998-99* 1999-2000 2000-01 2001-02 2002-03 2013-14 *33-3 program-best season 1996 Second Round 1998 Second Round 1999 Sweet 16 2001 Second Round 2002 First Round

WNIT APPEARANCES

2000 Semifinals 2003 Semifinals 2004 First Round 2014 First Round

CONFERENCE CHAMPIONSHIPS

1995-96 WAC Co-Champions 1997-98 WAC Mountain Division Co-Champions 1998-99 WAC Mountain Division Champions 2000-01 MW Tournament Champions 2001-02 MW Champions 2013-14 MW Champions



COLORADO STATE

hail a las



2014-15 SCHEDULE

DATE	DAY	OPPONENT	SITE	TIME (MT) T	V/STREAM
Oct. 30	Thursday	Metro State	Fort Collins, Colo.	7 p.m.	MWN
Nov. 14	Friday	Hawai`i	Fort Collins, Colo.	7 p.m.	MWN
Nov. 18	Tuesday	Colorado School of Mines	Fort Collins, Colo.	7 p.m.	MWN
Nov. 23	Sunday	Illinois State	Fort Collins, Colo.	12 p.m.	MWN
		Omni Hotels	s Classic - Boulder, Colo.	CHERTER A	
		(Colorado State,	Colorado, Missouri State, TCU)		
Nov. 28	Friday	TCU	Boulder, Colo.	5 p.m.	TBA
Nov. 29	Saturday	vs. Missouri State/Colorado	Boulder, Colo.	5/7:30 p.m.	TBA
Dec. 3	Wednesday	at Drake	Des Moines, Iowa	6 p.m.	TBA
Dec. 6	Saturday	vs. BYU	Salt Lake City, Utah	12 p.m.	TBA
Dec. 9	Tuesday	South Dakota Mines	Fort Collins, Colo.	7 p.m.	MWN
Dec. 11	Thursday	Denver	Fort Collins, Colo.	7 p.m.	MWN
Dec. 14	Sunday	Florida Atlantic	Fort Collins, Colo.	12 p.m.	MWN
Dec. 21	Sunday	Cal Poly	Fort Collins, Colo.	2 p.m.	MWN
Dec. 31	Wednesday	at Boise State*	Boise, Idaho	2 p.m.	MWN
Jan. 3	Saturday	New Mexico*	Fort Collins, Colo.	2 p.m.	MWN
Jan. 7	Wednesday	at Wyoming*	Laramie, Wyo.	7 p.m.	MWN
Jan. 10	Saturday	Air Force*	Fort Collins, Colo.	3 p.m.	MWN
Jan. 14	Wednesday	at Nevada*	Reno, Nev.	7:30 p.m.	MWN
Jan. 17	Saturday	San José State*	Fort Collins, Colo.	12 p.m.	MWN
Jan. 24	Saturday	at San Diego State*	San Diego, Calif.	3 p.m.	MWN
Jan. 28	Wednesday	Boise State*	Fort Collins, Colo.	7 p.m.	MWN
Jan. 31	Saturday	at Fresno State*	Fresno, Calif.	3 p.m.	MWN
Feb. 4	Wednesday	Wyoming*	Fort Collins, Colo.	6 p.m.	MWN
Feb. 7	Saturday	at UNLV*	Las Vegas, Nev.	5 p.m.	MWN
Feb. 11	Wednesday	at New Mexico*	Albuquerque, N.M.	7 p.m.	MWN
Feb. 14	Saturday	San Diego State*	Fort Collins, Colo.	2 p.m.	MWN
Feb. 18	Wednesday	Fresno State*	Fort Collins, Colo.	6 p.m.	MWN
Feb. 21	Saturday	at Air Force*	Colorado Springs, Colo.	2 p.m.	MWN
Feb. 25	Wednesday	at San José State*	San Jose, Calif.	8 p.m.	MWN
Mar. 3	Tuesday	Nevada*	Fort Collins, Colo.	7 p.m.	MWN
Mar. 6	Friday	Utah State*	Fort Collins, Colo.	7 p.m.	MWN
			ampionships - Las Vegas, Nev.		
		Colorado State, Fresno State, Nevada,			
March 9	Monday	First Round*	Las Vegas, Nev.	3/5:30/8 p.m.	MWN
March 10	Tuesday	Quarterfinal Round*	Las Vegas, Nev.	1/3:30/7/9:30 p.m.	MWN
March 11	Wednesday	Semifinal Round*	Las Vegas, Nev.	7/9:30 p.m.	MWN
March 13	Friday	Championship*	Las Vegas, Nev.	2 p.m.	TBA

All games and times are subject to change. * Indicates Mountain West Game; Home Games In **Bold**

Colorado State University